

COMPONENT 1 - MONTHLY PROJECTIONS O	F REVENUE	TO BE COLL	ECTED FOR	EACH SOUR	RCE					
	Jul-19	Aug-19	Sep-19	Oct-19	Nov-19	Dec-19	Jan-20	Feb-20	Mar-20	Apr-20
	Actual	Actual	Actual	Actual	Actual	Actual	Actual	Actual	Actual	Budget
	R'000	R'000	R'000	R'000	R'000	R'000	R'000	R'000	R'000	R'000
Property Rates	63 172	48 252	39 919	39 835	39 637	37 443	40 106	39 620	39 716	37 925
Electricty revenue from tariff billings	118 972	130 002	137 022	107 112	113 236	105 187	111 976	111 010	97 977	125 976
Water revenue from tariff billings	75 747	32 225	33 896	33 174	33 912	38 945	40 723	47 983	41 212	28 706
Sanitation revenue from tariff billings	8 274	8 255	7 674	8 324	7 855	8 193	7 765	8 998	8 347	8 614
Refuse revenue from tariff billings	7 755	7 529	7 302	7 288	7 639	7 449	755	7 630	7 129	9 915
Rent of Facilities and Equipment	1 612	1 641	1 831	1 349	1 090	1 126	1 289	1 541	1 563	577
Interest and Investments income	2 608	1 442	1 280	1 201	68	5 685	1 917	4 419	4 483	5 815
Interest earned - Outstanding Debtors	263	293	281	266	277	290	264	276	2 170	281
Fines	747	1155	903	973	764	701	402	1 495	232	284
Licenses and Permits	194	-	529	440	90	-		862	241	267
Income For Agency Services	342	264	910	817	242	2 657	108	876	558	100
Grants and Subsidies Operating	151 235	3 773	-	-	-	132 587	-	1 347	90 742	-
Other Revenue	-	7 307	35 013	37 953	7 530	45 038	17 911	-	17 077	4 780
Grants and Subsidies Capital	33 662	5 000		-	-	-	55 121	-	59 646	-
BALANCED TO THE CASH REVENUE BUDGET	464 583	247 138	266 560	238 732	212 340	385 301	278 337	226 057	371 093	223 240

COMPONENT Z - RE	EVISED MONTHLY PROJECTIONS OF EXPENDITUR	C (UPERAI	ING AND C	APITAL) A															1
		QUARTER	1 ENDED 30 SE 2019	PTEMBER	QUARTER 1	ENDED 31 DEC	EMBER 2019		Jan-19	<u> </u>		Feb-20			Mar-20			Apr-20	
			Actual			Actual			Actual			Actual			Actual			Projected	
		Opex	Capex	Rev	Opex	Capex	Rev	Opex	Capex	Rev	Opex	Capex	Rev	Opex	Capex	Rev	Opex	Capex	
		R'000	R'000	R'000	R'000	R'000	R'000	R'000	R'000	R'000	R'000	R'000	R'000	R'000	R'000	R'000	R'000	R'000	1
DEPUTY MUNICIPAL MAN	AGER - CITY DEVELOPMENT																		
FX005001014	Valuation Service	577	-	-	1 994	-	-	137	-	-	199		-	1 236	-		1 037		
FX007001001	Housing	4 628	-	405	5 101	-	334	1 575	-	135	2 580		132	2 657	-	132	2 479		
FX009002006	Tourism	770	-	-	1 307	-	-	410	-	-	331		-	250	-	-	372		
FX010001002	Corporate Wide Strategic Planning (IDPs LEDs)	4 395	-	-	5 293	-	-	5 036	-	-	1 655		-	1 350	-	-	1 852		
FX010001004	Development Facilitation	1 669	-	495	2 044	-	401	438	-	122	479		142	482	-	11 441	347		
FX010001005	Economic Development/Planning	5 105	136	-	4 987	878	-	1 643	-	-	1 709	611	-	1 837	-	-	2 080	9 356	
FX010001006	Town Planning, Building Regulations and Enforcement, and City Engineer	3 749	-	252	3 881	-	289	1 270	-	57	1 295		137	1 226	-	83	1 383		
																		<u> </u>	\vdash
	AGER - COMMUNITY SERVICES																	 	<u> </u>
Community Services, Heal	Ith and Public Safety																	<u> </u>	
FX001002008	Disaster Management	365	-	-	362	-	-	115	-	-	362		-	153	-	-	216	500	_
FX003001003	Pollution Control	2 312	-	-	2 589	-	-	1 181	-	-	1 092		-	926	-	-	1 052		
FX005001006003	Occupational Clinic	164	411	-	272	402	-	74	-	-	144	383	-	230	227	-	212	57	<u> </u>
FX011001005	Fire Fighting and Protection	18 613	-	148	8 950	-	20	1 360	-	-	1 400		-	1 405	-	-	6 621		_
FX012001005	Taxi Ranks	666	2 066	-	13 956	(2 066)	140	7 071	1 903	42	6 892	6 285	41	7 136	-	49	455		<u> </u>
FX014001003	Solid Waste Removal	23 582	-	53 833	24 216	1 822	23 562	11 020	-	31 812	13 332		7 850	7 491	-	26 144	10 591	700	_
FX014001004	Street Cleansing	9 761 930	-	-	11 738 901	-	-	3 705 301	-	-	3 178 191		-	3 180 188	-	-	3 522 213	<u> </u>	┣
FX015001001	Public Toilets	930	-	-	901	-	-	301	-	-	191		-	100	-	-	213	<u> </u>	-
Protection services																			
FX005001012	Security Services	3 114	-	-	991	-	-	-	-	-	-		-	-	-	-	1 110		
FX011001007	Police Forces, Traffic and Street Parking Control	14 096	-	2 149	14 193	-	1 888	4 509	-	(0)	5 751	11	1 296	4 811	-	(1)	5 073		
FX012002001	Road and Traffic Regulation	3 504	-	2 251	3 718	9	1 660	1 227	-	108	1 312		1 739	1 207	-	800	1 310	<u> </u>	
Recreation and Environme	ental services																		
FX001001003	Cemeteries, Funeral Parlours and Crematoriums	2 908	-	129	3 671	-	160	1 117	-	52		2 335	41		-	37	1 181	400	
FX001001005002	Halls	6 739	486	178	7 746	111	145	2 117	516	58	3 353	2 173	35	3 198	786	34	2 735	1 600	<u> </u>
FX001001006001	Libraries and Archives	5 877	-	112	6 402	-	54	1 786	115	8 708	2 249	171	18	2 431	-	35	2 560	<u> </u>	_
FX001001006002	Cyber Cadets	247	-	-	348	-	-	214	-	1 688	231		-	140	-	-	85		<u> </u>
FX001001008	Museums and Art Galleries	1 035	-	-	822	-	0	277	-	0	323		0	364	-	0	305		<u> </u>
FX001002007	Cultural Matters	3 702	-	-	1 349	-	-	(435)	-	-	571		-	65	-	-	70		<u> </u>
FX013001001	Beaches and Jetties	4 063	-	-	5 123	-	-	2 043	-	-	2 003		-	2 273	-	-	2 375		_
FX013001002	Community Parks (including Nurseries)	15 405	-	849	19 238	-	286	6 117	-	92	6 544	190	130	6 567	-	114	7 029	 	<u> </u>
FX013002003001	Recreational Facilities - Caravan Park	2 118	-	243	- 2 178	-	242	- 719	-	81	- 720		81	- 693	-	81	780	<u> </u>	├
FX013002003002 FX013002003003	Recreational Facilities - Parks Administration Recreational Facilities - Swimming Pools	5 656	-	-	7 430	-	- 158	2 246	95	-	2 430		216	2 693	-	- 157	2 437	2 350	-
	-						100						213						
FX013002004001 FX013002004002	Sport Development and Sportfields Sports Grounds and Stadiums - Stadium	9 554	-	-	6 883 1 102	1 221	-	1 898 366	- 132	-	4 655 1 195	1 254 962	-	2 088	-	-	2 409		
1 7013002004002	opono otounus anu oldulunis - olduluni	1 090	-	-	1 102	-		300	132		1 192	902	-	1 190	-	-	1 233	1/50	╞
	AGER - CORPORATE SERVICES																	 	
Administration	1																		
FX001001005003	Municipal Buildings	(1 643)	3 691	546	(44)	279	494	(778)	2 316	186	1 572	3 421	186	1 457	898	184	672	4 330	<u> </u>
	Mayor and Council	(7 814)		45															1



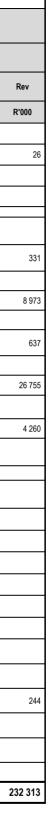
3									1	1	1		1						
COMPONENT 2 - R	REVISED MONTHLY PROJECTIONS OF EXPENDITUR				ND REVEN	JE FOR EA	CH VOTE												
		QUARTER	1 ENDED 30 SE 2019	EPTEMBER	QUARTER 1	ENDED 31 DEC	EMBER 2019		Jan-19			Feb-20			Mar-20			Apr-20	
			Actual			Actual			Actual			Actual			Actual			Projected	
		Opex	Capex	Rev	Opex	Capex	Rev	Opex	Capex	Rev	Opex	Capex	Rev	Opex	Capex	Rev	Opex	Capex	R
		R'000	R'000	R'000	R'000	R'000	R'000	R'000	R'000	R'000	R'000	R'000	R'000	R'000	R'000	R'000	R'000	R'000	R'
FX005001001	Administrative and Corporate Support	(516)	-	-	140	-	0	(169)			549			404	-	-	883		
FX005001008	Legal Services	1 068	-	-	911	-	101	359	-	-	390		-	370	-	-	588	3	
FX005001010	Property Services	547	-	313	380	-	210	152	-	97	149		99	131	-	97	156		
FX009001002	Air Transport	46	-	-	206	-	0	24	-	-	85		383	85	-	-	85		
FX009001004	Licensing and Regulation	393	-	-	243	-	0	131	-	1	123		-	121	-	-	126	<u> </u>	<u> </u>
Information Technology																			
FX005001007	Information Technology	(2 646)	3 138	-	5 626		-	676	347		1 020	750	-	3 761	8 799		2 113	1 430	
Human Resources					-	-	-												
FX005001006001	Human Resources	(37)	-	-	403	-	-	132	-	-	20		-	278	-		241		<u> </u>
FX005001006002	Management Services	606	-	-	708	-	-	209	-	-	215		-	185	-		225		
FX005001006004	Training and Industrial Relations	(411)	-	-	75	-	-	(33)	-	-	422		-	239	-		815		
DEPUTY MUNICIPAL MAI	NAGER - FINANCIAL SERVICES																		
FX005001004001	Financial Management Grant Interns	203	-	-	1 230	-	41 612	517	-	-	417		-	419	-	-	360		
FX005001004002	Revenue and Expenditure	(10 321)	-	158 397	(10 366)	-	-	3 808	-	-	4 561	1	-	284	-	-	4 244		4
FX005001004003	Finance	1 493	-	-	1 598	-	86 159	664	-	41 617	536		44 634	496	-	46 582	1 198		
FX005001013	Supply Chain Management	(170)	-	86	268	-	260	(65)	-	328	(18)		88	(67)	-	95	122		
FX005002001	Asset Management	408	-	-	451	-	-	136	-	-	137		-	145	-	-	147		
DEPUTY MUNICIPAL MAI	NAGER - ENERGY SOURCES SERVICES																		
Electrical Supply Service	3																		
FX002001001001	Marketing and Customer relations	4 274	-	-	5 013	-	-	1 644	-	-	1 948		-	1 696	-	-	3 281	52	
FX002001001002	Administration	340 337	-	-	266 953	-	-	5 486	-	-	82 218		-	76 131	-	-	85 091		
FX002001001004	Electricity Distribution	32 379	5 224	459 339	41 810	9 654	313 916	12 647	6 742	113 661	12 510	5 658	121 240	11 171	3 953	119 224	16 175	7 077	13
FX002001001005	Electricity Planning	2 651	-	-	2 730	-	-	921	-	-	870		-	970	-	-	1 110		
FX002001002001	Street Lighting	6 677	1 120	-	8 699	2 464	-	2 779	528	-	2 423	3 887	-	2 844	2 736	-	4 877	1 955	
FX002001002002	Process Control Systems	5 073	-	-	6 500	-	-	2 645	-	-	8 013		-	1 586	-	-	2 966	487	<u> </u>
FX005001005	Fleet Management	(5 548)	-	8	(1 757)	398	2	(1 225)	-	1	(712)	2 260	1	(350)	-	1	639	15 346	
DEPUTY MUNICIPAL MAI	NAGER - INFRASTRUCTURE SERVICES																		
Engineering Support Serv	vices																		
FX001001005001	Buildings Maintenance	4 075	-	-	4 953	-	-	1 404	-	-	2 129		-	1 525	-	-	1 859		
FX010001007001	Project Management Unit - Administration	1 789	-	-	1 772	-	-	592	-	-	567		-	591	-	-	778		
FX010001007002	Project Management Unit - Asset Management	2 551	-	12	2 795	-	12	835	-	7	902		1	948	-	13	1 749		_
FX010001007003	Project Management Unit - Expanded Public Works Programme	635	-	-	1 370	-	-	550	-	-	447		-	550	-	-	426		
FX010001007004	Project Management Unit - Infrastructure Skills Development Grant	-	-	-	-	-	-	-	-	-	-		-	-	-	-			
FX010001007005	Project Management Unit - PMU	(144)	-	-	(62)	-	-	(15)	-	-	(193)		-	129	-	-	52		<u> </u>
Transport,Roads and Sto	rmwater																		
FX003001002	Coastal Protection	-	-	-	-	-	-	-	-	-			-	-	-		-	500	
x88928-1.xlsx		1	1	1	1		1	1	1	COMP	I ONENT 2		1	1	1	1	1		<u> </u>

x88928-1.xlsx



-	

COMPONENT 2 - F	REVISED MONTHLY PROJECTIONS OF EXPENDITUR	•										, '	1 '			I	, J	· · · ·	1
		QUARTER	1 ENDED 30 SE 2019	PTEMBER	QUARTER 1	ENDED 31 DEC	EMBER 2019		Jan-19			Feb-20			Mar-20			Apr-20	
			Actual			Actual			Actual			Actual			Actual			Projected	
		Opex	Capex	Rev	Opex	Capex	Rev	Opex	Capex	Rev	Opex	Capex	Rev	Opex	Capex	Rev	Opex	Capex	F
		R'000	R'000	R'000	R'000	R'000	R'000	R'000	R'000	R'000	R'000	R'000	R'000	R'000	R'000	R'000	R'000	R'000	R
FX012001004001	Roads - Railway Sidings	45	-	755	44	-	-	15	-	-	475		_	112	2 902		300		Γ
FX012001004002	Roads - Urban Roads	34 878	11 353	71	41 287	4 654	-	12 206	13 465	-	16 087	24 110	_	15 038	3 917		15 803	17 056	
FX012001004003	Roads - Rural Roads	11 718	4 283	-	13 431	1 675	-	4 308	-	-	8 492	6 515	_	4 952	-		9 093	3 500	
FX015001003	Storm Water Management	7 091	-	-	7 748	-	-	2 499	-	-	3 131		-	3 158	-		3 920		
Water and Sanitation																		1	
FX015001002001	Sewerage - Industrial Effluent Pipeline	115	-	-	322	-	-	68	-	-	52		_	52	-	-	55		
FX015001002002	Sewerage - Pumpstations	9 717	-	-	11 648	-	-	3 424	-	-	7 300		-	3 345	-	-	4 264	500	
FX015001002003	Sewerage - Sewerage Network	24 407	18 908	90 524	25 115	2 025	25 686	7 984	3 567	59 934	18 021	16 114	8 655	16 482	2 435	47 999	16 611	11 382	
FX015001004	Treatment	20 980	-	-	29 404	-	-	(13 277)	-	-	402		-	2 311	-	-	5 104		
FX016001001003	Water Treatment - Scientific Services	4 114		3 188	3 724		(1 051)	254	-	5 172	1 064		5 159	464	-	2 532	2 287	500	
FX016001002001	Water Distribution - Rural Water	66 995	6 205	-	60 207	1 882	-	(1 327)	676	-	18 771	8 420	_	16 756	943	-	3 872	947	
FX016001002002	Water Distribution - Urban Water	41 000	-	117 177	18 221	4 824	31 018	1 545	5 890	-	3 588	20 163	1 894	1 671	(7 984)	948	22 565	16 850	
FX016001002003	Water Distribution - Water Demand Management	6 443	3 691	-	13 804	309	-	5 438	3 179	-	7 978	432	-	3 879	3 859		2 060	250	
FX016001002004	Water Treatment - Clarified Water	(11 373)	-	83 814	26 058	-	43 413	16 510	(0)	82 343	16 613		50 327	17 407	8 657	73 617	2 275		
FX016001002005	Water Treatment - Purification works	26 213	-	-	30 882	-	-	976	-	-	1 840		-	1 835	-	-	15 572		
																		ſ	┣
OFFICE OF THE MUNICI												ļļ	ļ					'	
FX004001002001	DMM - Corporate Services	761	-	-	501	-	-	108	-	-	726		-	97	-	-	444	-	<u> </u>
FX004001002002	DMM - ITS	1 002	-	-	1 136	-	-	330	-	-	331		-	332			451	-	<u> </u>
FX004001002003	DMM - City Development	849	-	-	753	-	-	232	-	-	267	ļ	-	236	-	-	351	-	
FX004001002004	DMM - Community Services	674	-	-	796	-	-	217	-	-	220	ļ	-	218	-	-	314	- 1	
FX004001002005	Municipal Manager	(566)	-	-	(471)	-	-	(183)	-	-	(189)		-	(291)	-	-	324	_ (
FX004001002006	Municipal Demarcation Transition Grant	-		-			-	-	-	-	-		-	-	-	-		_	L
FX004001002007	Performance Management	878	-	-	792	-	-	260	-	-	267		-	274	-	-	308	_	L
FX004001002008	DMM - Chief Operations Officer	1 083	-	-	1 110	-	471	367	-	226	465		221	381	-	235	554	_	
FX005001009	Marketing, Customer Relations, Publicity and Media Co-ordination	1 030	-	674	342	-	228	-	-	-	-		-	-	-	-	1 418	-	<u> </u>
FX005001011	Risk Management	429	-	-	375	-	-	163	-	-	170	ļ	-	171	-	-	217		
FX008001001	Governance Function	(908)	-	-	(700)	-	-	(281)	-	-	61		-	(251)	-	-	299		
FX010001001	Billboards	553	-	-	493	-	-	150	-	-	140	Ţ	-	201	-	-	166		
TOTAL		780 485	60 712	975 993	795 048	30 541	571 916	135 840	39 470	346 542	298 085	106 107	244 761	252 686	32 128	330 647	305 787	101 728	23



							OFFICE OF THE	MUNICIPAL MANAGER							
						SDBIP COMPONENT 3 - QUARTERLY PROJECTIO	ONS OF SERVICE	DELIVERY TARGETS AND PER	RFORMANCE INDICATORS FOR EACH VOTE		0	JARTER ENDING		QUARTER EN	DING
	IDP	PERFORMANCE INDICATOR	UNIT OF MEASUREMENT	ANNUAL TARGET		30 SEPT	CORRECTIVE		31 DEC	CORRECTIVE		31 MARCH		30 JUNE	
1	1	Good Governance and Public Participation			TARGET	ACTUAL	MEASURE	TARGET	ACTUAL	MEASURE	TARGET	ACTUAL	CORRECTIVE MEASURE	TARGET	ACTUAL
1.	1.1.4.	Adoption and submission of a credible reviewed Integrated Development Plan (IDP) in terms of the Municipal Systems Act Ref. (COO 1.1)	I. Council resolution for adoption of Process Plan 2. Council resolution for adoption of IDP review 3. Minutes/instruction list and attendance register of all Steering committee meeting: 4. Public Notice 5. Attendance register for all IDP roadshows 6. Credible IDP assessment outcome by KZN CoGTA	Review, adoption and submission of a credible Integrated Development Plan (2020/2021) by 30 Jun 2020	Process Plan in terms of the Municipal Systems Act.	IDP Proces Plan (DMS 1358638) first draft adopted by Council on 28 August 2019 CR 13485 [RP1167536] IDP Process Plan advertised for public comments (DMS1365353)		Conduct IDP review consultation sessions with Stakeholders (Roadshows) in terms of Chapter 4; and Chapter 5 of the Municipal Systems Act.	A total of seven public participation sessions were , the attendance registers are found on the following DMS numbers: Ward Committees - DMS 1371938 Richards Bay Cluster - DMS 1374426 Empangeni Cluster - DMS 1374426 Empangeni Cluster - DMS 137459 Stakeholders - DMS 1371549 Amakhosi - DMS 1367823 Programme DMS 1369823 & Presentation DMS 1369824 IDP Roadshows schedule/Public Notice: DMS 1365353 Community Issues Captured DMS 1371876	NA		Draft IDP Review 2020/2021 submitted and adopted by Council on 27 March 2020, RPT 168778, CR 13878 An electronic copy of the Draft IDP Review 2020/2021 submitted to COGTA via dropbox or 4 April 2020. Confirmation of receipt by COGT, DMS 1402894	N/A	Submit Final IDP review (2020/2021) for approval by Council Credible IDP assessment by KZN CoGTA	
1.1	1.1.2	Manage the adopted Performance Management System (PMS) in terms of Chapter 6 of the Municipal Systems Act Ref. (COO 2.1)	Adoption of Organisational performance scorecard Signed Performance agreements A. Proof of Junission to MEC 4. Proof of Plans published on Councils Website 5. Proof of Annual Performance Report submission to AG 6. Quarterly Organisational performance report to Council Council Performance Audit Committee in terms of statutory requirements	Quarterly PMS activities performed as reflecting in the OPMS Framework up to 30 Jun 2020	adopted PMS framework/policy – ensure 100% compliance with Performance Regulations	Target achieved 1) Adoption of 2019/2020 Top Layer SDBIP per RPT167436 (a) served at Exco and Council on 28 Aug 2019 and PAC on 29 Aug 2019. Scorecard on DMS 1064996 (2019/2020 tab) (b) Top Layer SDBIP 2019/2020 tab) (c) Top Layer SDBIP 2019/2020 updated in the 2019/2020 IDP Document on DMS 1365389 (c) and published on Council's website on 5 September per confirmation on DMS 1365616. (d) 2) a) Signed Performance Agreements approved per CR13403, item RPT 166980 (e) on 31 July 2019. Index reference on DMS1338045. (b) b) Amendment of Component 3 of the SDBIP to align with Departmental Performance Scorecards approved per CR13404 , item RPT 166981 on 31 July 2019. 3) Memo to MEC/CoGTA delivered on 13 August 2019 and achnowledgement on DMS13651101. 4) Published on Council's website on 12 August 2019, refer to e-mail confirmation on DMS1365050. 5) Submission of APR (DMS1356836) (e) to AG on 30 Aug 2019 as per cover memo on DMS1366411. (b) 60 Quarter four of 2018/2019 reported as part of APR in (DMS1356836) per RPT167436 served at Exco and Council on 28 Aug 2019 and PAC on 30 Aug 2019. Scorecard on DMS1064996 (2018/2019 1ab). 6) Quarter four of 2018/2019 SDBIP (Component 3 and summary of Component 5) were reported to Performance Audit Committee on 30 Aug 2019 per RPT167441. Component 3 annexure on DMS1336502 (a) aug 2019 per RPT167441 (c) Component 3 annexure on DMS1336503 (a) aug 2019 per RPT167441. Component 3 annexure on DMS1336503 (a) aug 2019 per RPT167441. Component 3 annexure on DMS1336503 (a) aug 2019 per RPT167441. Component 3 annexure on DMS1365837. (b) 7) Performance Audit Committee meeting held on 29 August 2019. Agenda Volume 1 on DMS13300 (a), Volume 2 on DMS136504 (b) and the Minutes on RPT167621 (c). Attendance register on DMS1363862 (c)	r	Effective implementation of the adopted PMS framework/policy – ensure 100% compliance Performance Regulations	Target achieved 6a) Quarter one report on 2019/2020 Top Layer SDBIP per e RPT168171 (a) served at Exco and Council on 04 December 2019 and Performance Audit Committee on 9 December 2019. Scorecard on DMS 1064996 (2019/2020 tab) (b) 6b) Quarter one of 2018/2019 SDBIP (Component 3 and summary of Component 5) were reported to Exco and Council on 04 December 2019 and Performance Audit Committee on 9 December 2019. Component 3 annexure on DMS1336330 (c) and summary of component 5 annexure on DMS13363327. (a) 7) Performance Audit Committee on 24 August 2019. Agenda on DMS 1381378 (e), and the Minutes on RPT168263 (f). Attendance register on DMS1382500(g)	NA	Effective implementation of the adopted PMS framework/policy – ensure 100% compliance Performance Regulations	Target achieved 6a) Quarter two report on 2019/2020 Top Layer SDBIP per RPT 168509 CR 13803 (a) served a Exco and Council on 26 February 2020 and Performance Audit Committee on 19 March 2020. Scorecard on DMS 1064996 (2019/2020 tab) (b) 6b) Quarter two of 2019/2020 SDBIP (Component 3 and summary of Component 5) were reported to Exco and Counci on 22 January 2020 RPT 168341, CR 13720 and Performance Audit Committee on 19 March 2020, Component 3 annexure on DMS1372336 (c) and summary of component 5 annexure on DMS1388931. (d) 7) Performance Audit Committee meeting held on 19 March 2020. Agenda on DMS 1399653 (e), and the Minutes on RPT 168815 (f). Attendance register on DMS1400550 (g)	N/A	Effective implementation of the adopted PMS framework/policy – ensure 100% compliance Performance Regulations	
1.3	1 1.1.3	7 Coordinate resolutions of Auditor General (AG) findings for 2019/2020 financial year to assist management in obtaining an unqualified audit report <i>Ref. (COO 6.2)</i>	plan	90% resolution of Auditor General (AG) findings contained on the AG action plan due within the area of responsibility of the MM by 30 Jun 2020		AG Audit requests on Performance Information: AG Request for info 25 on DMS1364939 responded to within 1 day request 3 Sept, resonse 4 Sept 2019, POE on DMS 1365616 AG Request for info 28 on DMS 1365637 responsed within 1 day, request 4 Sept, response 5 Sept 2019, POE on DMS 1365812 Additional PMS compliance info on DMS 1365006 (e) submitted on 3 Sept 2019		Develop and communicate the AG Action plan to all Departments	Not Achieved. AG Management letter not finalised yet.	Await AG management letter	(AG) findings contained on the	The action plan is available on DMS1399132 and DMS 1402936. Its both finance and Interna audit version. AG Management letter was approved by Council in February 2020 and sito internal audit currently do not have a tender to provide internal audit services, an RFQ was advertised in order to test and confirm what is complted, in progress and not implemented.	3	90% resolution of Auditor General (AG) findings contained on the AG action plan(excluding activities requiring additional budget and accepted Risk)	
1.3	2 1.1.2	7 Manage and monitor execution of internal audits performed against the approved Internal Audit plan <i>Ref. (COO 6.3)</i>	Report on the status of % implementation	80% execution of Internal Audit plan by 30 Jun 2020	20 % of internal audits performed against the approved Internal Audit plan	Internal Audit Plan - DMS 1367316 Minutes Audit Comm RPT 166888 Minutes Audit Comm RPT 167255 REPORTS PERFORMANCE - DMS 1367330 FOLLOW-UP - DMS 1367316 Umaga - DMS 1371153 PLANNED AUDITS TOTAL 48 EXECUTED AUDITS AT THIS POINT 3 % EXECUTED AUDITS 6,25 %	Audits scheduled for the first quarter are in progress and will be completed during the second quarter of the financial year.	50 % of internal audits performed against the approved Internal Audit plan		Addits scheduled for the first quarter are in progress and will be completed during the second quarter of the financial year.	70 % of internal audits performed against the approved Internal Audit plan	Internal audit plan- DMS 1402935 Review of Infrastructure breakdown - DMS: 1399465 Review of Public safety and Security Controls - DMS: 1399499 IT follow ups - DMS: 1399504 Compilation of IT Audit Universe : DMS: 1394099 02 PMS Review : DMS 1399597 Review of Services Provided by Consultants - DMS: 1402957 Combined assurance presentation and attendance regisiter DMS: 1402954 Training / workshop: DMS 1397247, 1396894 Marketing and Bulletin : DMS: 1402955	due to lockdown 18 projects will be executed in May and June 2020		
1.	1.1.6.	Compliance with Enterprise Risk Management (ERM) in accordance with the ERM Policy, Strategy and the Public Sector Risk Management Forum (PSRMF). Ref. (COO 3.1)		Full compliance with the provisions of the ERM Policy, Strategy and PSRMF up to 30 Jun 2020 In terms of PSRMF Chapter 5 Section 15(b)	Quarterly updated and approved municipal strategic risk registers by the ERMC in line with the ERM Policy	 *ERMC Meeting held on 26 Sept 2019 - Minutes (RPT 165509) * Quarterly updated and approved municipal strategic risk registers on DMS 1371058 		Quarterly updated and approved municipal strategic risk registers by th ERMC in line with the ERM Policy	ERMC meeting not held this quarter.	ERMC to be held in January 2020	Quarterly updated and approved municipal strategic risk registers by the ERMC in line with the ERM Policy	* ERMC meeting held on 10 February 2020, Agenda RPT 168641, Minutes RPT 168650 * ERMC meeting held on 23 March 2020, Agenda RPT 168845, Minutes RPT 168846	N/A	Quarterly updated and approved municipal strategic risk registers by the ERMC in line with the ERM Policy	

	IDP	PERFORMANCE INDICATOR	UNIT OF MEASUREMENT	ANNUAL TARGET		QUARTER ENDING 30 SEPT			QUARTER ENDING 31 DEC		(QUARTER ENDING 31 MARCH		QUARTER END 30 JUNE	
					TARGET	ACTUAL	CORRECTIVE	TARGET	ACTUAL	CORRECTIVE	TARGET	ACTUAL	CORRECTIVE MEASURE	TARGET	ACTUAL
1.5			Plan for 2019/2020	80% Implementation of communication and marketing projects and activities by 30 Jun 2020	Annual Communication and Marketing Plan aproved by the MM 80% Implementation of Communication and Marketing Plan quarter 1 deliverables	Communication and Marketing Plan approved by the Municipal Manager - DMS 1371062 75% Implementation of the Communication and Marketing Plan for 2019/2020 found on DMS 1368247		80% Implementation of Communication and Marketing Plan quarter 2 deliverables	80% Implementation of the Communication and Marketing Activity Plan for 2019/2020 found on DMS 1368247	N/A	80% Implementation of Communication and Marketing Plan quarter 3 deliverables	80% Implementation of the Communication and Marketing Activity Plan for 2019/2020 found on DMS 1368247	N/A	80% Implementation of Communication and Marketing Plan quarter 4 deliverables	
2		Basic Service Delivery													
2.1		Eradication of backlog on the provision of Domestic Water Supply services to the community: Ref. (DMM IS 1.4.1)	Quarterly report on OPMS scorecard with item to PAC and Council	1000 additional households served with domestic water connections by 30 Jun 2020	200 water meters	Target not met. 58 Water Meters installed. Refer to RPT 167831 and DMS 1337901 for details. IR Forms are as follows: July (22) DMS 1360928 August (4) DMS 1366601 September (32) DMS 1370614		300 water meters	Target not met. 67 Water Meters installed. Refer to RPT 168425 and DMS 1337901 for details. IR Forms are as follows: Oct (45) DMS 1377708 November (19) DMS 1385228 December (3) DMS 1388168	Currently there are no new development taking place in the City, hence we rely on customers physically coming to apply for new connections.	200 water meters	53 Water Meters installed. Refer to RPT 168884 and DMS 1337901 for details. IR Forms are as follows: Jan (21) DMS 1402819 Feb (16) DMS 1402825 Mar (16) DMS 1402826	Currently there are no new development taking place in the City, hence we rely on customers physically coming to apply for new connections.	300 water meters	
-		Eradication of -backlog on the provision of Domestic- Sanitation services to the community Ref. (DMM IS 1.4.2) Number of new sewer connections meeting minimum standard (Construction of VIP's) Ref. T2.10 (DMM IS 1.3.2)	item to PAC and Council	2500 additional-households served with sanitation- services by 30 Jun 2020 200 VIP's constructed by 30 Jun 2020	650 VIP's constructed	0% Achieved. No Contractors on site.	Appointment of Contractors to assist or the construction of VIP toilets is in Progress.	300 VIP's constructed	0% Achieved. No Contractors on site.	Tender to appoint the Service Provider to assist on construction of VIP Toilets is in Progress.	600 VIP's constructed 0 VIP's constructed	Zero target for this Quarter.	NA	1060 VIP's constructed 200 VIP's constructed	
-		Eradication of backlog on the provision of Domestic Solid Waste removal services to the community Ref. (DMM COMS 5.1.4)	Quarterly report on OPMS scorecard with item to PAC and Council	2000 additional households served with domestic solid waste services by 30 Jun 2020	200 additional households	Target partialy met as 198 additional households were serviced. Skips were distributed in rural communities DMS1370589 Calculation of households DMS1370431.		800 additional households	Target met 1452 additional households were serviced. Skips were distributed in rural communities DMS1386799 Calculation of households DMS1386810	N/A	800 additional households	Target met as 382 additional households were serviced. EPWP were deployed to educate rura communities on proper waste management practices and cleaning the areas. Calculation of households DMS 1402459		200 additional households	
			Quarterly report on OPMS scorecard with item to PAC and Council	80 additional households provided with electrical- supply services by 30 Jun 2020 102 additional households provided with electrical supply services by 30 Jun 2020	20 new connections	Target not met 15 new households were connected DMS 1371964		20 new connections	Target met and exceeded 87 household connected IR forms on DMS 1387397	NA	20 new connections 0 new connections	Target met 12 new connections DMS 1403135	NA	20 new connections 0 new connections	
2.2	5.2.1.2	Infrastructure maintained to a minimum standard. Asset health index not less than 50% per sector Ref. (DMM IS 3.1) Social and Economic Development	a) Report by Sector Infrastructure Calculation	50% Health index	35% Health index	The Overall Health Grade of the Infrastructure Asset portfolio is 53%. The detail per service is contained in DMS 1371210		35% Health index	Project 95% completed. Final invoice held back and will be paid on Project delivery end of January 2020. Awaiting Final Asset Managemen Plans and system integration completion. Draft Asset Management Plans are contained in DMS 1382380 for Water & Sanitation, DMS 1382387 for Electricity Sarvices, DMS 1382389 for Buildings and Facilities, DMS 1382390 Roads and Stormwater.	N/A	40% Health index	Project 95% completed. Final invoice held back and will be paid on Project delivery end of January 2020. Availing Final Asset Managemen Plans and system inlegration completion. Draft Asset Management Plans are contained in DMS 1382386 for Water & Sanitation, DMS 1382387 for Electricity Services, DMS 1382389 for Duildings and Facilities, DMS 1382390 Roads and Stormwater.	N/a	Report Q 3 on assets management projects in terms of Component 5 of the SDBIP	
3.1	6.1.1.1	Implementation of 2020 SDF and annual SDF review 2020 together with IDP for 2020/2020	Signed register for consultation Finalised SDF document Council resolution for adoption of SDF	Implementation of 2020 SDF Review and perform annual SDF review together with IDP for 2020/202 ⁻ by 30 Jun 2020		Target met. Gap analysis as per DMS 1369281.		Report on progress with implementation plan	Target met as per progress report on DMS 1388199.	N/A	Report on consultation process Report on progress with implementation plan	The Third Review (draft) of the uMhlathuze SDF for 2017/2018 to 2021/2022 was noted by Council on 26 March 2020 as per RPT 168778. The draft report is as per DMS 1399629.	N/A	Review 2020/2021 SDF together with the IDP	
3.2		and International ATL platforms	a) Reports b) Copy of advert c) Proof of payment d) Concept document e) Procurement plan	Marketing of uMhlathuze as destination on Nationa and International ATL platforms through: • 3 Advertorials • 2 Trade Exhibitions • Hosting of 1 Tourism Events	Conceptualisation and logistic arrangement for the event	Draft Concept Plan has been developed. Available on DMS 1368573 Letters for sponsorship sent out (DMS 1368576, 1368577, 1368579, 1368583, 1368594, 1368590) Memo to motivate for extra funding submitted to DMM for consideration. Available on DMS 1369660		Hosting of 1 tourism event. 1 advertorial on tourism magazine	Target met. PO was awarded for the Tourism Advert. PO 4510001078 is available on DMS 1385176. Advertorial published on the website: http://www.africansdarishin co za/luxury/magnificent- umhlathuze-consider-the-city-of-umhlathuze-as-your- playground-for-your-event/ Sizzle City Media Tour (13-31 December 2019) SLA is available on DMS 1373927. Report available on DMS 1385186 Beach Festival was held on the 16th December 2019. Line Up is available on DMS 1385301. Photographic evidence is available on DMS 1385006	N/A	1 Exhibition at Tourism Trade Show	Target met. PO was awarded for the Tourism Advert. PO 4510001078 is available on DMS 1385175. Advertorial published on the website http://www.africansefaristin.co.au/huury/magnifi cent-umhlathuze-consider-the-city-of-umhlathuz as your-playground-for-your-event/ Siz2le City Media Tour (13: 31 December 2019) SLA is available on DMS 1373927. Report available on DMS 1385166 Beach Festival was held on the 16th December 2019. Line Up is available on DMS 1385301. Photographic evidence is available on DMS 1385006		1 Exhibitions at Tourism Trade shows 1 advertorial on tourism magazine	
3.3		Provide Agricultural Development support through entrepreneurial development, marketing services, and value adding avenues Ref. (DMM CD 4.2)	a) Agricultural Development Plan b) Training Attendance reports	Support existing Co-operatives through training and marketing Support 10 new Co-operatives trained by 30 Jun 2020	Training of Co-operatives	Co-operatives were trained on 10- 12 July 2019 and on 15- 17 July 2019 in Co-operative Governance. The total number of beneficiaries is 41 and attendance registers are available on DMS 1368930 and DMS 1368931. Photographic evidence available on DMS 1369437		Marketing of Co-operatives	Target met. The Bay Farmers Market was held on the 1 st December 2019. The SLA is available on DMS 1385133, attendance register is available on DMS 1384393 and photographic evidence is available on DMS 1384391	N/A	Registration of 10 Agricultural Co operatives	o- Target met. The Bay Farmers Market was held on the 1 st December 2019. The SLA is available on DMS 1385133, attendance register is available on DMS 1384333 and photographic evidence is available on DMS 13843391		Training of 10 new Co-operatives	

						QUARTER ENDING			QUARTER ENDING		0	UARTER ENDING		QUARTER ENDI	
	IDP	PERFORMANCE INDICATOR	UNIT OF MEASUREMENT	ANNUAL TARGET		30 SEPT	000005078/5		31 DEC	00005070/5		31 MARCH		30 JUNE	
	0.4.5.0		Destation		TARGET	ACTUAL	CORRECTIVE MEASURE	TARGET	ACTUAL	CORRECTIVE MEASURE	TARGET	ACTUAL	CORRECTIVE MEASURE	TARGET	ACTUAL
3.4	3.1.5.3	Number of jobs created through EPWP and other related programmes (infrastructure; Environment and Culture; Social and Non State Sectors) <i>Ref. (DMM CD 4.6)</i>	Proof of registration	Creation of 705 job opportunities by 30 Jun 2020 (cumulative quarterly target)	100 job opportunities created	A total number of 96 job opportunities created by Department of Human Settlement: DNS 1386992.DNS 1367147.DNS 1367450.DNS 1367086.DNS 1367088.DNS 136308 and DNS 1363939. A total number of 92 job Opportunities created by Private Development: DMS 1367399. Hotal number of 92 job opportunities created through FPWP Capital Projects:DNS 1367435.DNS 1367439.DNS 1366756.DNS 1367397.DNS 1367402.DNS 1363387 & DNS 1366691. A total number of 159 job opportunities created through FPWP IG cant funded by Department of Public Works: DMS 1367641. Q1 Statistics on DMS 1349393		200 job opportunities created	Target met. Q2 Statistics Report on DMS 1387823 A total number of 75 Job opportunities created through EPWP Capital Projects : DMS 1377401,DMS 1382183,DMS 1384646,DMS 1377986 & DMS 1377474 A total number of 185 work opportunities created through IG Grant Funding by Department of Public Works: DMS 1381881 A DMS 1381882 A total number of 92 work opportunities created by Department of Human Settlement : DMS 1382265,DMS 1383862 & DMS 1382307 Q2 : A total number of 352 job opportunities were created for the quarter.	NA	550 job opportunities created	 Target met. Q2 Statistics Report on DMS 1387823 A total number of 75 Job opportunities created through EPWP Capital Projects : DMS 1377401.DMS 1382183,DMS 1384646,DMS 1377986 & DMS 1377474 A total number of 185 work opportunities created through IG Grant Funding by Department of Public Works: DMS 1381881 & DMS 1381882 A total number of 92 work opportunities created by Department of Human Settlement : DMS 1382286,DMS 1382862 & DMS 1382207 Q2 : A total number of 352 job opportunities were created for the quarter. 	d	705 job opportunities created	
4		Institutional Development and Transformation													
41	4112	Number of people from employment equity target-	a) Copy of Employment Equity Plan	5 people employed in the highest levels as per-	1 person appointed	Target met:		1 person appointed	5 women were appointed during the quarter		1 person appointed	Target met: 22 women employed-DMS-	No corrective measure	2 persons appointed	
·*. 1	9.1.1.2	Refrection of popular terms analysimer requires and groups employed in the 3-highest levels of Ref. (CS: 3.1.2) Number of women employed by the municipality (Number of new appointments) Ref. T 4.1 (CS: 3.1.2)	b) Letter of appointments	Employment Equity Plan (Level 19.23) up to 30 Jun 2019: 20 women employed up to 30 June 2020	r person appointed	Chief Financial Officer was appointed. DMS 1370528		r person opponited	u winen weie apponieu uuring ine quaren		r person appointed	1370532	no corecure neasore	1 person appointed	
4.2	4,1,1,2	Number of Youth employed by the municipality	a) Copy of Employment Equity Plan	40 Youth employed up to 30 June 2020	10	Target met: 24 Youth employed in the quarter		10	Target met: 7 Youth employed in the quarter		4	Target Exceeded: 35 Youth Employed DMS	No corrective measure	5	
		(Number of new appointments) Ref. T 4.2 (CS: 3.1.3) New Indicator	b) Letter of appointments									1402828			
4.3	4,1,1,2	Disability related programmes (workshops/awareness campaigns)	a) Copy of awareness programmes	2 awareness programmes for people with disability conducted by 30 Jun 2020	No target	No target		1 awareness programme	Only training was conducted for employees with disabilities and		1 awareness programme	Target not met, RFQ was completed but not finalised due to the lockdown	The corrective measure provided was, It will be	1 awareness programme	
		(workshops awareness campaigns) Referind indicator Ref. T 4.3 (CS 3.1.4) New Indicator	b) Attendance registers	conducted by 30 Jun 2020					a handover of certificates ceremony was held in August 2019 – DMS 1363450			imaised due to the lockdown	facilitated after the National lockdown.		
4.4	4.4.2.2	Development of Council's Human Resources Ref. (CS: 3.3.1)	 a) Attendance register for training provided b) Programme and report on the programme held c) Acknowledgement letter from LGSETA 	Execution of Council's Human Resources development in terms of the: 1 Skills development Plan 2 Conditions of service up to 30 Jun 2020	Rolling out of training according to budget allocations. Ensure submission of quarterly report	Target Met: The Training and Development Quarterly Report is contained in RPT 167592. All training interventions for Councillors and officials are contained in this Report	3	Rolling out of training according to budget allocations. Ensure submission of quarterly report	Target Met: The Training and Development Quarterly Report is contained in RPT 168301. All training interventions for Councillors and officials are contained in this Report.	N/A	Rolling out of training according t budget allocations. Ensure submission of quarterly report	Target Met: The Training and Development Quarterly Report is contrained in RPT 168907. All training interventions for Courollors and officials are contained in this Report.	N/A	Submit Workplace Skills Plan to LGSETA 30 April Rolling out of training according to budget allocations. Ensure submission of quarterly report	
5		Sound financial Viability and Management													
5.1		Approval of 2020/2021 budget which is credible, transparent and accurate in accordance with the Municipal Finance Management Act Ref (CFO 1.1.1)	Copy of 2020/2021 final budget with item to Council in terms of the MFMA Copy of Council resolution approving the final budget	Preparation and approval of 2020/2021 budget which is credible, transparent and accurate in accordance with the Municipal Finance Management Act by 31 May 2020		Key deadlines report submitted per CR 13483, Served 28 August 2019 RPT 167477	N/A	No Target	No Target this quarter	N/A	Submit Draft Budget to Council for approval by 31 March 2020	CR 13877 Finance Portfolio cancelled Special Exco 26/03/2020 Special Council 26/03/2020 RPT 168831 DMS 1399738 (Annexure A), DMS 1395609 (Annexure B - Tables) & DMS 1397212 (Draft Tabled SDBIP)	planned for 31/03/2020 as per Annual meeting dates but		
5.2	5.1.1.1	Effective implementation of the 2019/2020 Capital	Copy of item together with monthly	Effective implementation of the 2019/2020 Budget	Submit monthly Budget report to	June 2019 (Interim) - RPT 162248 (DMS 1352333 & DMS 1339630)	Sep. 2019 RPT In	Submit monthly Budget report to	Sep 2019 RPT 167934 (DMS 1376515 & 1351405) CR 13710	N/A	Submit monthly Budget report to	Await reporting by the CFO		Submit monthly Budget report to	
		budget as approved by Council Ref (CFO 1.4.1. and 1.3.2)	financial report to Council Copy of Promis accounting system figures to support quarterly SDBIP figures Quarterly SDBIP reports within 30 days after quarter end	(95% Capital budget spent) by 30 June 2020) as approved by Council and a.) Report monthly expenditure to Council b.) Report quarterly progress on SDBIP up to 30 Jun 2020.	Submit 2018/2019 SDBIP quarter 4 report and Submit 2019/2020 amended SDBIP	CR 13436 Exco 14/08/2019 Council 28/08/2019 June 2019 (Interim) - RPT 162248 (DMS 1352333 & DMS 1339630) CR 13435 Exco 14/08/2019 Council 28/08/2019 Jul. 2019 RPT 167478 (DMS 1367092 & DMS 1347659)Has not served yet. Aug. 2019 RPT 167744 (DMS 1371566 & 1371546)Has not served yet.	progress - to be finalised next quarter	Council Submit 2019/2020 quarter 1 SDBIP report to Council	Fin 2611/2019 Exco 04/12/2019 Council 04/12/2019 Oct 2019 RPT 168168 (DMS 1379384 & 137798) CR 13711 Fin 26111/2019 Exco 04/12/2019 Council 04/12/2019 Nov 2019 RPT 168340 (DMS 1387826 & 1386600) - in progres Council in recess item to serve in Jan 2020 Dec 2019 RPT 168341 (DMS 1388467 & 13872336) - in progres - to serve in the next quarter		council Submit mid-year budget review report to Council for approval by 31 Jan 2020 Submit 2019/2020 quarter 2 SDBIP report to Council			council Submit 2020/2021 SDBIP to Council for approval Submit 2019/2020 quarter 3 SDBIP report to Council	
5.3	5.1.1.1	Effectively management of Expenditure in terms of the MFMA regulations and Council's Supply Chain Management (SCM) policy. Ref (CFO 3.1 and 3.2)	Copy of the annual review report on SCM Copy of item to Council with recommendations Evidence that SCM policy is adhered to Copy of item together with quarterly financial report to Exco	Effective management of Expenditure in terms of the MFMA regulations and Council's Supply Chain Management (SCM) policy and quarterly report to Council up to 30 Jun 2020	policy to council Ensure submission of in-year reports in terms Section 71 of MFMA reporting			Ensure that approved SCM is communicated to all relevant stakeholders Ensure submission of in-year reports in terms Section 71 of MFMA reporting Ensure that all valid payment are processed	Sep 2019 RPT 167934 (DMS 1376515 & 1351405) CR 13710 Fin 26/11/2019 Exco 04/12/2019 Council 04/12/2019 Oct 2019 RPT 168166 (DMS 1373304 & 1377769) CR 13711 Fin 2611/12/019 Council 04/12/2019 Nov 2019 RPT 168340 (DMS 1387826 & 1386600) - in progres Council in recess item to serve in Jan 2020 Dec 2019 RPT 168341 (DMS 1388467 & 13872336) - in progres - to serve in the next quarter		Ensure submission of in-year reports in terms Section 71 of MFMA reporting Ensure that all valid payment are processed	Dec 2019 RPT 168341 (DMS 1388467 & 1372336) CR 13720 Fin 22/01/2020 Exco 22/01/2020 Council 22/01/2020 Mar 2020 RPT xxxxx (DMS 1388928 & xxxxx) in progress - Council in lockdown due to Covid- 19 item to serve once lockdown has ended		Ensure submission of in-year reports in terms Section 71 of MFMA reporting Ensure that all valid payment are processed	
5.4	5.1.1.1	Effective implementation and spending on MIG projects as per approved business plan by CoGTA Ref (CFO KPI 4.3)	Copies of quarterly report	95% spending on MIG funding as per approved business plan by CoGTA by the 30 Jun 2020 and report quarterly progress to Council up to 30 Jun 2020	Ensure expenditure between 22.5% – 25%	20% of total MIG budget spent.		Ensure expenditure between 45% - 50%	Mid-yer target achieved 43,23% MIG budget spend Budgeted amount of R 139988 000,00 and R 60 520296,70 spend at 31 December 2019 RPT 168341		Ensure expenditure between 67.5% - 75%	Quarter 3 target not achieved 54% MIG budget spend Budgeted amount of R 139968 000,00 and R 75 808 588,40 spend at 31 March 2020 RPT xxxx (CFO in progress)		Ensure expenditure between 90% 95%	

	DF THE CHIEF OPERATIONS OFFICEF										
IDP	PERFORMANCE INDICATOR	UNIT OF MEASUREMENT	ANNUAL TARGET	TORS FOR EACH VOTE	QUARTER ENDING 30 SEPT 2019			QUARTER ENDING 31 DEC 2019			1
				TARGET	ACTUAL	CORRECTIVE MEASURE	TARGET	ACTUAL	CORRECTIVE MEASURE	TARGET	
1	Integrated Development Planning										
1.1.4.2	Adoption and submission of a credible reviewed Integrated Development Plan (IDP) in terms of the Municipal Systems Act	Council resolution for adoption of Process Plan 2. Council resolution for adoption of IDP review 3. Minutes/instruction list and attendance register of all Steering committee meetings 4. Public Notice 5. Attendance register for all IDP roadshows 6. Credible IDP assessment outcome by KZN CoGTA	Review, adoption and submission of a credible Integrated Development Plan (2020/2021) by 30 Jun 2020	Development and adoption of IDP Process Plan in terms of the Municipal Systems Act.	IDP Proces Plan (DMS 1358638) first draft adopted by Council on 28 August 2019 CR 13485 [RP1167536] IDP Process Plan advertised for public comments (DMS1365353)		Conduct IDP review consultation sessions with Stakeholders (Roadshows) interns of Chapter 4 ; and Chapter 5 of the Municipal Systems Act.		NA	Submit Draft IDP review (2020/2021) to Council and KZN CoGrA by March 2020 in terms of COGTA management framework	Draft IDP Review 2020/2 26 March 2020, RPT 160 An electronic copy of the COGTA via dropbox on 4 COGTA DMS 1402894
by Manager/	Head of Section:										
	Performance Management System										
	Manage the adopted Performance Management System (PMS) in terms of Chapter 6 of the Municipal Systems Act	Adoption of Organisational performance scorecard Signed Performance agreements Proof of submission to MEC 4. Proof of Plans published on Councils Website 5. Proof of Annual Performance Report submission to AG 6. Quarterly Organisational performance report to Council T. Functional Performance Audit Committee in terms of statutory requirements	Quarterly PMS activities performed as reflecting in the OPMS Framework up to 30 Jun 2020	Effective implementation of the adopted PINS framework/policy – ensure 100% compliance with Performance Regulations	Target achieved 1) Adoption of 2019/2020 Top Layer SDBIP per RPT167436 (a) served at Exco and Council on 28 Aug 2019 and PAC on 29 Aug 2019. Screecard on DMS 1064996 (2019/2020 tab) (b) Top Layer SDBIP 2019/2020 updated in the 2019/2020 IDP Document on DMS 1065398 (c) and published on Cound's website on 5 September per confirmation on DMS 1365616 (c) 2) a) Signed Fertomance Agreements approved per CR13403, item RPT 166980 (a) on 31 July 2019. Index reference on DMS 133045. (b) b) Amendment of Component 3 of the SDBIP balagive with Departmental Performance Scorecards approved per CR13404 , item RPT 166981 on 31 July 2019. 3) Memo to MEC/CoGTA delivered on 13 August 2019 and achnowledgement on DMS 1350750. 5) Submission of APR (DMS 1356836) (a) to AG on 30 Aug 2019 as per cover memo on DMS 136411. (b) 6a) Quarter four d21018/2019 reported as pert of APR in (DMS 1356836) per RPT167435 served at Exco and Council on 28 Aug 2019 and PAC on 30 Aug 2019. Scorecard on OMS 1064996 (2018/2019 tab). 6b) Quarter four d21018/2019 reported as pert of APR in (DMS 1356836) per RPT167435 server at Exco and Council on 28 Aug 2019 and PAC on 30 Aug 2019. Scorecard on DMS 1064996 (2018/2019 tab). 6b) Quarter four d21018/2019 reported as pert of APR in (DMS 13563636) per RPT167434 server at Exco and Council on 28 Aug 2019 and PAC on 30 Aug 2019. Scorecard on DMS 1064996 (2018/2019 tab). 6b) Quarter four d21018/2019 reported as pert of APR in (DMS 13563636) per RPT167441. Component 3 amexure on DMS 1330630 (a) and summary of component 3 amexure on DMS 1353020 (c) Work (c) on MMS 145442 (b) and the Minutes or RPT167621 (c). Attendance register on DMS 1333082 (d)	NA	Effective implementation of the adopted PMS framework(policy – ensure 100% compliance Performance Regulations	Target achieved fa) Quarter one report on 2019/2020 Top Layer SDBIP per RPT168171 (a) served at Exco and Council on 04 December 2019 and Performance Audit Committee on 9 December 2019. Scorecard on DMS 1064996 (2019/2020 tabl) (b) 6b) Quarter one of 2019/2019 SDBIP (Component 3 and summary of Component 5) were reported to Exco and Counci on 04 December 2019. Component 3 annexure on DMS1338030 (c) 7) Performance Audit Committee meeting held on 29 August 2019. Agenda on DMS 1381378 (e), and the Minutes on RPT168263 (f). Attendance register on DMS1382500(g)	NA	Effective implementation of the adopted PMS framework/policy – ensure 100% compliance Performance Regulations	Target achieved (a) Quarter two report on (B8599 CR 13803 (a) see 2020 and Performance A Scorecard on DMS 10847 (Component 5) were repo- 2020 RPT 168341. CR 1 19 March 2020, Compon- summary of component 5 7) Performance Audit Co Agenda on DMS 139965. Attendance register on D
	Monitor and facilitate % achievement of organisational direction, operations and strategic profiles of the organisation as reflected on the organisational scorecard in terms of top layer of SDBIP	Organisational scorecard Quarterly statutory report and improvement plans	80% achievement of organisational targets on the organisational scorecard by 30 Jun 2020	50% achievement of organisational targets	Target Achieved Quarter four of 2018/2019 Top Layer SDBIP achevement of 84.48% reported per CR 13490, RPT167436 and served at Exco and Council on 28 Aug 2019 and PAC on 30 Aug 2019. Scorecard on DMS1064996 (2018/2019 bib). The K2N CGTA MMRKE Assessment of Wilhfalture 2018/2019 Draft Annual Performance Report was received on 27 Aug 2019 is available on DMS 1363818 (a) Reporting on Quarter 1 of 2019/2020 achievements will only be possible to report by 1 October 2019 in terms of the SOP.		80% achievement of organisational targets	Target Achieved Quarter one of 2019/2020 Top Layer SDBIP achievement of 77.55% reported per CR 13706, RPT168171 and served at Exco and Council on 04 December 2019 and PAC on 09 December 2019. Scorecard on DMS1064996 (2019/2020 tab).	NA	75% achievement of organisationa targets	al Target partially Achieved Quarter two of 2019/2020 per RPT 168090 CR 138 February 2020 and Perfo 2020. Scorecard on DMS
1.1.2	Maintain the functionality category of the	Quarterly Functionality assessment results	Achieve and maintain +70% functionality level	Achieve and maintain +70%	Target Achieved	Report on Q1 achievements in	Achieve and maintain +70% functionality	Target Achieved	N/A	Achieve and maintain +70%	Target Achieved
	Municipality as per COGTA B2B assessment tool	from CoGTA	on B28 for all 4 Quarters of 2019/2020 financial year	functionality as per COGTA assessment tool	93% B28 Score from K2N CoGTA on Quarter 4 of 2018/2019 achieved as per DMS1353753. B26 - 04 of 2018/2019 quarterly assessments conducted by KwaZulu-Natal Cooperative Governance and Traditional Affairs (K2N CoGTA) were reported to EXCO and Council on 28 August 2019 and the Performance Audit Committee on 29 August 2019. Item on RPT167559	quarter 2	as per COGTA assessment tool	89% B28 Score from K2N CoGTA on Quarter 1 of 2019/2020 achieved as per DMS1386997. B28- 01 of 2019/2020 quarterly assessments conducted by KwaZluk-Natal Cooperative Governance and Traditional Affairs (2/X CoGTA) were reported to ExCO and Council on 04 December 2019 and the Performance Audit Committee on 9 December 2019. Item on RPT168172.		functionality as per COGTA assessment tool	88% B2B Score from KZ achieved as per DMS138 B2B - Q2 of 2019/2020 of KwaZulu-Natal Cooperat (KZN CoGTA) were repo Committee on 19 March : Council.
1.1.2	Manage implementation of monitoring and- evaluation focusing on targeted test case as per-	Quarterly status report on test case- implementation	Progress report on the implementation of the project	Consultation with Road section to- develop a Monitoring and Evaluation	First consultation meeting held with Road section on the 22 August to discuss the Drafting of Plan. A draft Plan is on DMS 1371076, a meeting is schedule for the 26		Progress report on the implementation-	Target not achieved Through consultations with the section, it is evident that there is a	Workshops to be conducted to- Institutionalise the culture of Project	Progress report on the- implementation as in mid year-	Removed - Mid-Year
	aproved M&E Framework Removed			plen '	September 2019			need for sufficer workshops to institutionatize the culture of Project Monitoring and Evaluation within the institution. DMS 1371076- was created to word as the bases for Project monitoring but there is no progress reported.	Monitoring and Evaluation		
1.1.2	Undertake Customer Satisfaction Survey	Customer Satisfaction Survey report Responselaction plan responding to Survey results	Completed Customer Satisfaction Survey and development of responsedection plan responding to customer satisfaction survey results by 30 June 2020	Drafting of Customer Satisfaction Survey Questionnaire Initiale the SCM process by drafting the specifications	Target achieved 1) Draft Customer Satisfaction Survey Questions 2019 prepared on DMS1283517 (a) 2) Draft tender specification prepared as per DMS1334299. (b)	Provision to be made on the Adjustments budget to commence with the Survey	Finalise SCM process and appointment of a service provider	Target partially achieved 1) Draft Castomer Sellafaction Survey Questions 2019 on DMS1283517 circulated to EMCO for input and finalisation. 2) Draft tender specification prepared as per DMS1334299 finalised with SCM and item to serve at BSC in January 2020.	Challenge is that no funds are available in the budget and trust that funds will become available in the adjustments budget at mid-year.	Commencement of Survey and monitor progress by the service provider	Target not met Tender specification (Dh 1387736) approved and 1387703), National Tree Website and Notce Boa moved forward to 26 Ma Tender opening on 26 M Due to Lockdown, Bit E to commence and priorit Since the project timefra 2020 not possible. Provision to be made to financial year.
off by Manager/ :	Head of Section:										

QUARTER ENDING		QUARTER EN	IDING
31 MARCH 2020		30 JUNE 20	
ACTUAL	CORRECTIVE MEASURE	TARGET	ACTUAL
020/2021 submitted and adopted by Council on T 169778 , CR 13878 of the Draft IDP Review 2020/2021 submitted to x on 4 April 2020. Confirmation of receipt by 894	NIA	Submit Final IDP review (2020/2021) for approval by Council Credible IDP assessment by KZN CoGTA	
ort on 2019/2020 Top Layer SDBIP per RPT (a) served at Exco and Council on 26 February nore Autil Committee on 19 March 2020. 105496 (20132020 tab) (b) 2019/2020 SDBIP (Component 3 and summary of reported to Exco and Counci on 22 January (CR 13720 and Performance Autil Committee on mponent 3 annexure on DMS1322335 (c) and CR 13720 and Performance Autil Committee (c) 104 (1) 105 (1) 105 (c) 105 (c) 105	NA	Effective implementation of the adopted PMS framework/policy – ensure 100% compliance Performance Regulations	
iered 2020 Top Layer SDBIP achievement of 72,34% 17803 (a) served at Exco and Council on 26 Performance Audit Committee on 19 March DMS 1064996 (2019/2020 tab) (b)	Departmental Management to ensure that service delivery targets for each quarter are met.	80% achievement of organisational targets	
	N/A	Achieve and maintain +70%	
m K2N CoGTA on Quarter 2 of 2019/2020 SK1387146 . 920 quarterly assessments conducted by operative Governance and Traditional Affairs reported to via the Performance Author tarch 2020, Item on RPT 168598 to EXCO and		functionality as per COGTA assessment tool	
ar		Progress report on the- implementation as at third quarter	
n (DMS 1367619) and advertisement (DMS and published in the Zululand Observer (DMS Tressury e Tender Portal Website, Council's Boards. Tender submission date 27 March 2020 6 March 2020. 36 Evaluation process and adjudication process prioritised in May 2020. neframe is three months, completion by 30 June de to defer the budgeted funds to the 2020/2021	SCM process for the BEC and BAC to be prioritised and fast tracked	Report on the customer satisfaction survey outcome to Council Develop a response/action plan responding to customer satisfaction survey results and present to Council for approval	

			-	1	1	1		1	1	1		1	1		
	OFFICE	OF THE CHIEF OPERATIONS OFFICE	R												
	SDBIP C	DMPONENT 3 - QUARTERLY PROJEC PERFORMANCE INDICATOR	UNIT OF MEASUREMENT	ANNUAL TARGET	TORS FOR EACH VOTE	QUARTER ENDING 30 SEPT 2019			QUARTER ENDING 31 DEC 2019			QUARTER ENDING 31 MARCH 2020		QUARTER EN 30 JUNE 20	
					TARGET	ACTUAL	CORRECTIVE MEASURE	TARGET	ACTUAL	CORRECTIVE MEASURE	TARGET	ACTUAL	CORRECTIVE MEASURE	TARGET	ACTUAL
3		Enterprise Risk Management													
3.1		accordance with the ERM Policy, Strategy and	Minutes- ERMC Quarterly meetings Sign-off document as proof of endorsement by COO for Departmental Strategic Risk Registe		I Quarterly updated and approved municipal strategic risk registers by the ERMC in line with the ERM Policy	* ERMC Meeting held on 26 Sept 2019 - Minutes (RPT 165509) * Quarterly updated and approved municipal strategic risk registers on DMS 1371058		Quarterly updated and approved municipal strategic risk registers by the ERMC in line with the ERM Policy	ERMC meeting not held this quarter.	ERMC to be held in January 2020	Quarterly updated and approved municipal strategic risk registers by the ERMC in line with the ERM Policy	* ERMC meeting held on 10 February 2020, Agenda RPT 168641 , Minutes RPT 168650 * ERMC meeting held on 23 March 2020, Agenda RPT 168845 , Minutes RPT 168846		Quarterly updated and approved municipal strategic risk registers by the ERMC in line with the ERM Policy	
3.2	1.1.6.1	Manage the operational risks of the Office of the Municipal Manager.	Sign off document with updated unit operational risk registers.	Quarterly report on operational risks in the Office of the Municipal Manager up to 30 Jun 2020		Quarterly updated and signed off OMM unit operational risk registers on DMS 1371047		Quarterly updated and signed off OMM unit operational risk registers for review by CRO.	Quarterly updated and signed off OMM unit operational risk registers on DMS 1376027		Quarterly updated and signed off OMM unit operational risk registers for review by CRO.	Signed off - OMM Risk register on DMS 1376037		Quarterly updated and signed off OMM unit operational risk registers for review by CRO.	
3.3	1.1.6.3	Manage Business Continuity Management (BCM) in accordance with the BCM Policy, Strategy and related standards	Updated BCM Programme Maintenance document Proof of activities as per Maintenance Activity Output	80% Implementation of Annual BCM Programme by 30 Jun 2020	Finalize Annual BCM Programme for 2019/2020.	Annuel BCM Programme for 2019/2020 available on DMS 1371074		Management of BCM refresher training 2018/2019 (40% Implementation of Annual BCM Programme against set targets)	% Implementation of Annual BCM Programme against set targets. DMS 1376045		Conduct BCM Maturity assessment (2018/2019 60% Implementation of Annual BCM Programme against set targets)	71.4% Implementation of Annual BCM Programme against settargets. DMS 1376045		Develop BCM Maturity Roadmap (2018/2019 80% Implementation of Annual BCM Programme against set targets)	
3.4	1.1.6.2	Manage the Whistle-blower facility and reporting to Council structures in terms of the reporting procedure.	Quarterly reports submitted to ERMC and Council Committees	Quarterly reporting on the whistle-blower facility and action taken to Council structures up to 30 Jun 2020	Quarterly consolidated Whistle- blower cases for investigation.	Report on Quarterly consolidated Whistle-blower cases for investigation. RPT 165453.		Quarterly consolidated Whistle-blower cases for investigation.	Report on Quarterly consolidated Whistle-blower cases for investigation. RPT 168119.	N/A	Quarterly consolidated Whistle- blower cases for investigation.	Whistle blower report for Quarter 3 on RPT 168120.		Quarterly consolidated Whistle- blower cases for investigation.	
Sign off b Date:	y Manager/I	lead of Section:	·												
4		Public Communication									1				
4.1		Implement prioritised communication and marketing projects and activities emanating from the Integrated Marketing and Communication Strategy as adopted by Council		80%, Implementation of communication and marketing projects and activities by 30 Jun 2020	Annual Communication and Marketing Plan aproved by the MM 80% Implementation of Communication and Marketing Plan quarter 1 deliverables	75% Implementation of the Communication and Marketing Plan for 2019/2020		and Marketing Plan quarter 2	80%, Implementation of the Communication and Marketing Activity Plan for 2019/2020 found on DMS 1368247	/ N/A	80% Implementation of Communication and Marketing Plan quarter 3 deliverables	80% Implementation of the Communication and Marketing Activity Plan for 2019/2020 found on DMS 1368247		80% Implementation of Communication and Marketing Plan quarter 4 deliverables	
4.2	1.1.4.4	Manage Internal communication using internal communication platforms and channels	Approved annual internal communication plan Proof of internal publications using available platforms	80% implementation of Internal Communication activities	Signed Internal Communication activity Plan 80% implementation of Internal Communication activities	Signed Internal Communication Activity Plan on DMS 1371063 50% Implementation of Internal Communication Activities - DMS 1371180		80% implementation of Internal Communication activities	100% Vibe awareness messages sent via All Users Platform: DMS 1384040 Populated Vibe news content per Quarter DMS 1383995	NA	80% implementation of Internal Communication activities	80% Vibe awareness messages sent via All Users Platform: DMS 1402324 Populated Vibe news content per Quarter DMS 1402326		80% implementation of Internal Communication activities	
4.3		Drafting, adoption and publication of 2017/2018 Annual Report (AR) as required in terms of MFMA and MSA	2018/2019 Annual Report Council resolution for adopting 2018/2019 AR Proof of submission of 2018/2019 AR to COGTA, AG and Treasury	Adoption and publication of the 2018/2019 Annual Report by 30 March 2020	MFMA Circular No. 63 Submission of draft 2018/2019 AR to	2018/2019 Annual report prototype found on DMS 1345388 RPT 167474 submission of draft 2018/2019 Annual report to Audit Committee, Council and Exco.		Consolidate the Annual Report with Audited AFS, APR and Audit Report	2018/2019 Annual report prototype found on DMS 1345388 RPT 161747 submission of draft 2018/2019 Annual report to Audit Committee, Council and Exco. Submission of Draft AR to Auditor General DMS 1364538. Inclusion of AFS into Draft Annual Report.	NA	Submission and adoption of 2018/2019 AR to Council and MPAC Publication of AR for public comments Adoption of the AR and MPAC Oversight Report in terms of Section 121 of the MFMA	2018/2019 Annual report prototype found on DMS 1345388. Final Annual Report fund on DMS 1339442 RPT 168025 Wattission of Final 2018/2019 Annual report to Council. Council Minutes RPT 168715 Public Notice published in the Zululand Observer Newspaper DMS 1402944 Oversight Report DMS 1400910 RPT 168864 to be submitted to MPAC in May 2020	Oversight Report DMS 1400910 RPT 168664 to be submitted to MPAC in May 2020	Preparation of 2018/2019 AR prototype	
Sign off b Date:	y Manager/I	lead of Section:	I												
5		Outdoor Advertising			1										
5.1	5.2.1.6	Sustain and establish alternative revenue streams enaminating from diverse outdoor advertising	Monthly Revenue printout of outdoor advertising vote	70%. Revenue collected from outdoor advertising contracts up to 30 Jun 2020	70% Revenue collected from outdoor advertising contracts	Target achieved 80% revenue collected from outdoor advertising contracts. DMS 1307811 breakdown of income received against what was invoiced for three month period. DMS 1191433 updated spread sheet of current status of all service providers holding accounts with council. This is income projected over three months July 2019 to September 2019.		70% Revenue collected from outdoor advertising contracts	DMS 1191483 will be completed in January after payments are confirmed together with percentage of income sheet		70% Revenue collected from outdoor advertising contracts	DMS 1307811 A table with the income received from contracts from January 2020 to March 2020, DMS 1191483 has a table with the income generated over the three months January to March 2020,	A separate report will serve where the service providers are asking for relaxation on monthly payments due to the lockdown which started on the 21 Mach 2020 and the effect on the economy they have had to cancel numerous clents who advertise on these structures. DMS 14029201/402921/1402918 were recieved accordingly.	70% Revenue collected from outdoor advertising contracts	
5.2	5.2.1.6	Manage Outdoor Advertising contracts	Outdoor Advertising Contract Management and credit control outcomes reported to Council	4 Quarterly Outdoor Advertising Contract Management and credit control outcomes reported to Council by 30 June 2020		Target achieved Quarter 4 report (RPT 167793) on existing contracts management will serve on the next Portfolio Committee meeting in October 2019.		Quarterly Outdoor Advertising Contract Management and credit control outcomes reported to Council	Quarter 4 Report (RPT 168323) on existing contracts management will serve on the next. Portfolio Committee meeting in January 2020.		Quarterly Outdoor Advertising Contract Management and credit control outcomes reported to Council	Quarter 3 report (RPT 168924) on existing contracts management will serve on the next Portfolio Committee meeting in April 2020		Quarterly Outdoor Advertising Contract Management and credit control outcomes reported to Council	
Sign off b Date:	y Manager/	lead of Section:	1												

AFFIAF	OF TH	

0	FFICE OF THE CHIEF OPERATIONS OFFICE	R											
	DBIP COMPONENT 3 - QUARTERLY PROJEC												
	IDP PERFORMANCE INDICATOR	UNIT OF MEASUREMENT	ANNUAL TARGET	URS FOR EACH VOTE	QUARTER ENDING 30 SEPT 2019			QUARTER ENDING 31 DEC 2019			QUARTER ENDING 31 MARCH 2020	QUARTER EI 30 JUNE 2	
				TARGET	ACTUAL	CORRECTIVE MEASURE	TARGET	ACTUAL	CORRECTIVE MEASURE	TARGET	ACTUAL	CORRECTIVE MEASURE TARGET	ACTUAL
•	Internal Audit												
6.1	1.1.7 Manage and coordinate implementation of Internal Audit action plans to contribute towards achieving an unqualified audit report (excluding activities requiring budget)	Audit with status of progress on	Evidence of actions taken in informing management thereby attempting to realise the achievement of 50% Resolution of Internal Audit findings due within the financial year up to 30 Jun 2020	80% resolution of Internal Audit findings within implementation dates	Internal Audit Findings: Resolved 20% In-progress 45% Not Implemented 32% DMS 1367316	The resolution of previously issued audit findings will be tracked, reported and monitored as a periodic standing EMCO and OPSCO Agenda item. This will ensure that Departments south the responsibility for findings reported in their area and ensure the establishment of a consistent platform where Departments socut for non- implementation of Audit findings.	80% resolution of Internal Audit findings within implementation dates	Internal Audit Findings: Resolved 20% In-progress 31% Not Implemented 47% DMS 1379001	The resolution of previously issued audit findings will be tracked, reported and monitored as a periodic standing EMCO and OPSCO Agenda item. This will ensure that Departments take responsibility for findings reported in their area and ensure the establishment of a consistent platform where Departments account for non- implementation of Audit findings. Chef Internal Auditor, Performance and complaince has been hired in the department and part of her responsibility will be the periodic follow-u on previously issued Audit confirme being in the custodianship of the Chief I Auditor, ensuring the status updates of previosuly issued findings.	findings within implementation	FOLLOW UPS ON PREVVOUS REPORTS : DMS 1379801 Internal Audit Findings: Resolved 20% In-progress 31% Not Implemented 47% IT AUDIT FOLLOW UPS - DMS:1399504 Internal Audit Findings: Resolved 22% Resolved 01% In-progress 47% Not Implemented 15%	The resolution of previously issued audit findings 80% resolution of Internal Audit will be tracked, reported and monitored as a periodic standing EMCO and OPSC Agenda item. This will ensure that Departments take responsibility for findings reported in their area and ensure the establishment of a consistent platform where Departments account for non- implementation of Audit findings. Chief Internal Auditor. Performance and complaince has been hried in the department and part of her responsibility will be the periodic follow-u on previously issued Audit findings. Tudit related findings will continue being in the custodianship of the Chief IT Auditor, ensuring the status updates of previosuly issued findings.	
6.2		Quarterly % resolution of Auditor General	90% resolution of Auditor General (AG) findings contained on the AG action plan due within the area of responsibility of the OMM by 30 Jun 2020		AG Audit requests on Performance Information: AG Request for info 25 on DMS1364393 responded to within 1 day request 3 Sept, resonse 4 Sept 2019, POE on DMS 1365816 AG Request for info 28 on DMS 1365637 responsed within 1 day, request 4 Sept, response 5 Sept 2019, POE on DMS 1365612 Additional PMS compliance info on DMS 1365006 (e) submitted on 3 Sept 2019	WA	Develop and communicate the AG Action plan to all Departments	Not Achieved. AG Management letter not finalised yet.	NA	50% resolution of Auditor General (AG) findings contained on the AG action plan(excluding activities requiring additional budget and accepted Risk)	action plan is available on DMS1399132 and DMS 1402936. Its both	RFQ responses were received and award has been made. The appointed bidder have stand (AG) findings contained on the planning and the audits scheduled for approximately 3 weeks due to lock down. budget and accepted Risk)	1
	1.1.7 Manage and monitor execution of internal audits performed against the approved Internal Audit plan	Report on the status of % implementation	80% execution of Internal Audit plan by 30 Jun 2020	20 % of internal audits performed against the approved Internal Audit plan	Internal Audit Plan - DMS 1367316 Minudes Audit Comm RPT 166888 Minudes Audit Comm RPT 167255 REPORTS PERFORMANCE - DMS 136330 FOLLOW-UP - DMS 1367316 Uursap - DMS 1367316 Uursap - DMS 1371153 PLANNED AUDITS TOTAL 48 EXECUTED AUDITS AT THIS POINT 3 % EXECUTED AUDITS 6,25 %	Audis scheduled for the first quafter are in progress and will be completed using the second quarter of the financial year.	50 % of internal audits performed against the approved Internal Audit plan	Internal Audit Plan - DMS 1367316 Minutes Audit Comm RPT 1162638 Minutes Audit Comm RPT 1167255 REPORTS PERFORNANCE - DMS 1363330 FOLLOW-UP Q1 - DMS 1367316 Umsap - DMS 137425 UmSaP (Expenditure Modules) - DMS 1375836 Ingoryama Trust - DMS 130003 EAP - DMS 137425 Overtime follow up review - 1384971 Leaking of Confidential Information - DMS 1384198 Movable Assets - DMS 1373622 FOLLOW-UP Q2 - DMS 1379001 TOTAL 48 EXECUTED AUDITS AT THIS POINT 10 % EXECUTED AUDITS AT THIS POINT 3 % EXECUTED AUDITS AT THIS POINT 3 % EXECUTED AUDITS 6,25 %	Audits scheduled for the first quarter are in progress and will be completed during the second quarter of the financial year.	70 % of internal audits performed against the approved Internal Audit plan		11 projects will be rolled over due to lockdown 19 projects will be executed in May and June 2020 In the past few months Internal audit did not have resources to execute projects due to delays in awarding the tender horever the tender is 90% complete and is due for finalisation third week of May 2020.	
Date:	Manager/Head of Section:												

_	OFFIC	E OF THE CHIEF OPERATIONS OFFICE	D	1	1						I		1	I	
		COMPONENT 3 - QUARTERLY PROJEC													
	IDP	PERFORMANCE INDICATOR	UNIT OF MEASUREMENT	ANNUAL TARGET	ORS FOR EACH VOTE	QUARTER ENDING			QUARTER ENDING			QUARTER ENDING		QUARTER END	
_					TARGET	30 SEPT 2019 ACTUAL	CORRECTIVE MEASURE	TARGET	31 DEC 2019 ACTUAL	CORRECTIVE MEASURE	TARGET	31 MARCH 2020 ACTUAL	CORRECTIVE MEASURE	30 JUNE 202 TARGET	ACTUAL
7		Transversal business operations and strategies													
7.1	1 3.1.1	Coordinate, facilitate, implement and monitor international partnerships, programmes and projects in line with International Relations Framework (IF) to the City of uMhlathuze as approved by Council	Supporting documents for international partnerships, programmes and projects concluded and undertaken	Four (4) international partmerships, programmes and projects concluded and undertaken by 31 Dec 2019	Identify priority projects	International Relations Priority Projects - DMS 1370075 Two have been concluded: * ColD participated in the connective cities event on climate proofing urban development in Dortmund, Germany from 3 to 5 september 2019. Report (RPT 16724) approved by Council on 28 August 2019. Invitations: DMS 1370795, DMS 1370798, DMS 1370799. * ColD participated in the SALGA Leadership Development Programme held in Berkeley, California in the USA from 9 to 20 September 2019. Report (RPT 167433) approved by Council on 31 July 2019. Invitation - DMS 1358417.		One (1) international partnerships, programmes and projects concluded and undertaken	⁶ ColU participated in the UCLG Congress World Summit of Local and Regional Leaders held in Durban ICC from 11 to 15 November 2019. DMS 1384610 & DMS 1384609 ⁹ Payment of AIVP 2019 Membership Fees. DMS 1382521. AIVP 20192020 Directory update - DMS 1384584. AIVP Agenda 2030 - Retification - DMS 1384557	NĂ	One (1) international partnerships, programmes and projects concluded and undertaken	* COU participated in the Climate Change and Asset Management Summit hosted by Building Inclusive Green Municipalities (BIGM), SALGA and Federation of Canadian Municipalities (FCM). Letter - DMS 1401203	NA	Two (2) international partnerships, programmes and projects concluded and undertaken	
7.1	2 3.1.1	Mobilise Strategic Partnerships with external partners in support of Municipal Operations	Supporting documents on concluded partnerships and official commitments by partners.	Conclude eight (8) Strategic Partnerships with external partners in support of Municipal Operations by 30 Jun 2020	Conclude two (2) strategic partnership to enhance Municipal Operations	¹ Partnership with Flowtte Company - 25 computers for Macekane Library. DMS 1371148, DMS 1371157 ² Partnership with Umlando Consortium for the Umlando Mikhwanazi Industrial Zone establishment. DMS 1371133, DMS 1371140, DMS 1371139		Conclude two (2) strategic partnership to enhance Municipal Operations	¹ Partnership with GIZ on safer cities programme Email: DMS 1374308 Presentation: DMS 1374584 * Partnership with Gauteng Office of the Premier on youth economic development intalives. Request Letter: DMS 1386005 Response: DMS 1386013 Mem to th MI DMS 137358 Agendas 23 to 25 October (DMS 1375140 , DMS 1375141, DMS 1375142) Attendance Register 1375143	NA	Conclude two (2) strategic partnership to enhance Municipal Operations	 Microsost Partnership: Presentation on Youth DigiTech Empowerment Program, Presentation. 14 March 2020 DMS 1403159 Microsoft in partnership iThala (not reported in the 2nd quarter) - Programme Summer Bootcamp. DMS 1403329 Thala innation. DMS 140330 GoDigitalSA Foundation DigiKids - DMS 1403331 	Additional partnerships concluded will be reported in the 4th quarter.	Conclude two (2) strategic partnership to enhance Municipal Operations	
7.3	.1 5.2.1	% Capital expenditure of approved Capital projects in line with 2019/2020 Budget	Statutory SDBIP Component 5 report to Council indicating Capital Expenditure	95% Capital expenditure by 30 Jun 2020 on approved projects	15% spending	No Capital Expenditure for the OMM, 10% Organisational Capital Expenditure as at 30 September 2019. Component 5 - DMS 1351405		40% spending	No Capital Expenditure for the OMM, 15% Organisational Capital Expenditure as at 31 December 2019. Component 5 - DMS 137336	N/A	75% spending	43% Organisational Capital Expenditure as at 31 March 2020. Component 5 - DMS 1372336	The measures that have been put in place to accelerate capital expenditure have been negatively affected by the declaration of a	90% spending	
7.3	2 3.1.1	Develop Smart City High Level Strategy in line- with the fourth Industrial revolution. Develop an Internal Smart City Framework in line with the fourth Industrial revolution approved by the Accounting Officer	Completed Smart City High Level Strategy approved by the Accounting Officer	Smart City High Level Strategy by 30 June- 2020 Completed Internal Smart City Framework approved by 30 June 2020	Finalise terms of reference	Terms of reference available on DMS 1370075		Appoint service provider to assist with the formulation of the strategy	Due to insufficient funds, the deceicion was taken to develop an internal smart oily framework	Target to be adjusted at mid-year focussing on the development of an internal Ssmart City Framework	Produce draft strology Produce draft internal Smart City Framework	Draft Smart City High Level Strategy - DMS 1403028	Indentity and a by the document of a material state of disatster. It is possible that the N/A	Final-Smart City High Level- Strategy Final internal Smart City Framework approved	
7.3	3 3.1.1				culture of knowledge exchange,	 Action Plan: Implementation of the Knowledge Management and Innovation Centre: DMS 1371181 *Porgramme - Knowledge Management Focus Group: DMS 1371182 *Attendance Register Institutionalisation of Knowledge Management and Innovation Practices in the Chy of uMhiatmuze DMS 137129 *Provincial Climae Change Summit Programme revised 30 July2019. DMS 1371401 *SDG Symposium Learning Note. DMS 1371399 *SDG Booklet digital. DMS 1371400 		One (1) programme to develop a culture of knowledge exchange, innovation and learning organization	Workshop: Institutionalising Sustainable Development Goals (5- 6 December 2019) 'Yoonegi DMS 1381121 'Programme DMS 138975 'Attendance Register DMS 136919 'Attendance Presentations DMS 1362122, 'SDG Booklet DMS 1335976 * Agenda: DMS 1344534	NA	Two (2) programmes to develop a culture of knowledge exchange, innovation and learning organization	*MATHEMATICS IN INDUSTRY STUDY GROUP 2020 AGENDA DNS 1397514 *Presentations for the Second Annual Local Government Performance Management Seminar Date 11 to 12 February 2019: DNS 1403147 *Performance for the Second Annual Local Government *Performance Management Seminar Date 11 to 12 February 2019 : DNS 1403148 *Climate change & asset management summit FCM Climate Adaptation Maturity Scale: DNS 1400647 *LDF-ICM Learning Network Meeting II DNS 1403150	NA	One (1) programme to develop a outlure of knowledge exchange, innovation and learning organization	
7.3	4 3.1.1	Manage implementation of Area Based Management(ABM) interventions to improve intergrated service delivery	Number of ABM intergrated service delivery special operations implemented	Ten (10) ABM intergrated service delivery special operations		 *ABM Minutes for Planning Meeting Ngwelezana Block 2. DMS 1371215 *ABM Block 2. Inspection and Operation Check List Ngwelezana 0MS 1371216 *Agenda ABM Briefing Meeting For Block 2 Ngwelezana 02 August 2019 DMS 1371217 *Atlandance Register ABM Inspection Block 2 Ngwelezana 01. 05 August 2019 DMS 1371218 *Atlandance Register ABM Planning Meeting Block 2 Ngwelezana 01 02 August 2019 DMS 1371219 *ABM Inspection And Operation Check List Ngwelezana 01 2019. DMS 1371220 *Integrated law/bylaw enforcement operation in Richards Bay. DMS 1371397 		special operations	Integrated Service Delivery Special operations 1.Empangeni Rail and Richandsflay *ACTION ITEMS ABM EMPANGEN RAIL (PLANNING MEETING 08 OCTOGER 2019 DMS 1386080 *ABM EMPANGENI RAIL ATT. REGISTER OMS 1386047 *Movember operation for October Inspection DMS13860 *MPANGEN RAIL PHOTOS DMS 1386063 *ABM November Inspection RichardsBay DMS 1386061 *Attendance Register ABM Nov Operation Richardsbay DMS 1386059	NA	Three (3) ABM intergrated service delivery special operations	Intergrated Service Delivery Special operations 1, RICHARDSBAY CBD PHASE 1 "ABM PLANNING MEETING AGENDA DMS 1403171 "INSPECTION AND OPERATION PLAN WASTE & PARKS DMS 1403173 "INSPECTION AND OPERATION PLAN Roads DMS 1403166 "INSPECTION AND OPERATION PLAN Sports DMS 1403166 "INSPECTION AND OPERATION DMS 139374 "CITY TACKLES EITLI'N RICHARDS BAY TOWN Through ABM. DMS 1403169 2. RICHARDSBAY CBD PHASE 2 *ABM LAW ENFORCEMENT DMS 1403165 "ABM PLANNING MEETING AGEND DMS 139779 "INSPECTION AND OPERATION PLAN Law enforcement DMS 1397776	NA	Three (3) ABM intergrated service delivery special operations	
Sign (Date:	off by COO:														
authe	ntic, and I ha	formation and documents referenced in as evide we discussed the submitted information with all dit upon request by the Internal Auditors.													
Signe	d by the COC	0:													
Date:															

	1	1	D	EPARTMENT OF THE DEPU	JTY MUNICIPAL MANAGER CITY DEVELOPMENT		1	1	1					
		•	SDBIP COMPONENT 3 - QUARTE	RLY PROJECTIONS OF SER	RVICE DELIVERY TARGETS AND PERFORMANCE	E INDICATORS FOR EA	CH VOTE		1					
IDP	PERFORMANCE INDICATOR	UNIT OF MEASUREMENT	ANNUAL TARGET		QUARTER ENDING 30 SEPT			QUARTER ENDING 31 DEC			QUARTER ENDING 31 MARCH	•	QUARTER E 30 JUN	
				TARGET	ACTUAL	CORRECTIVE MEASURE	TARGET	ACTUAL	CORRECTIVE MEASURE	TARGET	ACTUAL	CORRECTIVE MEASURE	TARGET	ACTUAL
1	Land Use Planning and Management													
1.1 6.1.1	% building plans received each quarter, processed and scrutinized within the prescribed timeframe (standard operating procedure), in terms of National Building Regulations i.e. 30 days for residential buildings and 60 days for commercial/industrial buildings	Updated building plans register Quarterly Report	95% processing of building plan applications (Consent: Formal-Authority and Relexation of - Building Lines-Applications) and report quarterly to the City Development Portfolio Committee up to 30 Jun 2020	95% building plans processed	Target met 100% building plan applications processed - 89 building plans received (78 residential and 11 commercial/ industrial) 67 plans finalised (66 residential and 11 commercial/ industrial) 48 plans referred back/declined (33 residential and 15 commercial/ industrial) 38 in circulation (25 residential and 13 commercial) 0 backlog NB: 39 building plans approved during this quarter were submitted in previous quarters, while 28 building plans were submitted and approved within this quarter. Summary of Building Plans Register for this Quarter: and Updated Building Plans Registers are available on DMS1370228 and DMS1160867 and DMS1160986 Quartely Report: RPT167776		95% building plans processed	Target met 100% building plan applications processed - 94 building plans received (79 residential and 15 commercial/ industrial) 92 plans finalised (62 residential and 30 commercial/ industrial) 55 plans referred back/declined (41 residential and 14 commercial industrial) 50 in circulation (39 residential and 11 commercial) 0 backlog NB: 43 building plans approved during this quarter were submitted and approved within this quarter. Summary of Building Plans Register for this Quarter. and Updated Building Plans Register for this Quarter. and Updated Building Plans Registers is available on DMS1388300 Quartely Report: RPT168380		95% building plans processed	100% building plan applications processed - 78 building plans received (64 residential and 14 commercial/ industrial) 46 plans finalised (36 residential and 10 commercial/ industrial) 39 lans referred back/declined (A4 residential) 68 in circulation (57 residential and 12 commercial) 0 backlog NB: 37 building plans approved during this quarter were submitted in previous quarters, while 9 building plans were submitted and approved within this quarter. Summary of Building Plans Register for this Quarter. and Updated Building Plans Registers is available on DMS1402861 Quartely Report: RP1168850		95% building plans processed	
1.2 6.1.1.6	95% processing of Planning Applications submitted in terms of	Updated applications register	95% processing of Planning Applications	95% of SPLUMA applications	Target met		95% of SPLUMA	Target met		95% of SPLUMA	Target met 37 applications received		95% of SPLUMA	
	Section 27 (1) (b) of the SPLUMA Bylaw (Consent; Formal Authority and Relaxation of Building Lines Applications)	Quarterly Report	(Consent, Formal Authority and Relaxation of Building Lines Applications) and quarterly reporting to CD Portfolio Committee every quarter until June 2020	processed	55 applications received 45 building line relaxations: 4 finalised and 41 in process 5 Consent application: All in process 5 Formal Authority Applications: All in process Quartely Report: RPT 167861 Consent Register: DMS1370178 Formal Authority: DMS1370179 Building Line Relaxation: DMS1370180		applications processed	55 applications received 45 building line relaxations: 18 finalised and 27 in process 10 Consent application: 3 finalised and 7 in process Quartely Report: RPT 168392 Consent Register: DMS1386394 Building Line Relaxation: DMS1388249		applications processed	37 applications received 25 building line relaxations: 16 finalised and 16 in process 5 Consent application: 1 finalised and 4 in process Quartely Report: RPT 168862 Consent Register: DMS1402865 Building Line Relaxation: DMS1402866		applications processed	
1.3 6.1.1.6	% of planning applications submitted in terms of Section 27(1)(a), (c) to (o) processed within the specified timeframe as	Updated register Signed off finalised applications	95% applications processed within the specified / timeframe as set out in the uMhlathuze Spatial		Target met: - Quarterly Report for the King Cetshwayo JMPT		95% of planning applications processed	Target met. - Quarterly Report for the King Cetshwayo JMPT (RPT168285)		95% of planning applications processed	Target met. - Quarterly Report for the King Cetshwayo JMPT		95% of planning applications processed	
	Set out in the Whiathuze Spatial Planning and Land Use Management Bylaw	Letter communicating the approval of Application. Quarterly Report	Planning and Land Use Management Bylaw up to 30 Jun 2020		(RPT167625) - Quarterly Report for the Development Administration Section (RPT167626) - Extract from the applications register (DMS698880)			Quarterly Report for the Development Administration Section (RPT168287) Extract from the applications register (DMS698880)			(RPT168772) - Quarterly Report for the Development Administration Section (RPT168773) - Extract from the applications register (DMS698880)		-	
1.4 6.1.1.5	Preparation and review of municipal strategic development plans and policy framework	a) Scheme Reviewed b) Council resolution for adoption of Scheme	Review of the Land Use Scheme by 30 Sept 2019 (Single Land Use Scheme)	Adoption of the Single Land Use Scheme by Council	Target met. The Single Land Use Scheme was adopted by Council on 25 September 2019. The Scheme Regulations is available on DMS1634186		No Target policy finalised			No Target policy finalised			No Target policy finalised	
Sign off by Manage	ger/Head of Section:													
Date:	Spatial and Environmental Planning													
2.1.1 6.1.1.4	% of environmental authorisation applications processed within the prescribed time frame of 30 days.	received	applications processed within the prescribed	100% of environmental authorisation applications processed within legislated time frames	Target met. 4 Applications were received and processed with the legislated time frame during the reporting quarter. Register as per DMS 1370471 and scanned signed response letters as per DMS 1370466, 1370468, 1370469, 1370470. Also reported in Quarterly Report as per RPT 167851.		100% of environmental authorisation applications processed within legislated time frames	Target met as per register on DMS 1387444. One application was received and finalized within the stipulated timeframe (Scanned Letter on DMS 1388216) Quarterly Progress Report on RPT 168418.		authorisation applications	100% target met as per register on DMS 1402451. One application was received and finalized within the stipulated timeframe (Scanned letter on DMS 1402450). Spatial Env Planning Quarterly progress RPT 168904)		100% of environmental authorisation applications processed within legislated time frames	
	Annual SDF review for 2020 together with IDP	a) Signed register for consultation b) Finalised SDF document c) Council resolution for adoption of SDF	SDF review for 2020 approved together with IDP for 2020/2021 by 30 June 2020	SDF gap analysis	Target met. Gap analysis as per DMS 1369281.		Report on progress with implementation plan	Target met as per progress report on DMS 1388199.		Report on consultation process Report on progress with implementation plan	Target met. The Third Review (draft) of the uMhlathuze SDF for 2017/2018 to 2021/2022 was noted by Council on 26 March 2020 as per RPT 168778. The draft report is as per DMS 1399829.		Review 2020/2021 SDF together with the IDP	
2.1.3 6.1.1	Co-ordinating Climate Change Action Plan within the organization by 30 June 2020	(Q1) d) Quarterly Progress reports or	framework 2. Eight Green Team meetings 3. Implement four stakeholder engagements on	3. Business Engagement on	Target met. Quarterly Report on Climate Change Action Plan as per RPT 167852. Green team meeting held on 6 August 2019 with notes as per DMS 1363955 and attendance register as per 1360249. Green team meeting held on 28 August 2019 with notes as per DMS 1370036 and attendance register as per 1369815. Green team meeting held on 29 August 2019 with notes as per DMS 1370038 and attendance register as per 1369816. Green City Symposium held on 26 September 2019 and attendance register as per DMS 1370895.		1. Report on the co- ordination Green Team reporting framework 2. Convene two Green Tean Meetings 3. Stakeholder Engagement on Climate Change 4. Quarterly Report to Council	Climate change Action Plan Quarterly Progress Report on RPT 168440. Z. Two Meetings were held on the following dates, with attendance and minutes recorded as follows: -23rd October 2019. Register DMS 1387165. Minutes on DMS 1387445 -11 December 2019. Register DMS 1387180. Minutes on DMS 1387446 3. The localization of the Sustainable Development Goals under the auspices of the Urban LEDS 11 Project was held on the 5 and 6 December 2019. Concept Note: DMS 138121 Program: DMS 1388245 SDGs Localization Presentation: DMS 1382322 Attendance Registers: DMS 1388243		Meetings 3. Stakeholder Engagement on Climate Change	Targer met. 1. Climate Change Action Quarterly Progress Report on RPT 168903. 2. Green Team Meetings were held on the following dates with attendance registers and minutes recorded as follows: 3 March 2020 with Agenda on DMS 1397307, Minutes on DMS 1401446; Register on DMS 1397730; 09 March 220 on the Green Building Guideline as per Register on DMS 1400304 and draft report presented as per DMS 1398207. 3. Workshop on the Greenhouse Gas Inventory as per Attendance Register DMS 1391702; 1997073. A further engagement took place on the 10th March 2020 for the launch of the uThingo Organic Farming Inititiative at Dumisane Makhaye Village. The project responds to climate change as per DMS 1402455.		Report on the co- ordination Green Team reporting framework . Zonvene two Green Team Meetings Stakeholder Engagement on Climate Change 4. Report Greenhouse Gas Emissions to Carbon Disclosure Project by 30 June 2020. S. Quarterly Report to Council	
2.2 6.1.1.3	Finalisation of Hiuma Rural Development Framework and Preparation of a Rural Development Framework for the Matshana node	a) Council Report adopting Hluma Rural Development Framework. b) Final Rural Development Framework for Matshana	a) Finalisation and adoption of Hluma Rural Development Framework b) Finalised Rural Development Framework for Matshana	a) Final Draft of Hluma Rural Development Framework b) Matshana: Finalisation of appointment	Target partially met. Status Quo and draft Contextual Approach for Hluma as per DMS 1370128. Amended programme for Hluma as per DMS 1371172. Appointment for Matshana (Phase 4) not yet finalised.		a) Submission of Hluma Rural Development Framework for adoption. b) Matshana: Inception Report	Target partially met. Preparation of Framework Plan underway and requires community engagement to finalise. Challenges with consultation reported as per DMS 1387429. Draft Framework Plan map as per DMS 1388361.	Challenges with consultation reported as per DMS 1387429 for submission to Office of the Speaker. Project programme has been updated as per DMS 1388339 but may change once dates for community consultation process have been determined. Memorandum to SCM for guidance on service provider appointment for Phase 4 as nor DMS 1388208.	Development Framework	Target not met. Delays were experienced with setting up community consultation but sessions took place on 15 March 2020 and record of engagement as per DMS 1402456.	Project programme amended considering any restrictions there may be on gatherings. Amended project programme as per DMS 1402945.	Hluma Final Rural Development Framework	
Sign off by Manage	per/Head of Section:													
Date:														

	IDP	PERFORMANCE INDICATOR	UNIT OF MEASUREMENT	ANNUAL TARGET		QUARTER ENDING 30 SEPT			QUARTER ENDING 31 DEC			QUARTER ENDING 31 MARCH		QUARTER E 30 JUN	
					TARGET	ACTUAL	CORRECTIVE MEASURE	TARGET	ACTUAL	CORRECTIVE MEASURE	TARGET	ACTUAL	CORRECTIVE MEASURE	TARGET	ACTUAL
3		Human Settlements													
3.	6.1.1.3	Conduction of Housing Consumer Education Awareness	Invitations for the meetings Attendance Register	Conduction of Nine (12) Housing Consumer Education Awareness programmes by 30 Jun 2020	3 HCE Awareness Programme	The target set was 3 HCE awareness Programme and was met. The Housing Consumer Education (HCE) were conducted in three wards, RPT 167804. Notices DMS 1367148, 1367149, 1367150, 1367151 and attendance Registers 1367156, 1367157, 1367160, 1367161		3 HCE Awareness Programme	The target set was 3 HCE awareness Programme and was met. The Housing Consumer Education (HCE) were conducted in three wards, RPT 168338. Notices DMS 1375351, 1382138, 1382140 and attendance Registers 1382142, 1382143, 1382145	NA	3 HCE Awareness Programme	The target set was 3 HCE awareness Programme and was met. The Housing Consumer Education (HCE) were conducted in three wards, RPT 168865. Notices DMS 1395754, 1395755, 1395752 and attendance Registers 1400960, 1400961, 1400964		3 HCE Awareness Programme	
3.	6.1.1.3	Transfer of 240 Post-1994 Housing Stock in Dumisani Makhaye Village	Updated transfer register	Transfer of 240 Post-1994 Housing Stock in Dumisani Makhaye Village by 30 Jun 2020	60 houses transferred	The target set was not met only 21 properties were transferred. Please refer to RPT 167799 and DMS 1370008	Recovery Plan (DMS 1371506) There are 52 properties that were lodged in September and 86 awaiting rates clearance from the municipality in order to be lodged. The lists for the properties lodged (DMS 1371509) and those awaiting rates clearances (DMS 1371512), There are continuous engagements with Department of Human Settlements, Deeds Office and Conveyance to	60 houses transferred	The target was met 83 properties were transferred. Please refer to RPT 168347 and DMS 1382541.	NIA	60 houses transferred	The target set was not met only 32 properties were transferred. Please refer to RPT 168871 and DMS 1401229	The shortfall will be covered in the fourth quarter as issues which were delaying the process especiall the issuing of rates clearance has been resolved.	60 houses transferred	
3.	6.1.1.3	Transfer of 80 Post-1994 Housing Stock in Dumisani Makhaye Village	Updated transfer register	Transfer of 80 Post-1994 Housing Stock in Dumisani Makhaye Village by 30 Jun 2020	20 houses transferred	The target set was not met only 19 properties were transferred. Please refer to RPT 167802 and DMS 1369346	Recovery Plan, there are 12 properties (DMS 1371851) ready to be submitted to the Conveyancer and 14 properties (DMS 1361503) have been prepared to be submitted to DMM Corporate Services for her signature. Further	20 houses transferred	The target was not met, there were no properties transferred in this quarter. Please refer to RPT 168339	Recovery Plan, the 21 properties will be transferred early January 2020 as they were lodged with the Deeds Office, but due to early closure in December by Deeds Office, the Conveyancer was not able to transfer them. DMS 1374012 and 1371581 were properties submitted for transfers.	20 houses transferred	The target was not mel, there were only 5 properties transferred in this quarter. Please refer to RPT 168866 and DMS 1401284	The shortfall will be covered in the fourth quarter, we are working on resolving the issue of those properties not appearing on the General Plan	20 houses transferred	
3.4	6.1.1.3	Implementation of Phase 8 Dumisani Makhaye Village Housing project	a) D 6 forms	50 Housing units constructed in Dumisani Makhaye Village by 30 June 2020	0 houses	There was no target set for this quarter		0 houses	There was no target set for this quarter.		25 houses	The target deferred at Mid-year to next financial year due to the bulk infrastructure currently in progress.		25 houses	
Sign Date 4		/Head of Section: Business Support, Markets & Tourism													
4.	3.1.1	Marketing of uMhlathuze as destination on National and International ATL platforms	a) Reports b) Copy of advert c) Proof of payment d) Concept document e) Procurement plan	Marketing of uMhlathuze as destination on National and International ATL platforms through: • 3 Advertorials • 2 Trade Exhibitions • Hosting of 1 Tourism Events	Conceptualisation and logistic arrangement for the event	Draft Concept Plan has been developed. Available on DMS 1368573 Letters for sponsorship sent out (DMS 1368576, 1368577, 1366579, 1368583, 1368564, 1368590) Memo to motivate for extra funding submitted to DMM for consideration. Available on DMS 1369660		Hosting of 1 tourism event. 1 advertorial on tourism magazine	Target met. PO was awarded for the Tourism Advert. PO 451001078 is available on DIMS 1385176. Advertorial published on the website: http://www.africansafarisini co.zal/uxury/magnificent- umhathuze-consider-the-city-of-umhlathuze-as-your-playground for-your-event Sizzle City Media Tour (13-31 December 2019) SLA is available on DIMS 1373927. Report available on DIMS 1385186 Beach Festival was held on the 16th December 2019. Line Up is available on DIMS 1385301. Photographic evidence is available on DIMS 1385006	N/A	1 Exhibition at Tourism Trade Show	Meetings Africa took place from the 25th to the 28th Fabruary 2020. Full report available on RPT 168857, and Pholographic Evidence on DMS 1400563		1 Exhibitions at Tourism Trade shows 1 advertorial on tourism magazine	
4.:		Provide Agricultural Development support through entrepreneurial development, marketing services, and value adding avenues	a) Agricultural Development Plan b) Training Attendance reports	Support existing Co-operatives through training and marketing Support 10 new Co-operatives trained by 30 Jun 2020	Training of Co-operatives	Co-operatives were trained on 10-12 July 2019 and on 15-11 July 2019 in Co-operative Governance. The total number of beneficiaries is 41 and attendance registers are available on DMS 1368930 and DMS 1368931. Photographic evidence available on DMS 1369437		Marketing of Co-operatives	Target met. The Bay Farmers Market was held on the 1 st December 2019. The SLA is available on DMS 1385133, attendance register is available on DMS 1384393 and photographic evidence is available on DMS 1384391	NA	Registration of 10 Agricultural Co-operatives	Target met uMhlathuze Municipality partnered with SEDA and NDA in registering ten (10) Co-operatives. The Co-operatives certificates are on DMS 1400715		Training of 10 new Co- operatives	
		Facilitate and support SMME Development SEDA Construction Incubator Training of 100 SMME's	a) Quarterly report b) Advertisements for the recruitment c) Report on the Launch of SCI d)Attendance registers for training	Facilitation and support to SMME Development and train 100 SMME's by 30 Jun 2020	Initiate the recruitment process for Incubates Training of 25 SMME's	Advert for recruitment of incubatees was published on the local newspaper on the 28th of June 2019. Advert is on DMS 1351649. 45 SMME's were trained by Agricultural Development Agency on Financial Management. Training was on the 15-16 July 2019. Attendance register is on DMS 1369271.		Initiate recruitment process for SCI staff Training of 25 SMME's	Target met. Advert for recruitment of SCI staff was published on the local newspaper. Advert is on DINS 1385354 and DINS 1383355 29 SMME's from the taxi industry were trained by Absa Bank on financial Maragement Training on 29 - 31 October 2019 DINS 1384825.	N/A	Launch the SCI Training of 25 SMME's	SCI was not launced, target not met. Correspondence was received form NCI requesting a change in date of the launch as they were experiencing internal chalenges. The later is on NDK 400599. Target met om training off SMMEs. The Tax Education workshop was conducted on 12 February in partnership with South African Revenue Services and Agriculture Development Agency. 37 SMME's participated in the workshop. Attendance register is on DMK 1000944		Training of 25 SMME's	
4.	3.1.1.3	Facilitate Informal traders Support programmes	Attendance register	linformal traders support programmes facilitated by 30 Jun 2020	Gazetting of Informal Trading Byław Informal Trading Policy Workshop	Target Not Met: The Informal Trading By-Law served before EXCO on 31/07/19 then after served before Council on 20/03/19 RPT 165979, RPT 167562 where it was referred back in order for Councilions to be workshopped during the Councilions workshop planned for 19/09/19 DMS 1367107.Informal Trading By-Law will serve again before EXCO in October 2019. Five consultative meetings were held regarding the Informal Trading Policy and total number of 265 traders attended. Attendance register is on DMS 1367896, Photographic Evidence is on DMS 1367896, Photographic Evidence is on DMS 1367896, Photographic Evidence Trading Policy: DMS1334527 2. Draft Rental Policy: DMS 1365768 3. Draft Flee Markets Policy: DMS 1365771 4. Draft Beath Trading Policy: DMS1365769	The target was not met because when the Bylaw served at EXCO Councillors requested that they be re- worshopped and the earliest date for the workshop was 19/09/19. The Bylaw will be taken back to EXCO on 30/10/19, Council and thereafter be gazetted.	Financial Literacy Workshop Awareness Campaign on Informal Trading Bylaw	Target met. A total of Forty Four (44) Informal beach traders attended a Financial Literacy workshop held on 18 November 2019 at Empangeni Town Hall. Attendance register is on DMS 1383518 A total number of Two hundred and Fifty Four (254) Informal beach traders attended presentations on the Informal Trading By-Law which were held in various venues on the following dates 20, 21, 25 and 27 November 2019. The campaign was combined with the Environment Health education workshops. Attendance registers are on DMS1381968	N/A	Awareness Campaign on Informal Trading Bylaw	Target met. The By-Law workshop was held on 11 March 2020. The alterdance Register is on DMS 1399212. Photographic Evidance is on DMS 1399703		Financial Literacy Workshop Awareness Campaign on Informal Trading Bylaw	

	IDP	PERFORMANCE INDICATOR	UNIT OF MEASUREMENT	ANNUAL TARGET		QUARTER ENDING 30 SEPT			QUARTER ENDING 31 DEC			QUARTER ENDING 31 MARCH		QUARTER E 30 JUN	
					TARGET	ACTUAL	CORRECTIVE MEASURE	TARGET	ACTUAL	CORRECTIVE MEASURE	TARGET	ACTUAL	CORRECTIVE MEASURE	TARGET	ACTUAL
	5 3.1.5.3	Unemployed Youth reskilled	Advert for training Letter of acceptance Attendance register	80 identified unemployed Youth reskilled by 30 Jun 2020	20 unemployed Youth trained	A total number of 2 learners were trained on Welding Skill NOF Level 2. Certification on DMS 1367979 and Atteandance Register on DMS 1368068. A total number of 5 unemployed graduates were equipped with Driver's license. Copies of Valid Driver's license are on DMS 1367664 and Attaanace register on DMS 1366754. A total number of 73 unemployed community members receive training in partnership with Zikulise Community Upliftment Project on various skills such as Buisness Management Skill Baking Skill and Sewing Skill Attendance register on DMS 1365556.		20 unemployed Youth trained	Target met. A total number of 2 unemployed graduates were equipped with Driving skill, they passed and obtained code 10 Driver's locres. Attendance register is on DMS 1382616 and Copies of Driver's License are on DMS 1384512 A total number of 98 unemployed matriculates received training on Plumbing Skill NGT Level 4. Attendance Registers, Report and Photographic Evidence are on DMS 138353, DMS 1383538, DMS 1383544, DMS 1383545, DMS 1384233, DMS 1384238, DMS 1383454, DMS 1384573 A total number of 51 unemployed youth received training in partnership with Zikulise Community Upliftment Project npc. Training was on Business Management & Baking Skill. Attendance Register is on DMS 1382188 Q2 : A total number of 151 Community Members were reskilled	NA	trained	Jarget met. A total number of 99 unemployed Matriculates received training on Painting Skill NGC Level 3 Attendance Registers are on DMS 1395893,DMS 1395897,DMS 1395938 & DMS 1395929,Photographic Evidence is on DMS 1400417 A total number of 96 unemployed Matriculates received training on Waste Management Skill NDF Level 5. Attendance Registers are on DMS 1395900, DMS 1395910,DMS 1395916 & DMS 1395920,Photographic Evidence is on DMS 1400417 A total number of 79 unemployed Matriculates received training on Tiling Skill NDF Level 3. Attendance Registers are on DMS 1399202,DMS 13992102,DMS 1399212 & DMS 1399213 (DMS 1399214 DMS 1399213 & DMS 1399213 & DMS 1399213 & DMS 1399311.		20 unemployed Youth trained	
ŕ	6 3.1.5.3	Number of jobs created through EPWP and other related programmes (Infrastructure; Environment and Culture; Social and Non State Sectors)	Proof of registration	Creation of 705 job opportunities by 30 Jun 2020 (cumulative quarterly target)	100 job opportunities created	A total number of 96 job opportunities created by Department of Human Settlement: DMS 1358992,DMS 1367147,DMS 1367450,DMS 1367086,DMS 1367089,DMS 1363800 end DMS 1363939. A total number of 92 job Opportunities created by Private Development: DMS 1367399. A total number of 92 job opportunities created through EPWP Capital Projects:DMS 1367435,DMS 1367439,DMS 1366756,DMS 1367397,DMS 1367402,DMS 1363477 & DMS 13666756,DMS 1367397,DMS 1367402,DMS 1363477 & DMS 1366691. A total number of 159 job opportunities created through EPWP IG Grant funded by Department of Public Works: DMS 1367641. Q1 Statistics on DMS 1349393		200 job opportunities created	Target met. Q2 Statistics Report on DMS 1387823 A total number of 75 Job opportunities created through EPWP Capital Projects: DMS 1377401,DMS 1382183,DMS 1384646,DMS 1377986 & DMS 1377474 A total number of 186 work opportunities created through IG Grant Funding by Department of Public Works: DMS 1381881 & DMS 1381882 A total number of 92 work opportunities created by Department of Human Settlement : DMS 1382285,DMS 1383862 & DMS 1382307 Q2 : A total number of 352 job opportunities were created for the quarter.	NA	550 job opportunities created	A total number of 35 Job Opportunities created through EPWP Capital Projects : DMS 1398773,DMS1398749,DMS 1398745,DMS 1398508,DMS 139400,DMS 1397101 & DMS 1399903 A total number of 180 Work Opportunities created through IG Grant Funding by Department of Public Works:DMS 1397278 A DMS 1397282 A total number of 69 Work Opportunities created by Department of Human Settlement:DMS1397100,DMS 1392684 & DMS 1392656.A total number of 131 Work Opportunities created by the Industrial Development Zone : DMS 1398993 & DMS 1398995		705 job opportunities created	
Sig Dat	off by Manage	/Head of Section:	1												

IDP	PERFORMANCE INDICATOR	UNIT OF MEASUREMENT	ANNUAL TARGET		QUARTER ENDING 30 SEPT			QUARTER ENDING 31 DEC			QUARTER ENDING 31 MARCH		QUARTER E 30 JUN	
				TARGET	ACTUAL	CORRECTIVE MEASURE	TARGET	ACTUAL	CORRECTIVE MEASURE	TARGET	ACTUAL	CORRECTIVE MEASURE	TARGET	ACTUAL
	Property Administration													
6.2.1	I.1 Preparation of a Supplementary Valuation Roll	Maintain a list of all objections reviews received and finalized Publishing of supplementary valuation	Preparation of a Supplementary Valuation Roll	95% processing of all received reviews	Only 73% of cases finalized (37 completed cases of 51 cases) DMS 1371116		95% processing of all received reviews	No reviews and objections received. Only 4 queries received, DMS 1373106, DMS 1382770; DMS 1386685 and DMS 1386694 All quiries will be attended to in January 2020 as per the attached activity plan DMS 138843	N/A	95% processing of all received reviews	100% reviews processed to be published in SV 10. DMS 1335794		95% processing of all received reviews Publish Supplementary Valuation Roll	
6.2.1	I.1 Release and make available 3 land parcels through the lease process		3 leasing agreements signed Ensure to release and make available three land parcels through the lease process by 30 June 2020	Initiate the SCM tender process for advertising of land	 Release of the following land through Council Resolution: Renewal of the Lease Agreement for the National Sea Rescue Institute for Portion of Erf 16232 Richards Bay, Meerensee; (RPT 166581) Requested for Renewal of a Lease period: MTN Mast (12477): Erf A1751, Ngwelezane; (RPT 167304) Application to Lease a Portion of Road Reserve Adjacent to Portion 7 of Erf 2296, Alumina Allee in Alton by KZN Olis; (RPT 166844) Application for Permission to Lease Portion of Erf Rem/2627 in Meerensee by Jack's Corner Ocean View Restaurant; (RPT 166766) Request for Long-Term Lease and Development Proposals for Erf J1083 Nyezane Street, eSikhaleni (RPT 164169) Release of the following land through open bid ERF 8897 Alton, Richards Bay (DMS 1343240) 		Awarding of one (1) property for leasing purpose	Signing of the following Lease Agreements: Bencon Projects DMS 1341126, Leomat DMS 1318887. The following tenders were cancelled: ICC Pm.83 of Rem/5333 Rpt 167749, Warehouse and Industrial Workshops Erf 8897 Rpt 167965; Sand Olives Erf 14976 Rpt 167964	NA	Initiate the SCM tender process for advertising of land	The following tender specificiateion are completed for readvertisement: ERF 8897 Alton, Richards Bay (DMS 1402520) - ERF 14976 Sand Olives, Arboretum (DMS 1402522)		Awarding of two properties for leasing purpose	
off by Man	nager/Head of Section:													
	Strategically Manage the City Development Department													
1.1.	7 Coordination and implementation of Auditor General (AG) findings action plans to ensure an unqualified audit report(excluding activities requiring budget)	a) Auditor General (AG) findings contained on the AG action plan	100% resolution of Auditor General (AG) findings contained on the AG action plan due within the area of responsibility of the CD department by 30 Jun 2020	Finalise 2016/2017 carried over Auditor General (AG) matters contained on the AG action plan	There were no audit findings during this quarter. Audit matters that were carried over from the previous financial year were attended to. A meeting with the Auditors took place and the following matters that were raised were attended to accordingly: Blank fields in the actual achievements fields in Component 3 of SDBIP - 02 & 03 2. Insufficient evidence provided for building plans register - 02 & 03. 3. 03 - Marketing od uMhkathuze as a Tourist destination. The finding was that certain unit of measures and targets are not good performance indicators. 4. 0.3 No corrective action taken for the transfer of 60 Post-1984 Housing Stock in Dumisani Makhaye Village by 30 June 2019.		40% resolution of Auditor General (AG) findings contained on the AG action plan	There were no Audit findings in this Quarter.	NA	80% resolution of Auditor General (AG) findings contained on the AG action plan	There are no specific findings relation to the department in the Action Plan for the audit report and management report for the year ended 30 June 2019. However, all internal audit matters are attended to as and when they arise.		100% resolution of Auditor General (AG) findings contained on the AG action plan	
5.2.	1 % Capital expenditure of approved projects co-ordinated and facilitated by Project Steering Committee	Spending report per quarter	95% Capital expenditure of approved projects co-ordinated and facilitated by Project Steering Committee by 30 June 2020	15% spending	9% Expenditure, please see DMS1370773		40% spending	2% Expenditure as per Component 5 of the SDBIP, please see DMS1388511		75% spending	26% Expenditure as per Component 5 of the SDBIP, please see DMS1402639		95% spending	
1.1.4	4 % processing of issues emanating from Operation Sukuma Sakhe structures affecting the City Development Department	DMM responses	100% processing of issues emanating from Operation Sukuma Sakhe structures affecting the City Development Department up to 30 June 2020	100% processing of issues	The report RPT 167803 on the intervention to OSS cases		100% processing of issues	Target met. 49 Units were completed and handed over to the beneficiaries during this quarter. Please refer to RPT168337 and DMS1386992.	N/A	100% processing of issues	The report RPT 168867 on the intervention to OSS cases		100% processing of issues	
1.1.	.1 Managing the operational risks of the City Development up to 30 June 2020		Quarterly updated and signed off CD department operational risk registers	Quarterly updated and signed off CD department operational risk registers for review by CRO.	Strategic Risk Document for Q1 2019/2020 is available on DMS 1368308.		Quarterly updated and signed off CD department operational risk registers for review by CRO.	DMS991738.	N/A	Quarterly updated and signed off CD department operational risk registers for review by CRO.	Strategic Risk Document for Q3 2019/2020 is available on DMS		Quarterly updated and signed off CD department operational risk registers for review by CRO.	
1.1.	3 Implementation of Batho Pele Programme of action for the City Development Department(CD) 2019/2020		80% Implementation of Batho Pele programme of action for CD by 30 Jun 2020	Finalize Batho Pele programme of action rollout plan for CD.	The action plan continues to inform the department's interactions with both internal and external stakeholders (Agenda on DMS 1367762and Minutes on DMS 1370768). The reviewed land use scheme will be published on both the Municipality's Facebook page and website. Th public will be specifically sensitised on the process to amend the GVR for safety and security reasons with officials visiting their homes. The department participates in the IDP roadshows publicising the Human Settlements Plan and Spatial Development Framework.		40% Implementation	The Batho Pele action plan continues to inform the department's interaction with its clients (both internal and external stakeholders). There are talks with departmental staff during the monthly departmental meetings (Agenda on DMS1376395 and Minutes DMS1382739). Furthermore, Batho Pele Principles were circulated and posted in accessible places within the department to ensure that the public is fully aware of the manner of conduct to be expected from municipal officials (DMS1371054).	NA	60% Implementation	Batho Pele Principles were circulated and posted in accessible places within the department to ensure that the public is fully aware of the manner of conduct to be expected from municipal officials.		80% Implementation	
off by DMM	W:	L												
ntic, and I	information and documents referenced in as evidence for the ach have discussed the submitted information with all relevant Manag Audit upon request by the Internal Auditors.													
d by the D	DMM:													

DEPARTMENT OF THE DEPUTY MUNICIPAL MANAGER CORPORATE SERVICES

					COMPONENT 3 - QUARTERLY PROJEC				1012					
IDP	PERFORMANCE INDICATOR	UNIT OF MEASUREMENT	ANNUAL TARGET		QUARTER ENDING 30 SEPT			QUARTER ENDING 31 DEC			QUARTER ENDING 31 MARCH		QUARTER ENI 30 JUNE	
				TARGET	ACTUAL	CORRECTIVE MEASURE	TARGET	ACTUAL	CORRECTIVE MEASURE	TARGET	ACTUAL	CORRECTIVE MEASURE	TARGET	ACTUAL
	Secretariat Services													1
			Scheduling of 20 EXCO meetings	Scheduling of 6 EXCO meetings	Target Met X 31/07 - RPT 167386 / 167388 (Conf) 14/08 - RPT 167520 / 167520 (Conf) 28/08 - RPT 167580 / 16761 (Conf) 11/09 - RPT 167683 / 167711 (Conf) 25/09 - RPT 167751 Target exceeded		Scheduling of 4 EXCO meetings	Target not met 31 October 2019 - Minutes RPT 167995 20 November 2019 - Minutes RPT 168175 4 December 2019 - Minutes RPT168272			Target Achieved and exceeded: 22 January – RPT 168525/168526 29 January – RPT 168894/168896 (C) 26 February – RPT 168712/168711 (C) 11 March – RPT 168780/168765 ©	N/A	Scheduling of 6 EXCO meetings	
1.1.1.1	employees per quarter	Maintain a list of all meetings held for financial year as per approved list by Council File copies of agendas and items attached or referenced on a control sheet on the POE file	Scheduling of 12 Council meetings	Scheduling of 3 Council meeting	Target Met X 31/07 - RPT 167390 / 167392 (Conf) / 167415 (Conf) 28/08 - RPT 167582 / 167617 (Conf) 25/09 - RPT 167753 / 167755 (Conf) 10/07 - RPT 167289 Target exceeded		Scheduling of 3 Council meeting	Target Met 31 October 2019- Minutes RPT167996 20 November 2019 - Minutes RPT 168177 4 December 2019 - Minutes RPT 168274 One special Council meeting held			Target Achieved and exceeded: 29 January – RPT 168579/168570(C) 26 February – RPT 168714/168730 (C) S/C 22 January – RPT 168/528168530 (C) S/C 26 March – RPT 168/528168530 (C) Target exceeded	NA	Scheduling of 3 Council meeting	
1.1.1.1	-	Maintain a list of all meetings held for financial year as per approved list for MPAC File copies of agendas and items attached or referenced on a control sheet on the POE file	Scheduling of 12 MPAC meetings	Scheduling of 3 MPAC meetings	Target Not met X 20/08 - RPT 167562		Scheduling of 3 MPAC meetings	Target not met 1 Meeting 16 October 2019 - Agenda on RPT 167961		Scheduling of 3 MPAC meetings	Target not met: RPT NUMBER 27 February – RPT 168654	MPAC chairperson to be notified that monthly meetings must be convened	Scheduling of 3 MPAC meetings	
1.1.1.1		Maintain a list of all meetings held for financial year as per approved list for Portfolio Committees File copies of agendas and items attached or referenced on a control sheet on the POE file	Scheduling of 50 Portfolio meetings	Scheduling of 15 Portfolio meetings	Target Met X : Financial Services RPT 167409, RPT 167743: Corporate Services 16736/167376 167455/167457 167650 Community Services 167363 1673535 Infrastructure 167486, 167675 Electrical & Energy Services 167374, 167738 City Development 167673		Scheduling of 10 Portfolio meetings	Target Met 11 Section 80 Committee meetings held 19 Section 79 & other Committees held Refer to report on RPT 167918 for detail		Scheduling of 10 Portfolio meetings	Target Exceeded : (RPT Numbers for POE) Financial Services 22/1-168523 25/2-168575 Corporate Services 27/2-168718/168720 Community Services 27/2-16863 Infrastructure Services 18/2-168648 17/3 - 168784 Electrical & Energy Services 11/2-168639 4/3-168759 City Development 18/2-168681 18/3-168818	NA	Scheduling of 15 Portfolio meetings	
1.1.1.1		Maintain a list of all meetings held for financial year as per approved list for Bid Committees File copies of agendas and items attached or referenced on a control sheet on the POE file	Scheduling of 48 Bid Committee meetings	Scheduling of 12 Bid Committee meetings	Target Met X : 47 Bid Committee meetings held Target exceeded: Bid Spec 167253 167540 167769 : Bid Eval 167201 167346 16730 167396 167333 167449 167333 167546 167533 167552 167598 167755 167789 : Bid Adj 167736 167715 167789 : Bid Adj 167331 167307 167381 167406 167420 167482 167581 167584 167584		Scheduling of 12 Bid Committee meetings	Target Met and exceeded 49 Bid Committee meetings held Refer to report on RPT 167918 for detail		Scheduling of 12 Bid Committee meetings	Target Exceeded 48 Bid Committee meetings held Target exceeded. Bid Spec RPT NUMBERS 168725, 168768, 168836, 168892 Bid Fuel RPT NUMBERS 168633, 168670, 168668, 168699 168749, 168762, 168794, 168796 168633, 168670, 168666, 168699 168749, 168762, 168794, 168796 168633, 168672, 168794, 168591 168634, 168652, 168794, 168796 168635, 168672, 168794, 168591 168634, 168652, 168794, 168796 168633, 168652, 168796, 168796 168634, 168652, 168796, 168796 168633, 168652, 168766, 168993 168456, 168457, 168572, 168593 168456, 168457, 16857, 168593 168456, 168457, 168557, 168593 168677, 168642, 168695, 168794	N/A	Scheduling of 12 Bid Committee meetings	
2 1.2.1	Strengthen Council Oversight through training on Legislation and Policies	Quarterly report	20 Council Policies are reviewed by 30 June 2020	are reviewed	Trojley Bin replacement RPT 165592 Job Evaluation Policy - RPT 166829 Geographic Naming and Street Naming Policy - RPT 164884		Ensure that 5 Council Policies are reviewed	Still awiating info from section		Ensure that 5 Council Policies are reviewed	Target Not met 0 RPT		Ensure that 5 Council Policies are reviewed	
		Sign off by Manager/Head of Section:												ł
		Date:		1								1		i i

_									QUARTER ENDING			QUARTER ENDING		QUARTER EN	
	IDP	PERFORMANCE INDICATOR	UNIT OF MEASUREMENT	ANNUAL TARGET		QUARTER ENDING 30 SEPT			31 DEC			31 MARCH		QUARTER EN 30 JUNE	
					TARGET	ACTUAL	CORRECTIVE MEASURE	TARGET	ACTUAL	CORRECTIVE MEASURE	TARGET	ACTUAL	CORRECTIVE MEASURE	TARGET	ACTUAL
1.2	1.1.1.4	To provide a wide spectrum of advice, services and assistance on legal matters affecting the operation and activities of the Municipality	Quarterly new contracts report, copies agendas and minutes Quarterly new contracts report, copies agendas and minutes	90% of Council contracts not litigated up to 30 June 2020	90% of Council contracts not litigated	Target met: RPT 167686 Quarterly Report for Contracts No litigation as a result of Agreements not protecting Councit's interest sufficiently as the litigation on RPT 167685 emanate from other sources therefore the target has been met.		90% of Council contracts not litigated	Target met: Quarterly Reports 168421 Contracts, coneyancing and Business Licenses. Quarterly Report 168420 Litigation, no litigation as a result of Agreements not protecting Council's interest sufficiently as the litigation on RPT 168420 emanate from other sources therefore the target has been met.		90% of Council contracts not litigated	Target Met: DMS 1402818 Quarterly Report for Contracts, No litigation as a result of Agreements not protecting Council's interest sufficiently as the litigation on Dms 1402817 emanate from other sources therefore the target has been met	No corrective measure	90% of Council contracts not litigated	
			Sign off by Manager/Head of Section	:	L	11		1		I	I	1		I	
1.3.	1.1.1.4	90% functionality of Ward Committees [6 or more Ward Committee members (excluding Ward Councillor)]	A list of all meetings held File copies of agendas and minutes Attendance registers	90% of Ward committees have 6 or more Ward Committee members by 30 June 2020	90% of Ward committees have 6 or more Ward Committee	5 Target met: Details contained in RPT 167402		90% of Ward committees have 6 or more Ward Committee	Target met: Kindly refer to quaterly report RPT 168290		90% of Ward committees have 6 or more Ward Committee	Target Met: The total number of Ward Committee Meetings is 103, comprising of 3 Ward Committee Meetings per quarter which makes 102 meetings, plus one Ward Committee Meeting for Ward 22 with the Manager : Public Participation and Councillor Support, that makes a total of 103 Ward Committee Meeting. Details of meeting dates are available on DMS 168611	No corrective measure	90% of Ward committees have 6 or more Ward Committee	
1.3.	1.1.1.4	Develop and finalise Policy on Women empowerment and gender equality with terms of reference for both Men and Women forums		Develop and finalise the Policy on Women empowerment and gender equality by 30 Jun 2020	No target	No target, therefore there is no reporting		Conduct workshop on Women Empowerment and Gender Equality Draft Policy with stakeholders	Still awiating info from section		Consultation with stakeholders on Women Empowerment and Gender Equality Draft Policy	No info provided by manager		Finalise Women Empowerment and Gender Equality Policy for adoption by Council	
			Sign off by Manager/Head of Section	:											
1.4	1.14.5	An effective ICT Systems that enables efficient decision making and communication to support a sound and effective governance	Monthly report on system availability Quarterly report to Council	Effective and efficient ICT Systems continuously up to 30 Jun 2020	100% availability	Target Achieved SYSTEMS AVAILABILITY REPORT- MONTHLY ICT STEERING COMMITTEE The ICT Steering committee meets on a monthly basis to consider the reports submitted by the ICT Section on its performance including the availability of systems and projects statuses. The report also contain among others the statistics on calls logged and resolved. The following reports served at the ICT Steering Committee for Quarter 1 of the financial year 2019/2020. Quarter 1 ends on 30 September 2019. 1.11 July 2019: Agenda is contained in DMS 1354528 and Minutes in RPT 167301. The reports have also served at Corporate Services Portfolio through to Council. 2. 15 August 2019: Agenda is contained in DMS 1361407 and Minutes in RPT 167738. The reports have also served at Corporate Services Portfolio through to Council. 3. 12 September 2019: Agenda is contained in DMS 1366699 and Minutes in RPT 167730. The reports will also serve at Corporate Services Portfolio through to Council.		100% availability	Target Achieved SYSTEMS AVAILABILITY REPORT- MONTHLY ICT STEERING COMMITTEE The ICT Steering committee meets on a monthly basis to consider the report submitted by the ICT Section on its performance including the availability of systems and projects statuses. The report also contains among others the statistics on calls logged and resolved. The following reports served at the ICT Steering Committee for Quarter 2 of the financial year 2019/2020. Quarter 2 ended on 31 December 2019. As per the reports listed below, the availability of systems was maintained 100%. 1. 24 October 2019: Agenda is contained in DMS 1374323 and Minutes in RPT 168023. The reports have also been noted by Council. 2. 21 November 2019: Agenda is contained in DMS 1379859 and Minutes in RPT 168238. The reports have also been noted by Council. 3. December 2019: There are no ICT Steering Committee meetings held in the month of December as per the approved ICT Steering Committee Terms of Reference contained in DMS 749507.		100% availability	Target Achieved SYSTEMS AVAILABILITY REPORT- MONTHLY ICT STEERING COMMITTEE The ICT Steering committee meets on a monthly basis to consider the reports submitted by the ICT Section on its performance including the availability of systems and projects statuses. The report also contains among others the statistics on calls logged and resolved. The following reports served at the ICT Steering Committee for Quarter 3 of the financial year 2019/2020. Quarter 3 ended on 31 March 2020. As per the reports listed below, the availability of systems was maintained 100%. 1. 30 January 2020: Meeting postponed due to a clash with other special meetings scheduled for consideration of Adjustment Budget. The agenda items for January 2020 meeting were added on the agenda pack DMS 1393315 for the February 2020 meeting that was held on 17 February 2020. For the month of January 2020, systems availability was maintained at 100%. 2. 17 February 2020: Agenda is contained in DMS 1393315 and Minutes INPT 168646. The reports will serve at Council for noting once the Council meetings resume after the national lockdown. For the month of February 2020, the systems availability was maintained at 100%. 3. 23 March 2020: Agenda is contained in DMS 1400469 and Minutes INPT 168856. The reports will serve at Council for noting once the Council meetings resume after the national lockdown. For the month of March 2020, the systems availability was maintained at 100%.	No corrective measure	100% availability	

IDF	DP PERFORMANCE INDICATOR	UNIT OF MEASUREMENT	ANNUAL TARGET		20 0007			24 050			QUARTER ENDING 31 MARCH		30 JUNE	NDING
				TARGET	30 SEPT ACTUAL	CORRECTIVE	TARGET	31 DEC ACTUAL	CORRECTIVE MEASURE	TARGET	ACTUAL	CORRECTIVE MEASURE	TARGET	ACTUAL
1.1.4	1.4.5	Capital spending evidence	100% completed projects		Partially Achieved	MEASURE		Partially Achieved		75% spending on all Capital			100% spending on all Capital	
				projects	1. 4.2% spending achieved. Payment of R 363 976,38		projects	The following amounts were committed through the issuing of		projects			projects	
					was made in respect of Internal CCTV Camera Tender 8/2/1/UMH368-18/19. The 4.2% is calculated at R 9 051			official purchase orders to the service providers:						
					000.00 available ICT capital budget. The R 9 051 000			1. R 1 265 358.00 for the Emergency Services System						
					excludes the SAP ERP System Retention funds that will only be released once the uMSAP project is successfully			Implementation. Purchase order PO4593000038 was issued to the vendor ESRI South Africa. The project is underway,						
					completed. The SAP available funds witheld as retention this financial year 2019/2020 is R 13 964 000.			expected to be completed on 02 June 2020 as per the project plan contained in DMS 1387980.						
					2. Tenders 8/2/1/UMH550-19/20 for Supply and delivery of Cisco devices is at evaluation stage.			2. R 433 881.00 for the Disaster Management Wireless Connectivity. Purchase order PO 4593000080 was issued to						
					3. Tender 8/2/1/UMH551-19/20 Fibre Optic Cable			the vendor Wifi Tower Trading.						
					Connectivity to the TVET College in Esikhaleni is at pre			3. Tender 8/2/1/UMH550-19/20 for Supply and delivery of Cisco						
					evaluation phase.			devices was approved by the Bid Evaluation Committee and is at Bid Adjudication Committee stage.						
								4. Tender 8/2/1/UMH551-19/20 Fibre Optic Cable Connectivity						
								to the TVET College in Esikhaleni was approved by the Bid						
								Evaluation Committee and is at Bid Adjudication Committee stage.						
								5. Tender 8/2/1/UMH554-19/20: Public Wifi Phase 3 is at						
								evaluation stage.						
								Further payments and spending will reflect on the report for the						
								3rd quarter.						
	[
1.1.4	1.4.5	Govenance audit issues resolved	Govenance audit issues resolved	3 ICT committee meetings	Target Achieved		3 ICT committee meetings	Target Achieved		3 ICT committee meetings	Partially Achieved (44% spending)	No corrective measure	3 ICT committee meetings	
					3 X MONTHLY ICT STEERING COMMITTEE			3 X MONTHLY ICT STEERING COMMITTEE			The following amounts were committed through the issuing of official purchase orders to the service providers after the			
					The ICT Section submits monthly reports to the ICT			The ICT Section submits monthly reports to the ICT Steering			tenders were awarded, however further processes such as			
					Steering Committee for consideration. The monthly report contains the performance statistics and			Committee for consideration. The monthly report contains the performance statistics and achievements for the reporting			deliveries of equipment were halted due to the national lockdown. The spending therefore is standing at 44%:			
					achievements for the reporting period, including ICT calls logged and resolved, project statuses, systems			period, including ICT calls logged and resolved, project statuses, systems availability, server capacity etc. The ICT			1. R 1 265 358.00 for the Emergency Services System			
					availability, server capacity etc. The ICT Steering			Steering Committee as a body entrusted with exercising			Implementation. Purchase order PO4593000038 was			
					Committee as a body entrusted with exercising oversight over the ICT Section is therefore enabled and			oversight over the ICT Section is therefore enabled and empowered to assess the performance of the section. The			issued to the vendor ESRI South Africa. The project is underway, expected to be completed on 02 June 2020 as			
					empowered to assess the performance of the section. The reporting is in line with the requirements of Principle			reporting is in line with the requirements of Principle 12 of King IV. The reports are automatically escalated to the Corporate			per the project plan contained in DMS 1387980.			
					12 of King IV. The reports are automatically escalated to			Services Portfolio Committee, EXCO and Council. Additional			3. Tender 8/2/1/UMH550-19/20 for Supply and delivery of			
					the Corporate Services Portfolio Committee, EXCO and Council. Additional reports containing risk matters also			reports containing risk matters also serve at the ICT Steering Committee and automatically escalate to other committees			Cisco devices. Intention to award the contract amounting to R 1 031 048 was issued to Datacentrix Pty Ltd, however			
					serve at the ICT Steering Committee and automatically escalate to other committees including the MPAC and			including the MPAC and Audit Committee for further consideration. The following reports served at the ICT Steering			the 14 day objection period falls within the lockdown period. Once the lockdown is lifted, further processes will resume.			
					Audit Committee for further consideration. The following reports served at the ICT Steering Committee during the			Committee during the 2nd quarter of the financial year 2019/2020. The 2nd Quarter ended on 31 December 2019:						
					1st quarter of the financial year 2019/2020. The 1st						 Tender 8/2/1/UMH551-19/20 Fibre Optic Cable Connectivity to the TVET College in Esikhaleni. The letter of 			
					Quarter ended on 30 September 2019:			1. 24 October 2019: Agenda is contained in DMS 1374323 and Minutes in RPT 168023. The reports have also been noted by			intention to award was sent to Kuyenzeka Solutions however the 14 day objection period falls within the			
					1. 11 July 2019: Agenda is contained in DMS 1354528			Council.			lockdown period. Once the lockdown is lifted, further			
					and Minutes in RPT 167301. The reports have also served at Corporate Services Portfolio through to			2. 21 November 2019: Agenda is contained in DMS 1379859			processes will resume.			
					Council.			and Minutes in RPT 168238. The reports have also been noted by Council.			5. Tender 8/2/1/UMH554-19/20: Public Wifi Phase 3. The ntention to award letter for R 2 027 726 was sent to			
					2. 15 August 2019: Agenda is contained in DMS 1361407 and Minutes in RPT 167538. The reports have			3. December 2019: There are no ICT Steering Committee			Datacentrix Pty Ltd however an objection has been received during the lockdown period and is receiving attention by the			
					also served at Corporate Services Portfolio through to			meetings held in the month of December as per the approved			Legal Section working together with the Supply Chain			
					Council.			ICT Steering Committee Terms of Reference contained in DMS 749507.			Management and ICT Section.			
					3. 12 September 2019: Agenda is contained in DMS 1366609 and Minutes in RPT 167730. The reports will						Further payments and spending will reflect on the report for the Ard quarter			
		Sign off by Manager/Head of Section:												
		Date:												
1.6 1.1.2			Implementation of a pilot electronic records		Target achievedCouncil on 5 December 2018 approved			Target Met: Numerous meetings taken place with service	1		Target achieved: The Promotion of Access to Information	No corrective measure	Establishment of pilot	
	Archives and Records Service of South Africa Act (Act		documents management system by 30 Jun 2020	ERDMS	the implementation of the Electronic Document Records Management System (ERDMS) module using the Micro		work of ERDMS- (dependent on approval in target 1)	provider and procedure on handling incoming mail and registry procedure manual updated accordingly-file plan loaded and		ie ERDMS(dependent on approval in target 1)	Manual was duly completed and is contained under DMS 1391688. The Section 15 Report was submitted for		system(dependent on approval in target 1)	
	Archives and Records Service Act No 8 of 2011,	Updated Manual, Section 15 and Section 32 Report			Focus Vibe Platform. Procedures are in place to finalise			Vibe test platform created		Updating of Information Manual	publication in Government Gazette on 27 February 2020- DMS numbers 1395003 /1395003 and purchase order		Compilation of Section 32 Report and submission to	
	Promotion of Access to Information Act 2 of 2000	32 кероп			the scope of work. Cognisance needs to be taken into account that EDRMS system can only be implemented					Report	450002580 refer.		Human Rights Commission	
					after finalisation and successful implementation of SAP						The lockdown and quarantine procedures have delayed the			
											implementation of the test environment for ERDMS.			
							l		ļ	<u> </u>	<u> </u>	<u> </u>	<u> </u>	ļ
		Sign off by Manager/Head of Section:												
		Date:												
	Risk Governance													
2														

	IDP	PERFORMANCE INDICATOR	UNIT OF MEASUREMENT	ANNUAL TARGET		QUARTER ENDING			QUARTER ENDING			QUARTER ENDING		QUARTER EN	
-					TARGET	30 SEPT ACTUAL	CORRECTIVE	TARGET	31 DEC ACTUAL	CORRECTIVE MEASURE	TARGET	31 MARCH ACTUAL	CORRECTIVE MEASURE	30 JUNE TARGET	ACTUAL
2.1	1.1.1	 A Ensure facilitation of review of Municipal by-laws annually 	Agenda of meeting Minutes of the meeting Signed attendance register	100% facilitation of review of Municipal by-laws annually by 30 Jun 2020		A councillor workshop was held on 19 September 2019 at which time the following bylaws were workshopped before being referred to the bylaws commitee, namely: The Water Services Bylaw, the Informal Trading Bylaw & the Standing Orders Bylaw	MEASURE	1 By-laws committee meeting	Target met: 1 By-Laws meeting was held on 15 October 2019		1 By-laws committee meeting	Target not met: none - target not met. Section 4 meetings 1 held on 12 March 2020		1 By-laws committee meeting	
			Sign off by Manager/Head of Section: Date:												
2.2.	1.1.1	 Ensure compliance with Occupational Health and Safety Act (OHS) and Compensation for Occupational Injuries and Diseases Act (COIDA) 	a) Quarterly report b) Incident register c) Attendance register and Agenda	60% compliance with OHS Act by 30 June 2020 in terms of report, record, investigate and close-up	60% compliance with OHS Act	Target partially met: Refresher training on updating incidents on Hsec and recording of incident of management on SAP-EHS (new system).		60% compliance with OHS Act	Still awiating info from section		60% compliance with OHS Act	No info provided for this target by manager		60% compliance with OHS Act	
2.2.:	1.1.1	1.5 Contractor Management in terms of Construction regulations under OHS Act	a) Agenda and Signed attendance register	2 contractor management briefing/workshop sessions on OHS requirements up to 30 Jun 2020	No target	No larget, therefore there is no reporting		1 contractor management briefing/workshop	Target Met: 1 Contractor Management Briefing/ Workshop was conducted on 18 November 2019. Attendance register is available on DMS 1366298		No target	NA		1 contractor management briefing/workshop	
	1		Sign off by Manager/Head of Section: Date:										•		
2.3	4.1.1	.3 Implementation of EAP programs that promote and support health and well-being of employees up to 30 Jun 2020		Implementation of EAP programs that promote and support health and well-being of employees up to 30 Jun 2020		Target met: Men's Health and Wellness (Imbizo) was held on the 30 July 2019. DMS 1371039 Cancer Awareness Campaign was held on the 12 September 2019. DMS 1371029 Continuous Trauma Management Training RPT 167883		1 EAP Wellness day (2 clusters) 1 EAP programme (Continuous Trauma Management) Review of the EAP Policy	Target met: The EAP Wellness day was held on 17 & 18 October 2019 Attendance Register is contained in DMS XXX Continuous Trauma Programme was held on 21 November 2019 Attendance Register is contained in DMS 1387976		1 EAP Needs survey 1 programme (TB Awareness)	Target Met: In this quarter, Jan-March 2020, two (2) EAP programmes were successfully conducted (Healthy Lifestyl and Cancer Awareness and Continuous Trauma Management training for traffic Officers and Firefightens). The Healthy Lifestyle and Cancer Awareness programme was conducted at all Council depots from 10-2 February 2020 and the number of attendees was 326. The training of Traffic Officers and Firefightens was conducted at the Premier Hotel on 05 March 2020 and the number of attendees was 26. Please refer to the following DMS numbers for attendance registers for quarter three (3) programmes. 1. Continuous Trauma Management training - 1402815 2. Healthy Lifestyle and Cancer Awareness - 1402816	e 7	1 EAP programme (Drugs and Awareness Program)	
			Sign off by Manager/Head of Section: Date:												
3		Institutional Development (Human resources)										Target met: 26.24% DMS 1370532	No corrective measure		
		.2 Reduction of Vacancy rate	Copy of Employment Equity Plan Letter of appointments	Filling 80% of funded critical vacancies by 30 Jun 2020.	5% of funded critical vacancies	Target met: 29.22% achieved. DMS 1370532			Target remained unchanged – 29,22% achieved (DMS 1370532) Whilst there were positions filled, equally there was a high number of neople avited the corranisation due to retrament		25% of funded critical vacancies	Target met: 26.24% DMS 1370532	No corrective measure	30% of funded critical vacancies	
3.1.2	4.1.1	 Number of people from employment equity target groups employed in the 3-highest levels of management in- compliance with approved equity-plan Number of women employed by the municipality (Number of new appointments) Ref. T 4.1 	 ⇒ a) Copy of Employment Equity Plan b) Letter of appointments 	5 people employed in the highest levels as per- Employment Equity Plan (Level 19-23) up to 30- Jun 2019. 20 women employed up to 30 June 2020	4 person appointed 5 person appointed	Target met: Chief Financial Officer was appointed. DMS 1370528 Target met 13 women were appointed during the quarter		4-person appointed 5 person appointed	number of nanola oxited the nonsolicition due to rationment Target not met – shortlisting for positions at level 19 have been concluded, it is envisaged that these Managers will start on 1. March 2020. Advert (DMS No.) Target met 5 women were appointed during the quarter		1 person appointed	Target met: 22 women employed-DMS-1370532	No corrective measure	2-persons appointed 1 person appointed	
3,1,3	4,1,2	2 Number of Youth employed by the municipality (Number of new appointments) Ref. T 4.2	a) Copy of Employment Equity Plan b) Letter of appointments	40 Youth employed up to 30 June 2020	10 youth appointed	24 Youth appointed in the quarter		10 youth appointed		Although the target is not met, but quarter on was over achieved and the annual target will be achieved	4 youth appointed	Target Exceeded: 35 Youth Employed DMS 1402828	No corrective measure	5 youth appointed	
3.1.4	4.1.1	2 Creation of an enabling environment for people with disability- Disability related programmes (workshops/awareness campaigns) Redefined indicator Ref. T 4.3	a) Copy of awareness programmes b) Attendance registers	2 awareness programmes for people with disability conducted by 30 Jun 2020	No target	No target		1 awareness programme	Target Met – Training was conducted for employees with disabilities and a handower of certificates ceremony was held in August 2019 – DMS 1363450		No target 1 awareness programme	Target not met, RFQ was completed but not finalised due to the lockdown	The corrective measure provided was, It will be facilitated after the National lockdown.	1 awareness programme	

IDP	PERFORMANCE INDICATOR	UNIT OF MEASUREMENT	ANNUAL TARGET		QUARTER ENDING			QUARTER ENDING			QUARTER ENDING		QUARTER END	ING
IDP	PERFORMANCE INDICATOR		ANNUAL IAKGEI		30 SEPT	CORRECTIVE		31 DEC			31 MARCH		30 JUNE	
			10115	TARGET	ACTUAL	MEASURE	TARGET	ACTUAL	CORRECTIVE MEASURE	TARGET	ACTUAL	CORRECTIVE MEASURE	TARGET	ACTUAL
3.2.1 4.1.1.5	Maintain good working relationships among workers, organised labour and managers up to 30 Jun 2020.	Copy of monthly agenda and minutes of the LLF meetings Attendance register for training provided Programme and report on the programme held	10 LLF meetings	3 LLF meetings	Target not met: July, August and September months, the meetings were scheduled but could not proceed due to quorum caused by non attendance of stakeholders. There is only one Agenda DMS 1365396, that was supposed to be discussed in July and it was then rolled over to the months thereafter.		2 LLF meetings	Target partially met. Two meetings were scheduled but only one LLF meeting held in this quarter due to quorum caused by non attendance of stakeholders. The meeting was held on 1. 27 November 2019: Agenda RPT: 168264 and Minutes: RPT: 168446.		2 LLF meetings	Target was partially met: only one meeting was held on 27 Febraury 2020. Agenda DMS	No corrective measure was given by Management	3 LLF meetings	
3.2.2 4.1.1.5	-	Attendance register Copy of training material	4 Labour Relations Training sessions	LLF members training, 1 Relationship building session	Target met: 1 relationship buidling session for Fleet management was held on the 16 July 2019. DMS 1371109.		1 Supervisory training	Target met: One (1)Training was held on 04 December 2019: Shop Stewards and Management Training (DMS 1386289)		1 Shop steward training		No corrective measure was given by Management	1 Conflict Management training	
3.3.1 4.1.1	Provision of opportunities for employees to enhance their capacity through training and development interventions up to 30 Jun 2020.		Rolling out of training according to the Workplace Skills Plan and budget allocations up to 30 Jun 2020	Rolling out of training according to budget allocations. Submit quarterly report	Target Met: The Training and Development Quarterly Report is contained in RPT 167592. All training interventions for Councillors and officials are contained in this Report		Rolling out of training according to budget allocations. Submit quarterly report	Target Met: The Training and Development Quarterly Report is contained in RPT 168301. All training interventions for Councillors and officials are contained in this Report.		Rolling out of training according to budget allocations. Submit quarterly report	Target Met: The Training and Development Quarterly Report is contained in RPT 168907. All training interventions for Councillors and officials are contained in this Report.	N/A	Submit Workplace Skills Plan to LGSETA 30 April Rolling out of training according to budget allocations. Ensure submission of quarterly report	
3.3.2 5.2.1.7	% of Budget Spent on Workplace Skills Plan up to 30 Jun 2020	Copy of report Invoices for training sessions	95% Annual Budget Spent on Workplace Skills Plan by 30 Jun 2020.	25% Spend against annual budget	Target Met: 38.47% Spent against annual budget		50% Spend against annual budget	Target Met: 65.98% Spent against annual budget		75% Spend against annual budget	Target partially Met: 55% Spent against annual budget	Delay in spending due to the National Lock down as well as having to advertise for Councillors Training - to be completed in the following quarter. Request for quotations for training had to also be put on hold.		
3.3.3 5.2.1.7	% Operating Budget spent on implementing Workplace Skills Plan	Copy of report SARS EMP 201 forms	Ensure 0.8% of the Municipal Operating Budget	0.8% of Quarterly Payroll budget spent	Target Met: 1% of Quarterly Payroll budget spent		0.8% of Quarterly Payroll budge spent	Target Met: 1% of Quarterly Payroll budget spe		0.8% of Quarterly Payroll budge spent	Target Met: 1% of Quarterly Payroll budget spent	N/A	0.8% of Quarterly Payroll budget spent	
3.4 1.1.2.1	Oversee the development and phased implementation of an Individual Performance Appraisal System to enhance employee productivity		17 Signed performance scorecards by 31 Aug 2019 and quarterly review for managers in the Corporate Services Department.	17 Signed performance scorecards for level 22, 19 all Managers reporting direct to HOS	Target met: Waiting for the SAP implementations to have online targets. DMS 1346885.		First quarter review	Target not met – Meetings are scheduled for 20 January to 30 January 2020.		Second quarter review	Target partially met and meetings were distructed due to National Lockdown	Meetings will be done after the lockdown.	Third quarter review	
3.5 4.1.1.6	Ensure Annual review of the organisation structure by 30 June 2020	Proof of amendment/ implementation of Council resolutions Quarterly report	Ensure Annual review of the organisation structure by 30 June 2020	Signed Job descriptions for all posts in the organisational structure	Target met: Waiting for the SAP implementations to have online targets. DMS 1346885.		Change Management training to Managers	Target not met: Quarterly report RPT 168468.Due to organisational review (RPT 165156), no change management training was done. It will be re-scheduled for the next quarter		Consultation with relevant stakeholders on Job Evaluation and Municipal Grading	Target met: Quarterly report will be drafted and submitted to the next CS Portfolio Committee meeting. Job descriptions completed, evaluated by JEU and submitted to PAC. DMS 1402705 and DMS 1402706. Provisional Outcomes Report received from Provincial Audit Committee. Report back on municipal grading DMS 1402707 and DMS 1402708.	No corrective measure	Submit annual review of Organisational structure to Council for Adoption	
		Sign off by Manager/Head of Section.	:				l					I		
4	Strategic Departmental Management													
4.1 1.1.3	Implementation of Batho Pele Programme of action for the Corporates Services Department(CS) 2019/2020	Copy of finalized Batho Pele programme of action rollout plan for CS Quarterly progress on 2019/2020 implementation	80% Implementation of Batho Pele programme of action for CS by 30 Jun 2020	Finalize Batho Pele programme of action rollout plan for CS			40% Implementation	Target met: Seven (7) new staff members were trained on Bathc Pele Principles in October 2019. Eleven(11) new staff members were trained on Batho Pele Principles in November 2019, Six (6) new staff members were trained on Batho Pele Principles in December 2019. A visit from the Office of the Premier took place on 19 December 2019 for a one on one Municipality		60% Implementation	Target met: 15 Newly eployeed officials were trained	No corrective measure	80% Implementation	
4.2 1.1.6.1	Adherence to Enterprise Risk Management (ERM) processes in accordance with the ERM Policy, Strategy and the Public Sector Risk Management Forum (PSRMF).		Full compliance by the CS department with the provisions of the ERM Policy, Strategy and PSRMF up to 30 Jun 2020	Quarterly updated and signed off departmental strategic risk register Quarterly dept meeting discussions on risks identified in the register				Target met: Risk Register updated quaterly and signed off by CS DMM - Updated Risk Register is available on DMS 991738		Quarterly updated and signed of departmental strategic risk register Quarterly dept meeting discussions on risks identified in the register	Target met: Risk Register updated quaterly and signed off by CS DMM - Updated Risk Register is available on DMS 991738	No corrective measure	Quarterly updated and signed off departmental strategic risk register Quarterly dept meeting discussions on risks identified in the register	
4.3 1.1.7.2	Coordination and implementation of Auditor General (AG) findings action plans to ensure an unqualified audit report(excluding activities requiring budget) by 30 June 2020	Quarterly Internal Audit reports a) Auditor General (AG) findings contained on the AG action plan Quarterly % resolution of Auditor General (AG) findings contained on the AG action plan	100% resolution of Auditor General (AG) findings relating to the CD Department up to 30 Jun 2020	Finalise 2017/2018 carried over Auditor General (AG) matters contained on the AG action plan			40% resolution of Auditor General (AG) findings contained on the AG action plan	Still awiating info from section		80% resolution of Auditor General (AG) findings contained on the AG action plan	Target partially met: For the Corporate Services Department, there are matters in the AG Action Plan that are still in progress and pending to be completed		100% resolution of Auditor General (AG) findings contained on the AG action plan	
4.4 1.1.4	% processing of issues emanating from Operation Sukuma Sakhe structures affecting the Community Services Department by 30 June 2020	List of all issues raised DMM responses	100% processing of issues emanating from Operation Sukuma Sakhe structures affecting the Corporate Services Department up to 30 June 2020	100% processing of issues			100% processing of issues	Target met: All cases/Applicants were processed. There are 26 applications that have been approved on the Housing Subsidy System (HSS) by the Department of Human Settlement and 15 are outstanding due to outstanding documents from the applicants.		100% processing of issues	Target met: All cases/Applicants were processed. There are 238 houses that are in a planning stage that have been approved on the Housing Subsidy System (HSS) by the Department of Human Settlement and 13 are under constraction.	No corrective measure	100% processing of issues	
		Sign off by DMM Date	:	I	I		1	1	1	<u>.</u>	1	1	<u> </u>	

AF

	IDP	PERFORMANCE INDICATOR	UNIT OF MEASUREMENT	ANNUAL TARGET	QUARTER ENDING 30 SEPT			QUARTER ENDING 31 DEC			QUARTER ENDING 31 MARCH		QUARTER EN 30 JUNE	
				TARGET	ACTUAL	CORRECTIVE MEASURE	TARGET	ACTUAL	CORRECTIVE MEASURE	TARGET	ACTUAL	CORRECTIVE MEASURE	TARGET	ACTUAL
au do	entic, and I ha uments for Aud	ormation and documents referenced in as evidence fo ve discussed the submitted information with all releva it upon request by the Internal Auditors.	or the achivements of targets are nt Managers. I agree to submit all											
Sig Da	ned by the DMN	1 :												
Du														

DEPARTMENT OF THE DEPUTY MUNICIPAL MANAGER COMMUNITY SERVICES

Image: Control in the state of th					SDBIP	COMPONENT 3 - QUARTERLY PROJECT	TIONS OF SERVICE	DELIVERY TARGETS	AND PERFORMANCE INDICATORS FOR EAC	H VOTE					
V I<	IDP	PERFORMANCE INDICATOR	UNIT OF MEASUREMENT	ANNUAL TARGET											
10 10 <th< th=""><th></th><th></th><th></th><th></th><th>TARGET</th><th>ACTUAL</th><th></th><th>TARGET</th><th>ACTUAL</th><th>CORRECTIVE MEASURE</th><th>TARGET</th><th>ACTUAL</th><th>CORRECTIVE MEASURE</th><th>TARGET</th><th>ACTUAL</th></th<>					TARGET	ACTUAL		TARGET	ACTUAL	CORRECTIVE MEASURE	TARGET	ACTUAL	CORRECTIVE MEASURE	TARGET	ACTUAL
Image: Section of the section of t	1 1.1.1 3.2.1	To promote a safe road environment and law enforcement by	enforcement b) Schedule of hours spent on Patrols c) Vehicle and driver fitness exercises d) Road Safety Educational exercises e) warrant of arrest and summons		operations executed	Schedule of hours spent on speed enforcement: = 460 Hours spend on hand manual / 4824 speed camera machine Schedule hours spent on patrols: = 2580 Vehicle and driver fitness exercises: = 66 exercises Road Safety Education Exercise : = 30 Schools with 11 877 learners Warrants of Arrests and summons services	N/A		Hours spend on hand manual / 3496 speed camera machine Schedule hours spent on patrols: = 34740 Vehicle and driver fitness exercises: = 77 exercises Road Safety Education Exercise : =0 Schools with 0 learners Warrants of Arrests = 11 and summons servives			340 Hours spend on hand manual = 2 640 speed camera machine = 35100 Schedule hours spent on patrols: = 51 Vehicle and driver fitness exercises: Road Safety Education Exercise : =17 Schools with 11 203 learners 8 Warrants of Arrests			
1/2 1/2 <td>1.1.2 3.2.1</td> <td>To facilitate Motor Vehicle and Driver Licencing and Registration</td> <td>b) logged register of each customer and</td> <td></td> <td>-</td> <td>and Driver Licensing and Registration were</td> <td></td> <td></td> <td>Driver Licensing and Registration were processed during</td> <td></td> <td>100% Licencing services</td> <td>Licensing Testing and Registration received prior to the implementation of Covid-19 Safety Mesures and</td> <td></td> <td>100% Licencing services</td> <td></td>	1.1.2 3.2.1	To facilitate Motor Vehicle and Driver Licencing and Registration	b) logged register of each customer and		-	and Driver Licensing and Registration were			Driver Licensing and Registration were processed during		100% Licencing services	Licensing Testing and Registration received prior to the implementation of Covid-19 Safety Mesures and		100% Licencing services	
L Parameter Parame					1	I	1	I	I	1	1	1	II		
Image: State	2	Emergency Services	Date												
Image: Note: The second seco	2.1.1 3.22	Implementation of integrated disaster management services for the City of uMhlathuze in terms of the Disaster Management Act	plan b) Copy of Risk assessment, Risk Analysis c) Copy of report with supporting		information of the task team	An inception in the form of a presentation was done in a Disaster Management Advisory Workshop on 30 August 2019 and again on the consultation meeting user section on 13 September 2019. The presentation is on DMS 1370914 a. Copy of Risk Assessment, Risk Analyses The copy will be tabled and circulated by the 31 October 2019 b. Copy of draft Disaster Management Plan The copy will be available by 31 December 2019 c. Copy of report with supporting documentation to Council The report and a copy will be tabled to Council by 31		Analysis Risk Reduction Projects/	Presentation was done in a Disaster Management Advisory meeting on the 06 December 2019, and again the consultant met with the user section on the 25 November 2019. The minutes of the meeting are on DMS		management plan to Disaster Management Advisory Forum, Report submitted to the portfolio and the Council for	members of the advisory forum. Submission to the portfolio and the council is not yet done because while the document was in circulation comments and inputs were made for inclusion in the		No Target	
2.13 3.22 Rendering of Fie and Rescue services 0/0% of Fire Rescue 100% of Fire Rescue and of Fire Rescue and Special Services and and and and of the services 100% of Fire Rescue and of Fire Rescue of Fire Rescue	2.1.2 3.2.2	premises	Completed and signed inspection reports by officers confirming inspections Register of Fire and Rescue services	95% Fire and Rescue services up to 30 Jun 2020		522 Fire Prevention inspections were conducted during this quarter. List of premises inspected can be found on: DMS 1359400, DMS 1364937, DMS 1369721, DMS 1368003, DMS 1368004, DMS 1368005. Register of Fire Inspections completed available at Richards Bay and Empangeni Fire		services	430 Fire Prevention inspections were conducted during this quarter. List of premises inspected can be found on: DMS 1377909, DMS 1380262, DMS 1385436, DMS 1385437, DMS 1385438, DMS 1386361. Register of Fire Inspections completed available at	one of the Fire Prevention Officer's being on leave in the month of December 2019 due to excessive leave. It also be noted that one of the Fire Prevention Officer's will be retiring at the end of January 2020 and therefore the employment of a permanent Fire Prevention Officer is of utmost importance and urgency The shortfall on the Fire Inspections can be recovered by appointing additional Fire Prevention Officers. It also	95% of Fire Rescue services	were conducted during this quarter. List of premises inspected can be found on: DMS 1391450, DMS 1397027, DMS 1397008, DMS 1397009, DMS 1397010, DMS 1386361, DMS 1399678 and DMS 1399681. Register of Fire Inspections completed available at Richards Bay and Empangeni Fire		95% of Fire Rescue services	
Date:	2.1.3 3.2.2		b) Completed and signed inspection reports by officers confirming inspections c) Register of Fire and Rescue services	incidents within the municipal service standards up to 30 Jun 2020	services	reported 541 Fire, Rescue and Special Services calls received and attended to during the quarter. Records available on ESS System. Quarterly Report		services	attended to during the quarter. Records available on ESS	Fire Prevention Officer's is either on annual leave, sick leave or family responsibility leave, the target will not be met due to only one Fire Prevention Officer being able to conduct inspections.				100% of Fire Rescue services	
				:				<u> </u>							
	3	Occupational Clinic Services									1				

	IDP	PERFORMANCE INDICATOR	UNIT OF MEASUREMENT	ANNUAL TARGET		QUARTER ENDING 30 SEPT			QUARTER ENDING 31 DEC			QUAF 3
					TARGET	ACTUAL	CORRECTIVE MEASURE	TARGET	ACTUAL	CORRECTIVE MEASURE	TARGET	
3.1.1	4.1.1	Deliver an occupational health care service to employees of the municipality.	Copy of quarterly reports with supporting documentation indicating statistics of occupational health services delivered quarterly to Council with resolution	100% of Occupational Health Care Services provided to employees up to 30 Jun 2020 100% attendance to all employees visiting the clinic up to 30 June 2020	100% Occupational Health services provided	100% Occupational Health Services provided to employees during the 1st Quarter of the current financial year. (2412 employees attended to) RPT 167431		100% Occupational Health services provided	100% Health care was provided to employees visiting the clinic during the 2nd quarter RPT 167974		100% Occupational Health- services 100% attendance to all visits to the clinic. provided	100% H the clini
			Sign off by Manager/Head of Section: Date:									
4		Public Health and Pollution Control										
4.1	3.3.2	Environmental awareness, Inspections and compliance to ambient air quality standards	Records of awareness campaigns, Inspection and Ambient Air quality results	Environmental awareness, Inspections and compliance to ambient air quality standards by 30 Jun 2020 10 awareness campaigns, 80 industrial inspections	3 awareness campaigns 25 industrial inspections	awareness campaigns at Aquadene Secondary, Vondlo Primary and Nguluzana Primary School. DMS No. 1369711 25 industrial inspections conducted. DMS No. 1369708		3 awareness campaigns 15 industrial inspections	Target met 3- awareness campaigns at Madlankala Primary School, Gobandlovu Hall,Dube village. DMS No. 1387525 28 industrial inspections conducted. DMS No. 1387532		3 awareness campaigns 15 industrial inspections	3 awar Matsha clinics. 26 indu
4.2	3.3.2	Monitoring of AQ stations to ensure functionality for providing adequate data over a reporting year	Ambient Air quality results from all AQ stations	90% Air Quality validated data up to 30 June 2020	90% Air Quality validated data	96% Air Quality validated data. (Monitoring - Site visits: DMS 1369713)		90% Air Quality validated data	Target met 94% Air Quality validated data.		90% Air Quality validated data	95,8%
			Sign off by Manager/Head of Section: Date:									
5		Waste Management and Cleansing										
5.1.1	3.3.1	Promote waste minimisation, reuse, recycling and recovery of waste by maintaining recycling of 30% of total waste	Evidence of waste collected for 2018/2020 financial year with calculations to support re-cycling figures Basis of calculation with evidence of recycling	30% recycling of total waste collected quarterly up to 30 Jun 2020.	30% recycling of total waste collected in 1st quarter	Target not achieved. 28% was achieved in the quarter. Refer to report RPT167891 Recycling Quantities and Calculations on DMS1370428.		30% recycling of total waste collected in 2nd quarter	Target not achieved. 25.6% was achieved in the quarter. Refer to report RPT168436 Recycling Quantities and Calculations on DMS1387328	Target to be revised down on recyclables during mid year review to 25% due to challenges experienced with a buyback centre that previously contributed largely to the recycling rate	30% recycling of total waste collected in 3rd quarter	Target 23.53% Recycli DMS14
5.1.2	3.3.1	Delivering of an effective and efficient delivery of waste services, 7 days a week to serviced areas.	 a) List of all serviced areas b) Provide evidence of refuse removal conducted in all serviced communities 	100% effective and efficient delivery of waste services, 7 days a week to serviced areas up to 30 Jun 2020	100% of areas serviced	Target met 100% of Weekly Refuse Removal Routes Completed. July 2019 DMS1370411 August 2019 DMS1370414 September 2019 DMS1370416 (RPT167890)		100% of areas serviced	Target met 100% of Weekly Refuse Removal Routes Completed. October 2019 DMS 1386848 November 2019 DMS1386851 December 2019 DMS1386852 (RPT168437)		100% of areas serviced	Target 100% o January Februa March 2
5.1.3		Education and awareness on the impact of waste by conducting 20 educational awareness campaign	targeted Copies of communication to targeted areas Records of awareness campaigns	20 education and awareness, campaigns by 30 Jun 2020	campaigns	Target met and exceeded as 07 clean ups and awareness campaigns were completed as follows: 1. University of Zululand Mandela Day Clean Up Campaign DMS1370592 2. uMhalthuze Water Clean Up Campaign DMS1370594 3. Tertiary Institutions Recycling Launch DMS1370600 4. Nguluzane Primary School DMS1370603 5. Vondio Primary School DMS1370608 6.City of uMhalthuze Coastal Clean Up Campaign DMS1370613 7. Green City Symposium DMS1370623 Records of awareness campaigns DMS1370430			Target met and exceeded 07 clean ups and awareness campaigns were completed as follows: 1. Marine Week School Awareness DMS1386899 2. Richards Bay Garden Club Awareness DMS1387427 3. Mandiazin Coca Cola Clean Up Campaign DMS1386901 4. Taxi City Rank Awareness and Clean Up Campaign DMS1386914 5. Nseleni CWP Clean Up Campaign DMS1386902 6.Qedusizi Youth Camp Awareness DMS1386903 7. Town pool Anti-littering Campaign DMS1386904 Records of Awareness Campaigns DMS1387439	N/A		comple 1. Sigis 2. Musi 3. ABM DMS14 4. Mkh 5. Esikl DMS14 Record
5.1.4	3.3.1	Eradication of backlog of refuse removal in communities through increase access by 2000 additional households	Evidence of calculations of households	2000 additional households by 30 Jun 2020	200 additional households	Target partialy met as 198 additional households were serviced. Skips were distributed in rural communities DMS1370589 Calculation of households DMS1370431.		800 additional households	1452 additional households were serviced. Skips were distributed in rural communities DMS1386799 Calculation of households DMS1386810	N/A		commu and cle
			Sign off by Manager/Head of Section: Date:			·						
6		Sport, Recreation and Arts and Culture										
6.1.1	3.4.1.1	Implementation of mass participation recreational programmes	a) List of recreational programmes per target spread over financial year b) Copy of quarterly progress reports to Council	Implementation of 4 (four) mass participation recreational programmes by 30 Jun 2020	1 programmes	Seven programmes were presented:DMS: 1355701, Cluster 4 Golden Games, DMS: 1356051, Cluster 7 Golden Games, DMS: 1356827, Indigenous Games, DMS: 1355696: Cluster 2 Golden Games, DMS:1360118: uMhlathuze Golden Games, DMS:1367704:uMhlathuze Disability Games,DMS:13690351: KCDM Disability Games		1 programme	DMS: 1387519, KZN- DSR SALGA Games.		1 programme	The pro March : could n

RTER ENDING 31 MARCH		QUARTER 30 JU	
ACTUAL	CORRECTIVE MEASURE	TARGET	ACTUAL
Health care was provided to employees visiting in during the 3rd quarter RPT 168546		100% Occupational Health services 100% attendance to all visits to the clinic. provided	
reness campaigns at Isigisi Primary School at		3 awareness campaigns	
ustrial inspections conducted.		25 industrial inspections	
Air Quality validated data.		90% Air Quality validated data	
not achieved. // was achieved in the quarter. ling Quantities and Calculations on 402646		30% recycling of total waste collected in 4th quarter	
met of Weekly Refuse Removal Routes Completed. y 2020 DMS 1402260 ary 2020 DMS 1402262 2020 DMS 1402264		100% of areas serviced	
I met and 05 awareness campaigns were eled as follows: si Primary School DMS1402364 J Frimary School DMS1402362 A Civil Education Awareness Campaign 402358 J Obosa Primary School DMS1402361 thaleni Consumer Awareness Campaign 402359 ds of Awareness Campaigns DMS1402628		5 education and awareness, campaigns	
met as 382 additional households were d. EPWP were deployed to educate rural unities on proper waste management practices eaning the areas. Calculation of households 402459	Annual target met as 2 032 additional households have been serviced overall.	200 additional households	
ogramme was supposed to be presented on 28		1 programme	
Ogramme was supposed to be presented on 20 2020 but due to the National Lockdown, it no longer be presented.		r programme	

Image: state I	IDP	PERFORMANCE INDICATOR	UNIT OF MEASUREMENT	ANNUAL TARGET		QUARTER ENDING			QUARTER ENDING			QUARTER ENDING		QUARTER	
10 1000 1000 100 100 <	IDP		UNIT OF MEASUREMENT	ANNUAL TARGET		30 SEPT	CORRECTIVE		31 DEC	1		31 MARCH			
$ \left \int_{0}^{1} $	6.1.2 3.4.1.	Presenting of sport development programmes to the community	per target spread over financial year Copy of quarterly progress reports to			Thirteen programmes were presented: DMS: 1360833, Cluster 1 Games, DMS: 1360081: Cluster 3 Games, DMS: 1364590, Cluster 4 Games, DMS: 1362102, Cluster 7 Games, DMS: 1360737, Cluster 5 Games, DMS: 1361763, Cluster 2 Games, DMS: 1362105, Rugh Tournament, DMS: 13621164, Mayoral Sport Day, DMS: 1360768, KCOM Games, DMS: 1360768, Karate Tournament, DMS: 1363336 Dance Competition, DMS:				CORRECTIVE MEASURE		Ward 13 Elimination Games was presented during	CORRECTIVE MEASURE		ACTUAL
12 12 10 <td< td=""><td>6.1.3 3.4.1.</td><td>per budget allocation Number of sport field (facilities) upgraded/constructed</td><td> b.) Copy of quarterly progress report to Council </td><td>facilities, improvements or renovations to 4- (four) eximming poole and Construction of 3- (three). Sport facilities as per budget allocation- by 30 June 2020 Upgrade and rehabilitation of 2 (two) sports</td><td>Initiate SCM process</td><td>Sport Facilities. TENDER 8/2/1/UMIH587-19/20: CONSTRUCTION OF A PUBLIC SWIMMING POOL FACILITY AT VULINDLELA (RPT 167641): 10 SERVE AT BSC ON 10 October 2019 IMPROVEMENTS/ RENOVATIONS TO MEERENSEE, BRACKENHAM, ESIKHALENI AND EMPANGENI POOLS: Scope of work completed and handed to PMU for execution. Requisitions</td><td></td><td>providers for all 11 Sport</td><td>Service providers have not yet been appointed .Tender</td><td></td><td>of 3 eports facilities i.e. kids- park, Madlebe sport field, resurface 4 volleyball courts at central sports complex, Mazurkile Nseleni; renovations to pools in Esikhaleni, Empangeni, Brackenham and- Meerensee Appointment of Service</td><td>Madlebe Sport Field is at BEC stage. A report for resurfacing of combo courts is at the BEC stage. A requisition for playground material for kids park has</td><td></td><td>Esikhaleni fitness centre, Phase construction of - Kwadlangezwa-swimming- pool, Phased upgrade of uMhlathuze stadium and Construction of 2 kick-abouts Signed completion of the Madlebe sport facility and</td><td></td></td<>	6.1.3 3.4.1.	per budget allocation Number of sport field (facilities) upgraded/constructed	 b.) Copy of quarterly progress report to Council 	facilities, improvements or renovations to 4- (four) eximming poole and Construction of 3- (three). Sport facilities as per budget allocation- by 30 June 2020 Upgrade and rehabilitation of 2 (two) sports	Initiate SCM process	Sport Facilities. TENDER 8/2/1/UMIH587-19/20: CONSTRUCTION OF A PUBLIC SWIMMING POOL FACILITY AT VULINDLELA (RPT 167641): 10 SERVE AT BSC ON 10 October 2019 IMPROVEMENTS/ RENOVATIONS TO MEERENSEE, BRACKENHAM, ESIKHALENI AND EMPANGENI POOLS: Scope of work completed and handed to PMU for execution. Requisitions		providers for all 11 Sport	Service providers have not yet been appointed .Tender		of 3 eports facilities i.e. kids- park, Madlebe sport field, resurface 4 volleyball courts at central sports complex, Mazurkile Nseleni; renovations to pools in Esikhaleni, Empangeni, Brackenham and- Meerensee Appointment of Service	Madlebe Sport Field is at BEC stage. A report for resurfacing of combo courts is at the BEC stage. A requisition for playground material for kids park has		Esikhaleni fitness centre, Phase construction of - Kwadlangezwa-swimming- pool, Phased upgrade of uMhlathuze stadium and Construction of 2 kick-abouts Signed completion of the Madlebe sport facility and	
V Microland Service (Parks of Center(int)) Origonal table is prime for Control (Parks of Center(int)) Origonal table is prim for Control (Center(int)) Origonal table is prime fo	1,4 3,4,1,1	73.2	b.) Copy of quarterly progress report to Council	pool. 14% spending as per Budget allocation Signed completion of Esikhaleni, Empangeni, Brackenham and Meerensee Pools							Appointment of Service providen	5		KwaDlangezwa swimming pool. 14% spending as per Budget allocation Signed completion of Esikhaleni, Empangeni, Brackenham and	
Image: Indigenous tases to enhance ruluitie environment vegetation Image: Indication of purposes Image: Indication of purposes <t< td=""><td>7</td><td>Horticultural Services (Parks and Cemeteries)</td><td>Date</td><td></td><td>1</td><td>1</td><td>1</td><td></td><td>1</td><td> </td><td>1</td><td></td><td> </td><td></td><td></td></t<>	7	Horticultural Services (Parks and Cemeteries)	Date		1	1	1		1		1				
h pr budget allocation b) SCM Reports c) Completion documentation c) Completion documentation c) SCM Reports c) Completion documentation c) Completion documentation c) SCM Reports c) SCM Reports	7.1.1 3.4.1.		 b) Evidence of purchase invoice or requisition if internally grown c) List of trees planted per location (street, area etc where applicable) d) Copy of quarterly progress report to 	natural environment/ vegetation and beautification by 30 Jun 2020.	100 trees		t	200 trees	however quarter one target was exceeded, ahead of schedule. The mid-year target was exceeded. 110 trees has been planted during the 2nd quarter 1 October 2019-31 December 2019 target exceeded,		100 trees	delivery of trees . Delivery was not finalised by the		No Target	
Date:	7.1.2 3.4.1.		 b) SCM Reports 		Trial Test for Compaction Test	for both Richards Bay and Empangeni. (See RPT 166147 and 166148) Prior to implementation additional funding has to be sourced as cost estimates received exceed the R1 144 600 that was made available on the 2019/2010 Capital budget. The current cost estimate stands as received from	additional funding to supplement shortage that	testing	Additional funding has been sourced for this project. The service provider is still on site finalizing the trial test. The final report is expected at the end of the month as per the information provided by PMU		Document/Advert for	were due to be submitted at the end of April Due to national lockdown this could not be completed and		Evaluation/Adjudication	
Arts and Culture							1	I	,		1				
		Arts and Culture													

					QUARTER ENDING			QUARTER ENDING			QUARTER ENDING		QUARTER	
	IDP PERFORMANCE INDICATOR	UNIT OF MEASUREMENT	ANNUAL TARGET		30 SEPT			31 DEC			31 MARCH		30 JUN	
				TARGET	ACTUAL	CORRECTIVE MEASURE	TARGET	ACTUAL	CORRECTIVE MEASURE TARG		ACTUAL	CORRECTIVE MEASURE		ACTUAL
	3.4.1.3 Arts and Culture programmes 3.4.1.3 Upgrading of existing arts, culture and library facilities	a) List of programmes per target spread over financial year b.) Quarterly reports to Council a) SCM tender reports b) Copy of quarterly progress report to Council c) Designs completed	Presenting /Coordinating of Nine (9) Arts and Culture programmes by 30 Jun 2020 Finalisation of designs for the construction of 1 (one) hall and upgrading of 3 (three) existing community facilities as per approved budget by 30 Jun 2020	Initiate SCM process / Implementation of the	Target not met: 2 programmes 1. OPERATION SIYAYA EMIHLANGENI CEREMONY *uMhlathuze Municipality Arts and Culture hosted the Operation Siyaya Emhlangeni Ceremony on 17 May 2019 at Kwa-Dlangezwa Sport Grounds. Only 18 buses were procured to transport maidens to the event. About 2000 maidens who were catered for and abot 100 matrons. Other Local Municipality under the umbrella of King Cetshwayo District Municipality attended the event for support. 2. REED DANCE CEREMONY * uMhlathuze Municipality Arts and Culture in partnership with Provincial Arts nd Culture, King Cetshwayo District Municipality and Local Munipalities under KCDM participated in Reed Dance Ceremony which was on 6 - 3 September 2019 at KwaNongoma Enyokeni Palace. Three buses were procured to transport maidens to the ceremony.		2 Programmes Appointment of service providers for all 4 projects	Target met and exceeded. 4 programmed achieved 1. SPRING TOUR MUSIC FESTIVAL *uMhlathuze Municipality Arts and Culture in partnership with Deep Touch Communication and Events hosted the Spring Tour Music Festival on 04 October 2019 at uMhlathuze Sport Complex. The purpose of this event is to give a platform to local Artisks around City of uMhlathuze to showcase their talents and to gather the citizens to socialise and be entertained as well. 2. NEW YEARS EVE FESTIVAL • uMhlathuze Municipality Arts and Culture in partnership with uMhlathuze 035 Experience hosted the New Year's Eve Festival on the 31st of December 2019 at uMhlathuze sport complex. People from City of uMhlathuze and surrounding areas came in numbers to support and celebrate the count down ceremony. See DMS 1388079 for pictures. 3. NATIONAL STUDENT FINANCIAL AID SCHEME ASSISTANT PROGRAMME -Due to the high volume of walk ins requiring assistance for NSFAS Applications at the Port Dunford TSC , a need was identified once again to have an awareness for NSFAS Applications and teachers the need to do such application and assist those need y students who wish to study in the coming year. The programme targeted matriculants, out of school and those currently studying. The programme started with school visits explaining to the students and teachers the need to do such application and the documentation required in preparation for such application. The event was held on 02 & 03 October 2019 at the Port Dunford TSC hosted the 16 days of Activiam Awareness with the aim of educating Target achieved and exceeded 1. PROJECT FOR (LIBRARES) ·Upgrade and renovation of Richards Bay Library - the project is on 40% completion 2. CAPITALINI PROJECTS (HALLS) ·Neeleni Hall - Project is at 100% completion , see dms for completion certificate. ·Brackenham Community Hall - Tender has been awarded, a contractor will commence on site by the end of January Dumisani Makhaye Village - The contractor is still busy with	N/A Progress report		No programmes were presented during the 3rd Quarter 1. PROJECT FOR (LIBRARIES) -Upgrade and renovation of Richards Bay Library - project completed 2. CAPITAL/MINI PROJECTS (HALLS) -Brackenham Community Hall - Tender has been awarded and is 30% Complete -Dumisani Makhaye Village - The contractor is still busy with the drawing of concept plan. -Hilanganani Community Hall - Concept plan completed -Construction of Ubizo Multipurpose Centre in Ward		2 Programmes 2 Completion of designs for construction of DMV Hall, Refurbishment of Hlanganani hall, extension of Enseleni library and upgrading of Richards Bay library projects.	
		Sign off by Manager/Head of Section Dat												
8	Strategically Manage the Community Services Department													
	1.1.3 Implementation of Batho Pele Programme of action for the Community Services Department (ComS)	Copy of finalized Batho Pele programme of action rollout plan for ComS Quarterly progress on 2019/2020 implementation	80% Implementation of Batho Pele programme of action for ComS department by 30 Jun 2020	programme of action rollout plan for ComS.			40% Implementation	Batho Pele related training is currently being provided to employees from the Waste Management Services Section and will be extended to other sections within Community Services.	60% implement		Batho Pele related training is ongoing within the Community Services Department and is being monitored.		80% Implementation	
8.2	1.1.6.1 Adherence to Enterprise Risk Management (ERM) processes in accordance with the ERM Policy, Strategy and the Public Sector Risk Management Forum (PSRMF).				Quarterly updates sent through to Chief Risk Officer for recording in the Master Risk Plan Document for uMhlathuze Municipality. See DMS 1370841		Quarterly updated and signed off departmental strategic risk register Quarterly dept meeting discussions on risks identified in the register	Workshop held with Chief Risk Officer. See DMS 1333152 presented. CRO invited to Departmental Meetings to keep abreast of latest changes to the Strategic Risk Register.	N/A Quarterfy updat signed off dept strategic risk reg Quarterfy dept discussions on identified in the	irtmental gister neeting risks	DMM met with CRO to discuss the updates on Rick Register. Quarterly risk assessment register is updated on DMS 991738.		Quarterly updated and signed off departmental strategic risk register Quarterly dept meeting discussions on risks identified in the register	
8.3	1.1.7.2 Coordination and implementation of Auditor General (AG) findings action plans to ensure an unqualified audit report(excluding activities requiring budget)	 a) Auditor General (AG) findings contained on the AG action plan b) Quarterly % resolution of Auditor General (AG) findings contained on the AG action plan 	100% resolution of Auditor General (AG) findings relating to the ComS Department by 30 Jun 2020 e				40% resolution of Auditor General (AG) findings contained on the AG action plan	No new matters for finallisation during the 2nd Quarter	N/A 80% resolution General (AG) fi contained on th plan	ndings	No new matters for finallisation during the 3rd Quarter		100% resolution of Auditor General (AG) findings contained on the AG action plan	
8.4	1.1.4 % processing of issues emanating from Operation Sukuma Sakhe structures affecting the Community Services Departmen by 30 June 2020	List of all issues raised t DMM responses	100% processing of issues emanating from Operation Sukuma Sakhe structures affecting theCommunity Services Department up to 30 June 2020	100% processing of issues	No issue emanated from Operation Sukuma Sakhe for processing by the Department Community Services		100% processing of issues	No issue emanated from Operation Sukuma Sakhe for processing by the Department Community Services	N/A 100% processin	-	No issue emanated from Operation Sukuma Sakhe for processing by the Department Community Services		100% processing of issues	

	IDP	P PERFORMANCE INDICATOR	UNIT OF MEASUREMENT	ANNUAL TARGET		QUARTER ENDING 30 SEPT			QUARTER ENDING 31 DEC			QUARTER ENDING 31 MARCH		QUARTER I 30 JUI	
					TARGET	ACTUAL	CORRECTIVE MEASURE	TARGET	ACTUAL	CORRECTIVE MEASURE	TARGET	ACTUAL	CORRECTIVE MEASURE	TARGET	ACTUAL
8.5	5.1.1	1.4 % Capital expenditure of approved projects co-ordinated and facilitated by by the ComS Department	Spending report per quarter	95% Capital expenditure by 30 Jun 2020 on approved projects co-ordinated and facilitated by the ComS Department	15% capital expenditure	No actual capital expenditure recorded during the first quarter of the financial year due to the delay experienced in linking Contracors to the newly implemented SAP System. Invoices were however received for work completed on projects during the first quarter and will be processed for payment during the ist half of the 2nd quarter. (DMS 1351405: Financial reporting- Compiled by Budget Office)	Quarter		R4 512 388 of the total Departmental Allocation of R52 998 100 was spent which constitutes a 9% expenditure.	Several challenges are being experienced with the payment of invoices and creation of shopping carts. Challenges are being discussed with SCMU.		Target was not met. A total of R14 401 783 for the R56 398 100 available to Community Services was spent during the 3rd Quarter. This constitutes an expenditure percentage of 26%		95% capital expenditure	
	•		Sign off by DMM				·								
ertify tl	that the l	information and documents referenced in as evidence for the acl	ivements of targets are authentic,												

2	7
/	1

DEPARTMENT OF THE CHIEF FINANCIAL OFFICER

						QUARTER ENDING		00	ARTER ENDING		0	UART
	IDP	PERFORMANCE INDICATOR	UNIT OF MEASUREMENT	ANNUAL TARGET		30 SEPT			31 DEC			31
1		Expenditure: Budgeting and Reporting			TARGET	ACTUAL	CORRECTIVE MEASURE	TARGET	ACTUAL	CORRECTIVE MEASURE	TARGET	
1.1.1	5.1	Approval of the 2020/2021 budget by Council in terms of Sec.24 (1) of the MFMA		Prepare and submit final 2020/2021 budget to Council for approval by 31 May 2020 in terms of Sec.24 (1) of the MFMA	Key deadlines schedule to EXCO before 31 August 2019	CR 13483, Served 28 August 2019 RPT 167477		No target	No target	NA	approval by 22 March 2020	CR 1 Exco RPT DMS 1397
1.1.2	5.1	Mid-Year Financial Review or the 2019/2020 budget in terms of S.72 of the MFMA	Copy of 2019/2020 mid-year financial review or adjustments budget & item to Council in terms of the MFMA Copy of Council resolution approving the financial review and/or the adjustments budget	Prepare and submit the Mid-Year Financial Review or the 2018/2019 budget in terms of S.72 of the MFMA and the adjustments budget if required, by 25 Jan 2020	No target			No target	No target	N/A	Mid-Year Financial Review by 25 January 2020	CR 1: 22/01 RPT (Tabl
1.2.1	5.1	Submission of monthly financial reports to the Mayor within 10 working days after month end in terms of S.71 of the MFMA.	n Copies of monthly financial reports and item to Council and EXCO in terms of the MFMA Copy of the resolutions taken by EXCO in respect of the reports submitted.	Prepare and submit monthly financial reports to the Mayor within 10 working days after month end in terms of S.71 of the MFMA, threadhr via the Finance Portfolio Committee within 30 days after month end.	Copy of 3 monthly reports to Council	June 2019 (Interim) - RPT 162248 (DMS 1352333 & DMS 1339630) CR 13435 Exco 14/08/2019 Council 28/08/2019 Jul 2019 RPT 167478 (DMS 1367092 & DMS 1347659) CR 13650 Fin 29/10/2019 Exco 20/11/2019 Council 04/12/2019 Aug 2019 RPT 167744 (DMS 1371566 & 1371546) CR 13651 Fin 29/10/2019 Exco 20/11/2019 Council 04/12/2019 Sep. 2019 RPT 167934 (DMS 1376515 & 1351405) In progress - to be finalised next quarter		Copy of 3 monthly reports to Council	Sep 2019 RPT 167934 (DMS 1376515 & 1351405) CR 13710 Fin 26/11/2019 Exco 04/12/2019 Council 04/12/2019 Oct 2019 RPT 168168 (DMS 1379384 & 1377789) CR 13711 Fin 26/11/2019 Exco 04/12/2019 Council 04/12/2019 Nov 2019 RPT 168340 (DMS 1387826 & 1386600) - in progress - Council in recess item to serve in Jan 2020 Dec 2019 RPT 168341 (DMS 1388467 & 1387236) - in progress - to serve in the next quarter	N/A	Council	Dec 2 1372: 22/01 Jan 2 1394 26/02 Feb 2 1399 due ti has e Mar 2 - in pi Covic ended
1.2.2	5.1	Submission of 2018/2019 financial statements to Auditor General by 31 August 2019 and submission of the Audit Report on 2018/2019 financial year to Council via the Audit Committee not later than 30 days after receipt from the Auditor General.	Copy of item together with financial statements to Council/Audit committee t Copy of C/Res in respect of the financial statements Evidence of submission of AFS to the AG. Copy of item together with financial audit report on 2017/2018 financial year to Council Copy of Council Res	Submit completed 2018/2019 financial statements to Auditor General by 31 August 2019 in line with legislation and submit the Audit Report on 2018/2019 financial year to Council via the Audit Committee not later than 30 days after receipt from the Auditor General	2018/2019 (AFS) Financial statements	RPT 167727 CR 13549 Exco 25/09/2019 Council 30/10/2019 AFS to AG 1364697		2018/2019 AG Audit report submitted within 30 days of receipt from AG	AG report has not been issued by the AG.			
1.2.3	5.1	Contribution to the Annual Report by providing Departmental Annual report performance and Financial Statements for submission to the AG.	Copy of AFS Copy of the financial component included in the Annual report	Contribute to the Annual Report by providing Departmental Annual report performance and Financial Statements for submission to the AG by 31 August 2019	Submit AFS to the AG by 30 Aug 2019	RPT 167727 CR 13549 Exco 25/09/2019 Council 30/10/2019 AFS to AG 1364697 AFS submission letter DMS 1364636						
1.3.1	5.1	Submission of the draft SDBIP for 2020/2021 to the Mayor in terms of Section 69 (3) of the MFMA	Copy of item together with SDBIP to Council and resolution Copy of C/Res adopting the Budget Copy of receipt of draft SDBIP by the Mayor.	Prepare and submit the draft SDBIP for 2020/2021 to the Mayor within 14 days after approval of budget by Council.								Exco RPT
1.3.2	5.1	Quarterly SDBIP reports to the EXCO within 30 days of the last day of each quarter.	report to Exco/Council	Submit quarterly progress report on SDBIP to the EXCO within 30 days of the last day of each quarter	Quarterly report	June 2019 (Interim) - RPT 162248 (DMS 1352333 & DMS 1339630) CR 13435 Exco 14/08/2019 Council 28/08/2019 Sep. 2019 RPT 167934 (DMS 1376515 & 1351405) In progress - to be finalised next quarter		Quarterly report	Sep 2019 RPT 167934 (DMS 1376515 & 1351405) CR 13710 Fin 26/11/2019 Exco 04/12/2019 Council 04/12/2019 Dec 2019 RPT 168341 (DMS 1388467 & 13872336) - in progress - to serve in the next quarter		Quarterly report	

ARTER ENDING 31 MARCH		QUARTER EI 30 JUN	
ACTUAL	CORRECTIVE MEASURE	TARGET	ACTUAL
R 13877 Finance Portfolio cancelled Special xco 26/03/2020 Special Council 26/03/2020 IPT 168831 DMS 1399738 (Annexure A), MS 1395609 (Annexure B - Tables) & DMS 397212 (Draft Tabled SDBIP)	Monthly Council meeting planned for 31/03/2020 as per Annual meeting dates but moved forward due to National Lockdown being implemented from 27/03/2020.	Final budget to Council for approval by 30 May 2020	
R 13720 Fin Portfolio 22/01/2020 Exco 2/01/2020 Council 22/01/2020 IPT 168341 (DMS 1372336 & DMS 1388467 Fables))	Target Achieved		
ec 2019 RPT 168341 (DMS 1388467 & 372336) CR 13720 Fin 22/01/2020 Exco 2/01/2020 Council 22/01/2020 an 2020 RPT 168638 (DMS 1394190 & 394188) CR 13808 Fin 25/02/2020 Exco 6/02/2020 Council 26/02/2020 eb 2020 RPT 168830 (DMS 1400468 & 399786) - in progress - Council in lockdown ue to Covid-19 item to serve once lockdown as ended lar 2020 RPT xxxxx (DMS 1388928 & xxxxx) in progress - Council in lockdown due to lovid-19 item to serve once lockdown has nded	Target not achieved due to National Lockdown being implemented from 27/03/2020.	Copy of 3 monthly reports to Council	
R 13877 Finance Portfolio cancelled Special xoo 26/03/2020 Special Council 26/03/2020 IPT 168831 DMS 1399738 (Annexure A), MS 1395609 (Annexure B - Tables) & DMS 397212 (Draft Tabled SDBIP)		Ensure submission of final SDBIP 2020/2021 to Exco by 30 June 2020 and submission to National Treasury and Provincial treasury as legislated	
		Quarterly report	

28			

			UNIT OF MEASUREMENT			QUARTER ENDING		Q	ARTER ENDING		G	UARTER ENDING		QUARTER E	
	IDP	PERFORMANCE INDICATOR	UNIT OF MEASUREMENT	ANNUAL TARGET		30 SEPT			31 DEC			31 MARCH		30 JUN	E
1.4.1	Fir	inance Portfolio Committee to EXCO and Council ogether with creditors' age analysis.	Copy of monthly cash flow statement Copy of creditors age analysis Item to Finance Portfolio committee Copy of Item to EXCO/Council Copy of Council resolution	Monitor the payment of creditors and salaries by submitting monthly cash flow statement via the Finance Portfolio Committee to EXCO and Council together with creditors' age analysis.	statements • Creditors paid <30 days • Salaries and wages < 7 days after month end	ACTUAL June 2019 (Interim) - RPT 162248 (DMS 1352333 & DMS 1339630) CR 13435 Exco 14/08/2019 Council 28/08/2019 Jul 2019 RPT 167478 (DMS 1367092 & DMS 1347659) CR 13650 Fin 29/10/2019 Exco 20/11/2019 Council 04/12/2019 Aug 2019 RPT 167744 (DMS 1371566 & 1371546) CR 13651 Fin 29/10/2019 Exco 20/11/2019 Council 04/12/2019 Sep. 2019 RPT 167934 (DMS 1376515 & 1351405) In progress - to be finalised next quarter	CORRECTIVE MEASURE	TARGET 3 Monthly cash flow statements • Creditors paid <30 days • Salaries and wages < 7 days after month end	ACTUAL Sep 2019 RPT 167934 (DMS 1376515 & 1351405) CR 13710 Fin 26/11/2019 Exco 04/12/2019 Council 04/12/2019 Oct 2019 RPT 168168 (DMS 1379384 & 1377789) CR 13711 Fin 26/11/2019 Exco 04/12/2019 Council 04/12/2019 Nov 2019 RPT 168340 (DMS 1387826 & 1386600) - in progress - Council in recess item to serve in Jan 2020 Dec 2019 RPT 168341 (DMS 1388467 & 13872336) - in progress - to serve in the next quarter		TARGET 3 Monthly cash flow statements • Creditors paid <30 days • Salaries and wages < 7 days after month end	ACTUAL	CORRECTIVE MEASURE	TARGET 3 Monthly cash flow statements • Creditors paid <30 days • Salaries and wages < 7 days after month end	ACTUAL
1.4.2		erms of the policy of the municipality	Copy of item to the Finance Portfolio committee, EXCO and Council Copy of resolutions	Maintain the cash coverage of two times normal creditors in terms of the policy of the municipality up to 30 Jun 2020		June 2019 (Interim) - RPT 162248 (DMS 1352333 & DMS 1339630) CR 13435 Exco 14/08/2019 Council 28/08/2019 Sep. 2019 RPT 167934 (DMS 1376515 & 1351405) In progress - to be finalised next quarter		Quarterly report	Sep 2019 RPT 167934 (DMS 1376515 & 1351405) CR 13710 Fin 26/11/2019 Exco 04/12/2019 Council 04/12/2019 Dec 2019 RPT 168341 (DMS 1388467 & 13872336) - in progress - to serve in the next quarter	NA	Quarterly report	Dec 2019 RPT 168341 (DMS 1388467 & 1372336) CR 13720 Fin 22/01/2020 Exco 22/01/2020 Council 22/01/2020 Mar 2020 RPT xxxxx (DMS 1388928 & xxxxx) - in progress - Council in lockdown due to Covid-19 item to serve once lockdown has ended		Quarterly report	
1.5.1	ma	udit Implementation Plan and resolution of audit anagement issues relating to Budget and treasury office lat transpired from the 2018/19 audit exceptions by the G		Develop Audit Implementation Plan and resolve 100% of audit management issues relating to Budget and treasury office for 2018/19 from audit exceptions from the AG by 30 Jun 2020	Financial Statements for 2018/2019	RPT 167727 CR 13549 Exco 25/09/2019 Council 30/10/2019 AFS to AG 1364697 AFS submission letter DMS 1364636		Clean Audit for 2018/2019	AG report has not been issued by the AG.	CFO control.	Develop Audit Implementation Plan resolve at least 60% of audit management issues relating to Budget and treasury office for 2018/19 from audit exceptions from the AG.	Audit Action plan on DMS 1397079		(1) Clean audit for 2018/2019 (2) Resolve 40% of audit management issues relating to Budget and treasury office for 2018/19 from audit exceptions from the AG.	
.5.2	5.2.1.2 As	-	Copy of item to the Finance Portfolio committee, EXCO and Council Copy of resolutions	Review of Asset Policy and verification of Assets from Financial component by 30 Jun 2020	Review of Asset Policy by the AFS Section	The policy was reviewed (DMS 1346535) and approved by Council on 29 May 2019.		Finalisation of Asset Verification timetable by Corporate Finance	The Asset Verification Timetable for 2019/2020 will be finalized by 28/02/2020.		75% assets verified	The verification of assets has not commenced due to the late finalization of 2018/19 audit. The planned commencement date was 1 April 2020 which was then affected by the unforeseen implementation of lock down regulations. The department is currently considering various options to implement this action.		100% assets verified	
			Sign off by Manager/Head of Section Date												
2.1	5.1.1.3 Re Bu By su	udget related Policies including (Rates and Tariffs, ylaws, Credit control and Debt control Policies) and ubmit via the Finance Portfolio Committee to EXCO and	Copy of the revised tariff and rates policies Copy of items with revised policies to the Finance Portfolio committee, EXCO and Council Copy of resolutions	Review revenue enhancement policies annually, i.e. Budget related Policies including (Rates and Tariffs, Bylaws, Credit control and Debt control Policies) and submit via the Finance Portfolio Committee to EXCO and Council for approval by 30 Jun 2020							changes	CR 13877 Finance Portfolio cancelled Special Exco 26/03/2020 Special Council 26/03/2020 RPT 168831 DMS 1399738 (Annexure A), DMS 139509 (Annexure B - Tables) & DMS 1397212 (Draft Tabled SDBIP), Tariff of Charges (DMS 1396548)		Submit Policies for approval to Council	

29														A	NNEXURE AH
	IDP	PERFORMANCE INDICATOR	UNIT OF MEASUREMENT	ANNUAL TARGET		QUARTER ENDING 30 SEPT		QU/	ARTER ENDING 31 DEC		(QUARTER ENDING 31 MARCH		QUARTER EN 30 JUNE	
2.3	5.1.1.4	the MFMA	Copy of debtors' age analysis reflecting outstanding debtors by category and by area. Item with supporting docs to the Council Copy of resolution	Submit monthly outstanding debtors' to the Mayor within 10 working days after month end in terms of S.71 of the MFMA, thereafter via the Finance Portfolio Committee within 30 days after month end up to 30 Jun 2020	TARGET 3 monthly outstanding debtors report	ACTUAL June 2019 (Interim) - RPT 162248 (DMS 1352333 & DMS 1339630) CR 13435 Exco 14/08/2019 Council 28/08/2019 Jul 2019 RPT 167478 (DMS 1367092 & DMS 1347659) CR 13650 Fin 29/10/2019 Exco 20/11/2019 Council 04/12/2019 Aug 2019 RPT 167744 (DMS 1371566 & 1371546) CR 13651 Fin 29/10/2019 Exco 20/11/2019 Council 04/12/2019 Sep. 2019 RPT 167934 (DMS 1376515 & 1351405) In progress - to be finalised next quarter	CORRECTIVE MEASURE	TARGET 3 monthly outstanding debtors' report	ACTUAL Sep 2019 RPT 167934 (DMS 1376515 & 1351405) CR 13710 Fin 26/11/2019 Exco 04/12/2019 Council 04/12/2019 Oct 2019 RPT 168168 (DMS 1379384 & 1377789) CR 13711 Fin 26/11/2019 Exco 04/12/2019 Council 04/12/2019 Nov 2019 RPT 168340 (DMS 1387826 & 1386600) - in progress - Council in recess item to serve in Jan 2020 Dec 2019 RPT 168341 (DMS 1388467 & 13872336) - in progress - to serve in the next quarter	CORRECTIVE MEASURE N/A	TARGET 3 monthly outstanding debtors' report	ACTUAL Dec 2019 RPT 168341 (DMS 1388467 & 1372336) CR 13720 Fin 22/01/2020 Exco 22/01/2020 Council 22/01/2020 Jan 2020 RPT 168638 (DMS 1394190 & 1394188) CR 13808 Fin 25/02/2020 Exco 26/02/2020 Council 26/02/2020 Feb 2020 RPT 168830 (DMS 1400468 & 1399786) - in progress - Council in lockdown due to Covid-19 item to serve once lockdown has ended Mar 2020 RPT xxxxx (DMS 1388928 & xxxxx) - in progress - Council in lockdown due to Covid-19 item to serve once lockdown has ended	CORRECTIVE MEASURE	TARGET 3 monthly outstanding debtors report	ACTUAL
2.	5.1.1.4	and report monthly turnover rate and progress reports to Council.	Copy of cash collection report reflecting cash collected for each month against the total revenue raised for each month on an incremental basis Item with supporting docs to the Council Copy of resolution			June 2019 (Interim) - RPT 162248 (DMS 1352333 & DMS 1339630) CR 13435 Exco 14/08/2019 Council 28/08/2019 Jul 2018 RPT 167478 (DMS 1367092 & DMS 1347659) CR 13650 Fin 29/10/2019 Exco 20/11/2019 Council 04/12/2019 Aug 2019 RPT 167744 (DMS 1371566 & 1371546) CR 13651 Fin 29/10/2019 Exco 20/11/2019 Council 04/12/2019 Sep. 2019 RPT 167934 (DMS 1376515 & 1351405) In progress - to be finalised next quarter		Indicate the turnover rate at quarter end. 3 monthly progress reports to the Council	Sep 2019 RPT 167934 (DMS 1376515 & 1351405) CR 13710 Fin 26/11/2019 Exco 04/12/2019 Council 04/12/2019 Oct 2019 RPT 168168 (DMS 1379384 & 1377789) CR 13711 Fin 26/11/2019 Exco 04/12/2019 Council 04/12/2019 Nov 2019 RPT 168340 (DMS 1387826 & 1386600) - in progress - Council in recess item to serve in Jan 2020 Dec 2019 RPT 168341 (DMS 1388467 & 13872336) - in progress - to serve in the next quarter	N/A	Indicate the turnover rate at quarter end. 3 monthly progress reports to the Council	Dec 2019 RPT 168341 (DMS 1388467 & 1372336) CR 13720 Fin 22/01/2020 Exco 22/01/2020 Council 22/01/2020 Jan 2020 RPT 168638 (DMS 1394190 & 1394188) CR 13808 Fin 25/02/2020 Exco 26/02/2020 Council 26/02/2020 Feb 2020 RPT 168830 (DMS 1400468 & 1399786) - in progress - Council in lockdown due to Covid-19 item to serve once lockdown has ended Mar 2020 RPT xxxxx (DMS 1388928 & xxxxx) - in progress - Council in lockdown due to Covid-19 item to serve once lockdown has		Indicate the turnover rate at quarter end. 3 monthly progress reports to the Council	
2.	5.2.1.7	Revenue collected as a percentage of billed amount. (Collection Rate)	Copies of monthly financial reports and item to Council and EXCO in terms of the MFMA	95% Revenue collection rate as a percentage of billed amount up to 30 Jun 2020	95% collection rate	June 2019 (Interim) - RPT 162248 (DMS 1352333 & DMS 1339630) CR 13435 Exco 14/08/2019 Council 28/08/2019 Jul 2019 RPT 167478 (DMS 1367092 & DMS 1347659) CR 13650 Fin 29/10/2019 Exco 20/11/2019 Council 04/12/2019 Aug 2019 RPT 167744 (DMS 1371566 & 1371546) CR 13651 Fin 29/10/2019 Exco 20/11/2019 Council 04/12/2019 Sep. 2019 RPT 167934 (DMS 1376515 & 1351405) In progress - to be finalised next quarter		95% collection rate	Sep 2019 RPT 167934 (DMS 1376515 & 1351405) CR 13710 Fin 26/11/2019 Exco 04/12/2019 Council 04/12/2019 Oct 2019 RPT 168168 (DMS 1379384 & 1377789) CR 13711 Fin 26/11/2019 Exco 04/12/2019 Council 04/12/2019 Nov 2019 RPT 168340 (DMS 1387826 & 1386600) - in progress - Council in recess item to serve in Jan 2020 Dec 2019 RPT 168341 (DMS 1388467 & 13872336) - in progress - to serve in the next quarter	N/A	95% collection rate			95% collection rate	
3		Supply Chain Management	Sign off by Manager/Head of Section Date	:					I						
3.	5.2.1.5			within 30 days of end of each quarter in terms of	Quarterly SCM reports	June 2019 (Interim) - RPT 162248 (DMS 1352333 & DMS 1339630) CR 13435 Exco 14/08/2019 Council 28/08/2019 Sep. 2019 RPT 167934 (DMS 1376515 & 1351405) In progress - to be finalised next quarter		Quarterly SCM reports	Sep 2019 RPT 167934 (DMS 1376515 & 1351405) CR 13710 Fin 26/11/2019 Exco 04/12/2019 Council 04/12/2019 Dec 2019 RPT 168341 (DMS 1388467 & 13872336) - in progress - to serve in the next quarter	N/A	Quarterly SCM reports	Dec 2019 RPT 168341 (DMS 1388467 & 137236) CR 13720 Fin 22/01/2020 Exco 22/01/2020 Council 22/01/2020 Mar 2020 RPT xxxxx (DMS 1388928 & xxxxx) - in progress - Council in lockdown due to Covid-19 item to serve once lockdown has ended		Quarterly SCM reports	
3.3	5.2.1.5	2019	Copy of annual stock count report of 2018/2019 Copy of items to Council Copy of Council resolutions	Annual stock count for 2018/2019 financial year by 30 August 2019, and submit quarterly report on stock counts for the 2018/2019 to Council up to 30 Jun 2020				Quarter 1 report on stock count for 2019/2020			Quarter 2 report on stock count for 2019/2020	Quarter 2 stock count did not take place due to system challenges.		Quarter 3 report on stock count for 2019/2020	
3.	5.2.1.5	Improved average turnaround of tender procurement processes in accordance with the procurement plan.	Tenders approved by the Bid Adjudication Committee. Sign off by Manager/Head of Section	Ensure Improved average turnaround of tender procurement processes in accordance with the procurement plan with maxi turn-around time of 16 weeks up to 30 Jun 2020	16 weeks average	For Quarter 1: 14 tenders were advertised and 09 were awarded. The turnaround time was 18 weeks.		16 weeks	For Quarter 2 : 13 tenders were advertised and 10 were awarded. The turmaround time was 14 weeks		16 weeks	For Quarter 3: 21 tenders were advertised and 19 were awarded. The average turnaround time is 15 weeks		16 weeks	
			Date												
4		Financial Management													

30												А	NNEXURE AH
	IDP	PERFORMANCE INDICATOR	UNIT OF MEASUREMENT	ANNUAL TARGET		QUARTER ENDING 30 SEPT			ARTER ENDING 31 DEC		QUARTER ENDING 31 March	QUARTER EN 30 JUNE	
4.1	5.1.1.3	Revision of expenditure management policies, i.e. the Investment and Cash Management Policy, Credit and Debt Control Policy and the Indigent Policy annually for approval by Council		Review expenditure management policies, i.e. the Investment and Cash Management Policy, Credit and Debt Control Policy and the Indigent Policy annually and submit via the Finance Portfolio Committee to EXCO and Council for approval by 30 Jun 2020	TARGET Report on the policies reviewed in June 2019.	ACTUAL Review of financial management and budget related policies completed for 2019/20 RPT 166766 2019/20 MTREF apdoption - CR 13202 dated 29/05/2019	CORRECTIVE MEASURE	TARGET Report progress on number of policies reviewed	ACTUAL Review of financial management and budget related policies completed for 2019/20 - RPT 166766 2019/20 MTREF apdoption - CR 13202 dated 29/05/2019	CORRECTIVE MEASURE TARGET Report progress on number policies reviewed	ACTUAL of Review of financial management and budget related policies completed for 2019/20 - RPT 166766 2019/20 MTREF apdoption - CR 13202 dated 29/05/2019	CORRECTIVE MEASURE TARGET Review policies in June for the next financial year	ACTUAL
4.2	5.2.1.2	Maintaining of Asset Register in line with the prevailing accounting standards and include the figures in the Annual Financial Statements of the 2018/2019 financial year for submission to Council and the Auditor General	Copy of asset register Copy of AFS Copy of item to Council Copy of resolution Copy of submission to the Auditor General Reconciliation of GL to FAR as at 30 June 2019	Maintain Asset Register in line with the prevailing accounting standards and include the figures in the Annual Financial Statements. (2018/2019 financial year) and submit to Council and the Auditor General by 30 Jun 2020	Asset register figures to AG Signed Asset register to Portfolio Committee	Asset register was submitted to AG (DMS 1366268 & DMS 1364692) and also the financial statement submitted with asset register information was submitted to FS Portfolio (RPT 167727)		Signed Asset register to Portfolio Committee	Signed Annual Financial Statements 2018/2019 were submitted to Portfolio Committee which are inclusive of the Asset Register figures.	Signed Asset register to Portfolio Committee Asset register figures in Interim AFS to Audit Committee	The updated final asset register will be completed together with the annual financial statements for 2019/20 after finalisation of all year-end activities in August.	Reconciled Asset register figures to Audit Committee	
4.3	5.1.1.1	Monthly Grant reports on all DORA reportable grants received to the Municipal Manager within 10 days after receipt of payment from National Treasury	Copy of monthly grant reports on all DORA reportable grants	Submit monthly Grant reports on all DORA reportable grants received to the Municipal Manager within 10 days after receipt of payment from National Treasury up to 30 Jun 2020		June 2019 (Interim) - RPT 162248 (DMS 1352333 & DMS 1339630) CR 13435 Exco 14/08/2019 Council 28/08/2019 Jul 2019 RPT 167478 (DMS 1367092 & DMS 1347659) CR 13650 Fin 29/10/2019 Exco 20/11/2019 Council 04/12/2019 Aug 2019 RPT 167744 (DMS 1371566 & 1371546) CR 13651 Fin 29/10/2019 Exco 20/11/2019 Council 04/12/2019 Sep. 2019 RPT 167934 (DMS 1376515 & 1351405) In progress - to be finalised next quarter		3 monthly Grant reports included in Section 71 report	Sep 2019 RPT 167934 (DMS 1376515 & 1351405) CR 13710 Fin 26/11/2019 Exco 04/12/2019 Council 04/12/2019 Oct 2019 RPT 168168 (DMS 1379384 & 1377789) CR 13711 Fin 26/11/2019 Exco 04/12/2019 Council 04/12/2019 Nov 2019 RPT 168340 (DMS 1387826 & 1386600) - in progress - Council in recess item to serve in Jan 2020 Dec 2019 RPT 168341 (DMS 1388467 & 13872336) - in progress - to serve in the next quarter	N/A 3 monthly Grant reports included in Section 71 reports	Dec 2019 RPT 168341 (DMS 1388467 & 1372336) CR 13720 Fin 22/01/2020 Exco 22/01/2020 Council 22/01/2020 Jan 2020 RPT 168638 (DMS 1394190 & 1394180) CR 13808 Fin 25/02/2020 Exco 26/02/2020 Council 26/02/2020 Feb 2020 RPT 168830 (DMS 1400468 & 1399786) - in progress - Council in lockdown due to Covid-19 item to serve once lockdown has ended Mar 2020 RPT xxxxx (DMS 1388928 & xxxx) - in progress - Council in lockdown due to Covid-19 item to serve once lockdown has ended	3 monthly Grant reports included in Section 71 report	
4.4	5.1.1.1	Quarterly reports of the investment register with details of investment, period, interest rate and term as part of the quarterly financial report via the Finance Portfolio Committee within 30 days after month end.	Copy of register and investments in quarterly financial report to Finance Portfolio Com Copy of Promis accounting system figures to support quarterly investment figures Copy of item to the Council		Quarterly report on the investment register with details of investment	June 2019 (Interim) - RPT 162248 (DMS 1352333 & DMS 1339630) CR 13435 Exco 14/08/2019 Council 28/08/2019 Sep. 2019 RPT 167934 (DMS 1376515 & 1351405) In progress - to be finalised next quarter		Quarterly report on the investment register with details of investment	Sep 2019 RPT 167934 (DMS 1376515 & 1351405) CR 13710 Fin 26/11/2019 Exco 04/12/2019 Council 04/12/2019 Dec 2019 RPT 168341 (DMS 1388467 & 13872336) - in progress - to serve in the next quarter	Quarterly report on the investment register with details of investment	Dec 2019 RPT 168341 (DMS 1388467 & 1372336) CR 13720 Fin 22/01/2020 Exco 22/01/2020 Council 22/01/2020 Mar 2020 RPT xxxxx (DMS 1388928 & xxxx) - in progress - Council in lockdown due to Covid-19 item to serve once lockdown has ended	Quarterly report on the investment register with details of investment	
4.5	5.1.1.1	Quarterly report of details of all loans as part of the quarterly financial via the Finance Portfolio Committee within 30 days after month end	Copy of report with details of all loans as part of the item included in quarterly report to Finance Portfolio Com Copy of Promis figures aligned to the loans register to support loan figures in the report Copy of item to the Council	Submit quarterly report of details of all loans as part of the quarterly financial via the Finance Portfolio Committee within 30 days after month end up to 30 Jun 2020	Quarterly report of details of all loans	June 2019 (Interim) - RPT 162248 (DMS 1352333 & DMS 1339630) CR 13435 Exco 14/08/2019 Council 28/08/2019 Sep. 2019 RPT 167934 (DMS 1376515 & 1351405) In progress - to be finalised next quarter		Quarterly report of details of all loans	Sep 2019 RPT 167934 (DMS 1376515 & 1351405) CR 13710 Fin 26/11/2019 Exco 04/12/2019 Council 04/12/2019 Dec 2019 RPT 168341 (DMS 1388467 & 13872336) - in progress - to serve in the next quarter	Quarterly report of details o all loans	Dec 2019 RPT 168341 (DMS 1388467 & 1372336) CR 13720 Fin 22/01/2020 Exco 22/01/2020 Council 22/01/2020 Mar 2020 RPT xxxxx (DMS 1388928 & xxxxx) - in progress - Council in lockdown due to Covid-19 item to serve once lockdown has ended	Quarterly report of details of all loans	
4.6	5.2.1.6	Percentage of Capital Budget on Finance departments' projects.	Copy of SDBIP report with details of all Finance projects as submitted to Exco	Ensure 95% expenditure of Capital Budget on Finance departments' projects by 30 Jun 2020	15% capital budget spend	June 2019 (Interim) - RPT 162248 (DMS 1352333 & DMS 1339630) CR 13435 Exco 14/08/2019 Council 28/08/2019 Sep. 2019 RPT 167934 (DMS 1376515 & 1351405) In progress - to be finalised next quarter Capital spend as at 30/09/2019 = 26%	15%	40% capital budget spend	Sep 2019 RPT 167934 (DMS 1376515 & 1351405) CR 13710 Fin 26/11/2019 Exco 04/12/2019 Council 04/12/2019 Dec 2019 RPT 168341 (DMS 1388467 & 13872336) - in progress - to serve in the next quarter Capital spend as at 31/12/2019 = 26%	15% 70% capital budget spend	Dec 2019 RPT 168341 (DMS 1388467 & 1372336) CR 13720 Fin 22/01/2020 Exco 22/01/2020 Council 22/01/2020 Mar 2020 RPT xxxxx (DMS 1388928 & xxxxx) - in progress - Council in lockdown due to Covid-19 item to serve once lockdown has ended Capital spend as at 31/03/2020 = 79%	15% 95% capital budget spend	
5		Departmental Management	Sign off by CFO Date	:									
5.1	1.1.7.2	Coordination and implementation of Auditor General (AG) findings action plans to ensure an unqualified audit report(excluding activities requiring budget)	on the AG action plan	findings contained on the AG action plan due within the area of responsibility of the Chief	Finalise 2017/2018 carried over Auditor General (AG) matters contained on the AG action plan	Action plan developed on DMS 1323362		Quarterly report 40% resolution of Auditor General (AG) findings contained on the AG action plan	Action plan developed on DMS 1323362	80% resolution of Auditor General (AG) findings contained on the AG action plan	Action plan developed on DMS 1323362	100% resolution of Auditor General (AG) findings contained on the AG action plan	
5.2	1.1.6.1	Adherence to Enterprise Risk Management (ERM) processes in accordance with the ERM Policy, Strategy and the Public Sector Risk Management Forum (PSRMF).	 a.) Signed off updated departmental risk register b.) Minutes of dept meetings discussion of risk management issues c.) Sign-off document as proof of endorsement by DMM for Departmental Strategic Risk Register 	Full compliance by the CFO (FS) department with the provisions of the ERM Policy, Strategy and PSRMF up to 30 Jun 2020		Quarterly risk assessment register is updated on DMS 991738		Quarterly updated and signed off departmental strategic risk register Quarterly dept meeting discussions on risks identified in the register	Quarterly risk assessment register is updated on DMS 991738	Quarterly updated and sign off departmental strategic risk register Quarterly dept meeting discussions on risks identifi in the register	d Quarterty risk assessment register is updated on DMS 991738	Quarterly updated and signed off departmental strategic risk register Quarterly dept meeting discussions on risks identified in the register	

Date:

	IDP	PERFORMANCE INDICATOR	UNIT OF MEASUREMENT	ANNUAL TARGET		QUARTER ENDING 30 SEPT		Q	JARTER ENDING 31 DEC			QUARTER ENDING 31 MARCH		QUARTER E 30 JUN	
					TARGET	ACTUAL	CORRECTIVE MEASURE	TARGET	ACTUAL	CORRECTIVE MEASURE	TARGET	ACTUAL	CORRECTIVE MEASURE	TARGET	ACTUAL
5.3	1.1.4	Processing of issues emanating from Operation Sukuma Sakhe structures affecting the Financial Services Department	CFO responses	100% processing of issues emanating from Operation Sukuma Sakhe structures affecting the Financial services Department up to 30 Jun 2020		No items on OSS for Financial Services		100% issues processed	No items on OSS for Financial Services		100% issues processed	No items on OSS for Financial Services		100% issues processed	
5.4	1.1.3	Implementation of Batho Pele Programme of action for the Financial Service Department		of action for FS 2019/2020 by 30 Jun 2020.	Finalize Batho Pele programme of action rollout plan for FS.	Siyasizane progress being monitored.		40% Implementation	Siyasizane progress being monitored.		60% Implementation	Siyasizane progress being monitored.		80% Implementation	
	1		Sign off by CFO	:		1			1			1			
			Date	:											
authent	tic, and I	information and documents referenced in as evidence fo have discussed the submitted information with all relevan Audit upon request by the Internal Auditors.													
Signed	by the Cl	FO:													

					QUARTER ENDING			QUARTER ENDING			UARTER ENDING		QUARTER E	
IDP	PERFORMANCE INDICATOR	UNIT OF MEASUREMENT	ANNUAL TARGET		30 SEPT	1		31 DEC			31 MARCH		30 JUN	
				TARGET	ACTUAL	CORRECTIVE MEASURE	TARGET	ACTUAL	CORRECTIVE MEASURE	TARGET	ACTUAL	CORRECTIVE MEASURE	TARGET	ACTL
	Good Governance and Public Participation													
1.1.2	Conduct Quarterly Performance reviews of all Managers (Level 19 – Level 22) in the EES Department	Copies of 5 performance plans Minutes of quarterly review of updated plans			Target met 4 Perfomamce appraisal done one level 22 is vacant DMS 1372155		First quarter performance review of Managers by 31 December 2019	Target met 5 performances reviewed of Managers	N/A	Second quarter performance review of Managers by 31 March 2020	Target met 5 performance plans reviewed of Managers	N/A	Third quarter performance review of Managers by 30 June 2020	
1.1	90% resolution of Auditor General (AG) findings contained on the AG action plan due within the area of responsibility of the DMM: EES by 30 Jun 2020		90% resolution of Auditor General (AG) findings by 30 Jun 2020	No target	There were no findings for the quarter but only information requests refer to DMS 1371175 and have been updated within the time frame		5% resolution of Auditor General (AG) findings contained on the AG action plan(excluding activities requiring additional budget and accepted Risk)	Target met 5 findings were found and resolved see DMS 137388, 137387, 137581, 137903, 137581	N/A	50% resolution of Auditor General (AG) findings contained on the AG action plan(excluding activities requiring additional budget and accepted Risk)	Nil for the quarter	N/A	80% resolution of Auditor General (AG) findings contained on the AG action plan(excluding activities requiring additional budget and accepted Risk)	
1.1.3	Implementation of Batho Pele Programme of action for the Electrical and Energy Services Department (EES)	Copy of finalized Batho Pele programme of action rollout plan for EES Quarterly progress on 2019/2020 implementation	80% Implementation of Batho Pele programme of action for EES department by 30 Jun 2020	Finalize Batho Pele programme of action rollout plan for EES.	Plan submitted for implementation awaiting for DMS 1371881		40% Implementation	Target met 40% reached, 3x visits to Ward 8 Ezikhaleni and Enseleni Library (16 October 2019) Ward 30 Vulindlela, Ward 27 - Phesheya school	N/A	60% Implementation	Nil for the quarter	N/A	95% expenditure Evidence of expenditure Project status reports	
1.1.6.1	Adherence to Enterprise Risk Management (ERM) processes in accordance with the ERM Policy, Strategy and the Public Sector Risk Management Forum (PSRMF).	a.) Signed off updated departmental risk register b.) Minutes of dept meetings discussion of risk management issues c.) Sign-off document as proof of endorsement by DMM for Departmental Strategic Risk Register	provisions of the ERM Policy, Strategy and		On DMS 991738 there are items that are due in the financial year 2019/2020 and have been updated .		Quarterly updated and signed off departmental strategic risk register Quarterly dept meeting discussions on risks identified in the register.	Target met DMS 991738 there are items that are due in the financial year 2019/2020 and have been updated .	N/A	Quarterly updated and signed off departmental strategic risk register Quarterly dept meeting discussions on risks identified in the register.	Target met DMS 991738/1126293 there are items that are due in the financial year 2019/2020 and have been updated .	N/A	Quarterly updated and signed off departmental strategic risk register Quarterly dept meeting discussions on risks identified in the register.	
1.1.4	% processing of issues emanating from Operation Sukuma Sakhe structures affecting the Electrical and Energy Services Department by 30 June 2019	List of all issues raised DMM responses	100% processing of issues emanating from Operation Sukuma Sakhe structures affecting the Electrical and Energy Services Department up to 30 June 2019	100% processing of issues	No issues relatin g to Sukuma Sakhe that were submitted		100% processing of issues	No issues relating to Sukuma Sakhe that were submitted	N/A	100% processing of issues	No issues relating to Sukuma Sakhe that were submitted	N/A	100% processing of issues	
1.1.1.5	Conduction of Job safety inspections as per planned inspection schedule	Record of Monthly Job Safety Inspection Reports Monthly Job Safety Inspection Reports	60 Job safety inspections conducted as per planned inspection schedule by 30 June 2020	15 Inspections	DMS 1371101 - Risk Assessments (EES - O & M) = 45 and Task Observations (EES - O & M) = 17		15 Inspections	Target met DMS 1298207, 1352747 and RPT 168413 - Risk Assessments and Task Observations (EES -) = 30	N/A	15 Inspections	Target met DMS 1371101 and DMS 1403082- (O&M) Risk Assessments = 57 and Task Observations = 17	N/A	15 Inspections	
	Electrical Infrastructure Services	Sign off by Manager/Head of Section: Date:												
2.1.1.2	% execution maintenance of electrical distribution network as per approved budget	Quarter report on maintenance and electrical distribution within 30 days after each quarter ends	85% of maintenance plan per approved budget by 30 Jun 2020	85% Execution of maintenance as per maintenance plan	Target met - 100% - RPT 167809 Planned =1296 and Actual =1296 which totals to 100%		85% Execution of maintenance as per maintenance plan	Target met 91.10% achieved Refer to RPT 168413 Planned = 506 and Actual = 461 totals to 91.10%	N/A	85% Execution of maintenance as per maintenance plan	Target met 96% achieved Refer to DMS 1403082 Planned = 550 and Actual = 530 totals to 100%	N/A	85% Execution of maintenance as per maintenance plan	
2.1.1.2	Improvement in the quality of life through household electricity- connection per approved budget Number of new households provided with new Electricity connections (Municipal supply) Ref T.2.15	 Quarterly report on new households connected within 30 days after each quarter ends 	80 new household connections connected to electricity network by 30 Jun 2020 102 additional households provided with electrical supply services by 30 Jun 2020	20 new household connections	15 new households were connected DMS 1371964	Delay on connections due to unavailability of materials from Stores during the implementation of SAP programme 71 applications and 15 household connected	20 new household connections	Target met and exceeded 87 household connected IR forms on DMS 1387397	N/A	20 new household- connections 0 new connections	Target met 12 new connections DMS 1403135	NA	20 new household connections 0 new connections	
.1.1.2	Non-technical electricity losses are kept within 8%.		Non-technical electricity losses are kept within 8% quarterly up to 30 Jun 2020	<8% per quarter	Target met 5% achieved for non technical losses RPT 167821 This figure is a draft report as it reflect July and August figures only. The submitted report number was not populated with September figure at the time of submission	For 2 months July and August .September awaiting for Billing section the third month losses will reflect after a month from October 2019 and will be	<8% per quarter	Target met 3% achieved for non technical losses DMS 1388255. This figure is a draft report as it reflect October and November figures only. The submitted report number was not populated with December figure at the time of submission	This is for the sales October / November 2019. The December consumption figures bill run will take place next week then I can complete the full quarter.	<8% per quarter	Target met 8% achieved for non technical losses RPT 168909. This figure is a draft report as it reflect January to March 2020 figures only.	N/A	<8% per quarter	
							1		1					

DEPARTMENT OF THE DEPUTY MUNICIPAL MANAGER ELECTRICITY AND ENERGY SERVICES

IDP	PERFORMANCE INDICATOR	UNIT OF MEASUREMENT	ANNUAL TARGET		QUARTER ENDING 30 SEPT			QUARTER ENDING 31 DEC			QUARTER ENDING 31 MARCH		QUARTER 30 JU	ENDING JNE
				TARGET	ACTUAL	CORRECTIVE MEASURE	TARGET	ACTUAL	CORRECTIVE MEASURE	TARGET	ACTUAL	CORRECTIVE MEASURE	TARGET	ACTUAL
3 2.1.1.2	Restoration of general street lighting faults within 72 hours (excludes lighting installations that have cable faults or stolen equipment).		90% of general street lighting faults are restored within 72 hours (excludes lighting installations that have cable faults or stolen equipment). Report quarterly statistics to Council up to 30 Jun 2020		Target not met 86% resored within 72 hours RPT 167898.	A contractor to be appointed to attend to backlog and maintenance of Streetlights in November 2019 as the requisition is already done	90% restored within72 hours	Target not met 76% restored within 72 hours Refer to RPT 168396	Target not achieved due to unavailability of materials and constant breakdown off fleet. A contractor is to be appointed via SCM once material is received.	90% restored within72 hours	Target not met 77% restored within 72 hours Refer to dms 1402982	Target not achieved due to unavailability of materials and constant breakdown of fleet. Awaiting contractor to proceed once lockdown is uplifted.	90% restored within72 hours	
4 5.2.1.6	Council	plans	Contract monitoring plan is in place and quarterly technical contract monitoring reports submitted to Council within 30 days after each quarter end up to 30 Jun 2020		Target met 100% contract monitoring reports submitted Refer to DMS 1307350		Implementation as per project plans Technical contract monitoring	Target met 100% contract monitoring reports submitted Refer to DMS 1307350		Implementation as per project plans Technical contract monitorin	Target met 100% contract monitoring reports submitted Refer to DMS 1307350 9	N/A	Implementation as per project plans Technical contract monitoring	
	Fleet Management													
.1 2.1.3.1	Replacement of Vehicles and Plant, Procurement of new plant in terms of Capital Budget 2018/2019	Quarterly report on vehicles/plant delivered Item submitted to portfolio committee within 30 days of each quarter end		0% of budgeted vehicles delivered	No target set for the quarter		10% of budgeted vehicles delivered	Target not met 2% achieved	Tender for procurement of vehicles on National Treasury RT 57 Transversal Contract will serve at BEC in February 2020	60% of budgeted vehicles delivered	Target not met 2% achieved DMS 1403088	The letters of award should be treated as official orders in order that the manufacturing process can start and Chassis Cabs reserved. The Covid 19 impact will however delay manufacturing quite substantially.	100% of budgeted vehicles delivered	
2 2.1.3.1	that can be dealt with by Workshops, but excludes major accident repairs)	Quarterly report on vehicles/plant delivered litem submitted to portfolio committee within 30 days of each quarter end Sign off by Manager/Head of Section:	85% fleet availability (This includes minor accident damage that can be dealt with by Workshops, but excludes major accident repairs)		Target no met 84% view DMS 1370922	The challenges experienced with SAP implementation, resulted in a severe backlog in ordering of spares and appointing service providers to perform repairs on vehicles and plant. Although the problem is not fully resolved, an interim measure has been put in place whereby orders can now be placed. The volumes of requisitions from Fleet is very high and the Supply Chain Management Unit does not have the capacity to execute all the Requisitions. Emergency meeting was held with the Supply Chain Management Unit, and measures discussed on how the challenges relating to SCM procedures can be mitigated, SCMU has indicated their willingness to assist in clearing the back log.	85% fleet availability	Target met 96% availability achieved Refer to DMS 1387825	N/A	85% fleet availability	Still await for SAP to finalize the works orders it will be available by 6 May 2020 .		85% fleet availability	
	Municipal Financial Viability							1						
1 5.1.1.4	Ensure execution of all capital projects provided for on the Capital Budget under the direct control of the department by 30 June 2020	Spending report per quarter	Execution of all capital projects (95% expenditure) relating to electricity infrastructure provided for on the Capital Budget (component 5) by 30 Jun 2020	Evidence of expenditure	Target met 7% as per invoices submitted to Finance and paid as confirmed. DMS 137956		30% expenditure Evidence of expenditure Project status reports	Target not met 18% achieved.	Ensure that all invoices under committed expenditure are paid in time. 22% of commitments	60% expenditure Evidence of expenditure Project status reports	Target not met 48% achieved.	for projects to be done and	95% expenditure Evidence of expenditure Project status reports	
		Sign off by DMM: Date:				<u> </u>	1	1		1	1		1	

	IDP	PERFORMANCE INDICATOR UNIT OF MEASUREMENT	ANNUAL TARGET		QUARTER ENDING 30 SEPT			QUARTER ENDING 31 DEC		Q	UARTER ENDING 31 MARCH		QUARTEF 30 J	
				TARGET	ACTUAL	CORRECTIVE MEASURE	TARGET	ACTUAL	CORRECTIVE MEASURE	TARGET	ACTUAL	CORRECTIVE MEASURE	TARGET	ACTUAL
		ed the submitted information with all relevant Managers. I agree to submit all documents for t by the Internal Auditors.			•	•	•							
Sig	ned by the DMN	<i>f</i> :												
Da	e:													

DEPARTMENT OF THE DEPUTY MUNICIPAL MANAGER INFRASTRUCTURE SERVICES

		•		SDBIP COM	MPONENT 3 - QUARTERLY PROJECTIONS O	F SERVICE DELIVERY	TARGETS AND PERF		DTE			1	1	
10	OP PERFORMANCE INDICATOR	UNIT OF MEASUREMENT	ANNUAL TARGET		QUARTER ENDING 30 SEPT			QUARTER ENDING 31 DEC		QUAR	TER ENDING 31 MARCH		QUARTER END	ING 30 JUNE
			Т	ARGET	ACTUAL	CORRECTIVE MEASURE	TARGET	ACTUAL	CORRECTIVE MEASURE	TARGET	ACTUAL	CORRECTIVE MEASURE	ACTUAL	ACTUA
	WATER AND SANITATION SERVICES													
2.1	Unplanned reticulation within 8hrs	Planned maintenance Plan Signed off job cards Quarterly reports	100% restoration of water supply for both Planned and Unplanned reticulation within 8hrs Quarterly to 30 Jun 2020		Targetmet 100% restoration within 8Hrs Average 4,4 hrs Refer to RPT 167826 Northern depot - Target met with an average of 5,27 hours. Southern Depot - Target met with an average of 4 Hours Western Depot - Target met with an average of 4 Hours.		100% restoration within 8Hr	100% restoration within 8Hrs Average 4.9 hrs Refer to RPT 168423. Northern depot - Target met with an average of 5,13 hours. Southern Depot - Target met with an average of 3,8 Hours	N/A	100% restoration within 8Hr	s Target met 100% restoration within 8Hrs Average 8 hrs Refer to RPT 168879. Northern depot - 5,51 hours. Southern Depot - 18 hours Western Depot - 3,22 Hours.	Target Met	100% restoration within 8Hrs	
	Planning and Strategy							Western Depot - Target met with an average of						
1 2	.1 Provision of water to additional households meeting- minimum standard. Number of new water connections meeting minimum standard Ref T 2. 3	Quarterly report Works orders issued and signed off	1-000-additional-households water connection and report-quarterly progress to 30-Jun 2020 400 additional households with water connection by 30 June 2020		Target not met. 56 Water Meters installed. Refer to RPT 167831 and DMS 1337901 for details. IR Forms are as follows: July (22) DMS 1360928 August (4) DMS 1366601 September (32) DMS 1370614	Currently there are no new development taking place in the City, hence we rely on customers physically coming to apply for new connections.	250water meters	Target not met. 67 Water Meters installed. Refer to RPT 168425 and DMS 1337901 for details. IR Forms are as follows: Oct (45) DMS 1377708 November (19) DMS 1385228 December (3) DMS 1388168	Currently there are no new development taking place in the City, hence we rely on customers physically coming to apply for new connections.	2 50 water meters 100 water meters	53 Water Meters installed. Refer to RPT 168884 and DMS 1337901 for details. IR Forms are as follows: Jan (21) DMS 1402819 Feb (16) DMS 1402825 Mar (16) DMS 1402826	Currently there are no new development taking place in the City, hence we rely on customers physically coming to apply for new connections.	300 water meters- 167 water meters	
2 2	.1 Eradication of sanitation backlogs by the provision of 1.800 additional households served with sanitation services by 30 June 2020	Quarterly report Verified Spreadsheet from consultants	Eradication of sanitation backlogs by the provision of 50 VIP's cont 1 800 additional households with sanitation services- and report quarterly progress up to 30 Jun 2020	estructed	0% Achieved. No Contractors on site.	Appointment of Contractors to assist on the construction of VIP toilets is in Progress.	200 VIP's constructed	0% Achieved. No Contractors on site.	Tender to appoint the Service Provider to assist on construction of VIP Toilets is in Progress.		Zero target for this Quarter.	N/A	1000 VIP's constructed 200 VIP's constructed	
	Number of new sewer connections meeting minimum standard (Construction of VIP's) Ref T 2. 10		200 VIP's constructed by 30 June 2020											
5.	1.1 Effective implementation and spending on WISG projects as per approved business plan by CoGTA	a) Quarterly report b) SDBIP component 5 spending	100% spending on WISG funding by the 30 Jun 5% expendite 2020	ture	For Water & Sanitation		30% expenditure	For Water & Sanitation		60% expenditure			100% expenditure	
2.1	4.1 Reduction of water losses to 21% by 30 June 2020 Maintain water losses at 25% up to 30 June 2020 Ref T 2. 6	Quarterly Report to Council.	Reduction of water losses to 21% by 30 Jun 2020 and report quarterly progress up to 30 Jun 2020 ≤23% losses Maintain water losses at 25% up to 30 Jun 2020 and report quarterly progress up to 30 Jun 2020 ≤	-	Target met. 23% water losses recorded Refer to DMS 1370837. (Jun, Jul & Aug		≤23% losses reported	The source of data is only received on the 20th of the month thus reporting can only be done after. See attached memo on DMS 1234513		≤22% losses reported Maintain water losses at 25%	Target met. 20% water losses recorded Refer to DMS 1370837. (Dec, Jan & Feb)		≤21% losses reported Maintain water losses at 25%	
	Scientific Services													
1 2.	1.3 Ensure that the quality of drinking water comply with the South African national standards at latest SANS 241	Water quality monitoring programme Quarterly Water Quality Reports Integrated Regulatory Information System (IRIS) on a monthly basis.	African national standards at latest SANS 241 and Drop Complia		Target met. 99,6 % compliance. See DMS 989652 for details. (Jun, Jul & Aug)		Between 95% and 99% Blue Drop Compliance (Sep, Oct & Nov)	Target met. 99,7 % compliance. See DMS 989652 for details. (Sep. Oct & Nov)		Between 95% and 99% Blu Drop Compliance (Dec, Jan & Feb)	e Target met. 99,85% compliance. See DMS 1402581 for details. (Dec, Jan & Feb)	Target Met	Between 95% and 99% Blue Drop Compliance (Mar, Apr & May)	
2.	 Ensure that the Wastewater Quality compliance is maintained at ≥90% as per Green Drop standard 	Water quality monitoring programme Quarterly Wastewater Quality Reports Green drop system	Wastewater Quality compliance is maintained at ≥90% compli ≥90% as per Green Drop standard and report (Jun, Jul & Al quarterly to 30 Jun 2020		Target not met. 75,33% compliance. See DMS 992519 for details. (Jun, Jul & Aug)	2019/2020 Capital Budget has been provided to adress plants which has highest Non - Conformances.	≥90% compliance (Sep, Oct & Nov)	Target not met. 75,4% compliance. See DMS 992519 for details. (Sep, Oct & Nov)		≥90% compliance (Dec, Jan & Feb)	Target not met. 84,30% compliance. See DMS 1402592 for details. (Dec, Jan & Feb)	Tender has been prepared and is currently on BAC for approval to adress plants which has highest Non - Conformances		
		Sign off by Manager/Head of Section			<u></u>	<u> </u>	<u></u>	<u> </u>	<u> </u>	<u></u>	1		<u> </u>	
	TRANSPORT ROADS AND STORMWATER													
	.1.5 Rehabilitation of tarred roads as per approved budget	Urban Roads Quarterly Reports Record of Road Rehabilitation	Ensure rehabilitation of 6.2 km of tarred roads by 30 0 km Rehabil Jun 2020 and report quarterly progress up to 30 Jun 2020		0km Rehabilitated RPT 167724 DMS 1172952		3 km Rehabilitated	0km Rehabilitated RPT 168373 DMS 1172952	Appointment pf panel of contractors in progress.	3.2 km Rehabilitated 0 km Rehabilitated	0km Rehabilitated RPT 168737 DMS 1172952	COVID-19 lockdown delays Contractor is appointed for surface Seals planned to commenced after the lock down.	0km Rehabilitated 15,4 km Rehabilitated	
2.1	1.5 Percentage of reported potholes fixed within standard Municipal response time (Re-defined from m ² of repairs to potholes and patching on urban tarred roads)	Closed works order Quarterly report	80% of repaid paved municipal roads 80% of repai municipal roa	ads	85% DMS 1198289 RPT 167724		80% of repaid paved municipal roads	89, 83% RPT 168373 DMS 1376779 DMS 1370697 DMS 1386042		80% of repaid paved municipal roads	98,10 % RPT 168737 DMS 1376779 DMS 1370697 DMS 1386042	Target was met.	80% of repaid paved municipal roads	
2.1	.1.5 Upgrade of Rural gravel road to surfaced road. (1,322km MIG and 2.4km Sustainable Rural road)	Transportation Planning Quarterly Reports Record of Road Rehabilitation	Upgrade of 3.722 km rural gravel road to surfaced 0.5 km roads road as approved per projects plans by 30 Jun 2020		2.471km RPT 167818 DMS 1172952		2,222 km roads upgraded	0MS 1386042 3.708kms DMS 1378539		0 km roads upgraded	DMS 1386042 951 m - DMV Phase 8 DMS 1378539 DMS 1172952	No targets was set for this quarter.	1.0 km roads upgraded	

I	DP PERFORMANCE INDICATOR	UNIT OF MEASUREMENT	ANNUAL TARGET		QUARTER ENDING 30 SEPT			QUARTER ENDING 31 DEC		QUAR	FER ENDING 31 MARCH		QUARTER ENDING	G 30 JUNE
				TARGET	ACTUAL	CORRECTIVE MEASURE	TARGET	ACTUAL	CORRECTIVE MEASURE	TARGET	ACTUAL	CORRECTIVE MEASURE	ACTUAL	ACTUAL
2.2 2.1	1.1.5 600 km of rural gravel roads maintenance (grading/ blading) as approved per projects plans	Rural Roads Quarterly Reports Rural Roads Depot Quarterly Reports	600 km of rural gravel roads be maintained (grading/ blading)	maintained	GRADING: Target achieved and exceeded 185.58km of gravel roads maintained. DMS 778909 RPT 167874 GRAVELLING: 4.50m		150 kms rural gravel roads maintained	56,576kms RPT 168485 DMS 778909 GRAVELLING: 17,565km RPT 168485 DMS 778909		150 kms rural gravel roads maintained	115.321 Km DMS 778909	Continuous breaking down of yellow plants. In future, Budget for plant hiring should considered in order to achieve monthly set targets	150 kms rural gravel roads maintained	
3.1 2.1	1.1.5 Planned maintenance on Storm water Draine and manha evers (incl. kerb inlets) maintained per approved project plans- Kilometres of Stormwater open drains maintained Ref T 2. 30		Ensure 100% of planned maintenance on Stormwater Drains executed by the 30 June 2020 Ensure planned maintenance of 46 km storm water open drains by 30 Jun 2020		Target not achieved 144m of open drains maintained. RPT 167905 DMS 1370697 DMS 1360362 DMS 1336857	Stormwater maintainence contract has expired. Implementation of new contract underway.	5 km Stormwater open drains maintained		Awaiting implementation of new s/w contract for planned mainlanance.	5 km Stormwater open drains maintained	287m RPT 168914 DMS 1376779 DMS 1370697 DMS 1386042	Awaiting commencement of quotations for the stormwater planned maintenance	20 km Stormwater open- drains maintained 37,286 km Stormwater open drains maintained	
3.2 2.1	I.1.5 Number of manholes maintained (Incl kerb inlets) Ref T 2. 31	Stormwater & Coastal Management Quarterly Reports Stormwater & Coastal Management Depo Quarterly Reports	Ensure maintenance of 1538 manhole covers (incl. kerb inlets) by 30 Jun 2020 Ensure maintenance of 1020 manhole covers (incl. kerb inlets) by 30 Jun 2020	maintained	Target not achieved 130 manholes maintained. RPT 167905 DMS 1370697 DMS 1360362 DMS 1336857	Stormwater maintainence contract has expired. Implementation of new contract underway.	319 manhole covers maintained	390 manholes maintained RPT DMS 1376697 DMS 1376779 DMS 1386042		319 manhole covers- maintained 250 manhole covers maintained	184 manholes maintained RPT 168914 DMS 1376779 DMS 13760697 DMS 1386042	Awaiting commencement of quotations for the stormwater planned maintenance	450-manhole-cevers- maintained 250 manhole covers maintained	
2.4 2.4	1.1.7 Construction of Pedestrian Bridges	a) Completion Certificate	4-pedestrian bridges constructed by 30 June 2019 3 pedestrian bridges constructed by 30 June 2020		3 Pedestrian bridges constructed with the following progress Ward 1 = 95% Ward 11 = 90% Ward 5 = 60% Overall project progress for all 3 bridges is 80% RPT 167905		1 pedestrian bridge	3 Pedestrian bridges constructed and completed RPT 168492		1 pedestrian bridge O pedestrian bridge	No target since the annual target was achieved in the first quarter	N/A	1 pedestrian bridge 0 pedestrian bridge	
,5,1 2.ť	I.1.5 Monthly Safety Inspections on all 17 km of Municipal owned rail sidings	Railway Sidings Quarterly Reports Railway Sidings Contractors & Consultants Monthly Inspection Reports	12 Safety Inspections on all 17 km of Municipal owned rail sidings by 30 Jun 2020		Target achieved 3 Inspections RPT 167725 DMS 1369594 DMS 1369595 DMS 1369615		3 Inspections	3 Inspections RPT 168374 DMS 1387437 DMS 1387432 DMS 1387441		3 Inspections	3 Inspections RPT 168738 DMS 1402549 DMS 1402551 DMS 1402558	Target was met.	3 Inspections	
,5,2 2.1	1.1.5 100% maintenance of findings resulting from monthly inspections by the 30 June 2020.	a.) Railway Sidings Quarterly Reports b) Railway Sidings Contractors & Consultants Monthly Inspection Reports	Ensure 100% maintenance of findings resulting from monthly inspections by up to 30 Jun 2020		100% maintained RPT 167725 DMS 1369594 DMS 1369595 DMS 1369615		100% maintained	100% maintained RPT 168374 DMS 1387437 DMS 1387432 DMS 1387432		100% maintained	100% maintained RPT 168738 DMS 1402549 DMS 1402551 DMS 1402558	Target was met.	100% maintained	
		Sign off by Manager/Head of Section Date												
3	ENGINEERING SUPPORT SERVICES Infrastructure and Asset Management													
3.1 5.2	2.1.2 Infrastructure maintained to a minimum standard. Asset health index not less than 50% per sector	a) Report by Sector Infrastructure Calculation	50% Health index	35% Health index	The Overall Health Grade of the Infrastructure Asset portfolio is 53%. The detail per service is contained in DMS 1371210		35% Health index	Project 95% completed. Final invoice held back and will be paid on Project delivery end of January 2020. Awarting Final Asset Managemen Plans and system integration completion. Draft Asset Management Plans are contained in DMS 1382286 for Water & Samitation, DMS 1382287 for Electricity Service, DMS 1382389 for Buildings and Facilities, DMS 1382390 Roads and Stormwater.	NA	40% Health index	Project 95% completed. Final invoice held back and will be paid on Project delivery end of January 2020. Awaiting Final Asset Managemen Plans and system integration completion. Draft Asset Management Plans are contained in DMS 1382386 for Water & Sanitalon, DMS 1382387 for Electricity Services, DMS 1382389 for Buildings and Facilities, DMS 1382390 Roads and Stormwater.		50% Health index	
.2.1 5.	 1.1 Execution and implementation of Capital projects (95% spend) as indicated in the IDP and SDBIP (component 5 on Civil Infrastructure projects. 		95% execution and implementation of Capital projects as indicated in the IDP and SDBIP (component 5) on Civil Infrastructure projects by 30 Jun 2020	5% expenditure Evidence of expenditure Project status reports	0% of budget spent. See DMS 1370748 and RPT 167858 for details.	Month end fiqures are crrently not available from finance department.	30% expenditure Evidence of expenditure Project status reports	35% of budget spent. See DMS 1387516 and RPT 168486 for details.	N/A	60% expenditure Evidence of expenditure Project status reports	75% of budget spent. See DMS 1402441 and RPT 168911 and RPT 168912 for details.		95% expenditure Evidence of expenditure Project status reports	
2.2 5.	1.1 Effective implementation and spending on MIG projects a per approved business plan by CoGTA	as a) Quarterly report b) SDBIP component 5 spending	100% spending on MIG funding by the 30 Jun 2020		Target met. 20% of total Mig budget spent. Awaiting report from finance.	Month end fiqures are crrently not available from finance department.	30% expenditure	Target met. 35% of budget spent. See DMS 1387516 and RPT 168486 for details.	N/A	60% expenditure	Quarter 3 target not achieved 54% MIG budget spend Budgeted amount of R 139988 000,00 and R 75 808 588,40 spend at 31 March 2020 RPT xxxx (CPC in progress). See DMS 1402441 and RPT 168912 for details.		100% expenditure	
,2,3 5.2	2.1.6 Contract monitoring plan in place and quarterly technical contract monitoring report submitted to Council	Quarterly report to council	technical contract monitoring report is submitted to Council by 30 Jun 2020	Implementation as per project plans Technical contract monitoring	Target met Contract Monitoring in place. See RPT 167921 for details.		Implementation as per project plans Technical contract monitoring	Target met Contract Monitoring in place. See RPT 168487 for details.	N/A	Implementation as per project plans Technical contract monitoring	Target met Contract Monitoring in place. See RPT 168912 for details.		Implementation as per project plans Technical contract monitoring	
	Building and Structures													

	100					QUARTER ENDING			QUARTER ENDING		0114.07			QUARTER END	
	IDP	PERFORMANCE INDICATOR	UNIT OF MEASUREMENT	ANNUAL TARGET		30 SEPT			31 DEC		QUART	ER ENDING 31 MARCH		QUARTER END	NG 30 JUNE
					TARGET	ACTUAL	CORRECTIVE MEASURE	TARGET	ACTUAL	CORRECTIVE MEASURE	TARGET	ACTUAL	CORRECTIVE MEASURE	ACTUAL	ACTUAL
4.1	2.1.1.7	Ensure planned maintenance is implemented as per Maintenance Plan and Budget allocation	Quarterly reports	Planned maintenance is implemented as per Maintenance Plan and Budget allocation by 30 Jun 2020	Quarterly Report on maintenance completed against maintenance plan and budget	Target met See RPT 167914 for Maintenance details		Quarterly Report on maintenance completed against maintenance plan and budget	Alban		Quarterly Report on maintenance completed against maintenance plan and budget	Target met See RPT 168908 for Maintenance details		Quarterly Report on maintenance completed against maintenance plan and budget	
			Sign off by Manager/Head of Section: Date:												
5		ADMINISTRATION, RISK AND DEPARTMENTAL MANAGEMENT													
5.1	1.1.1.5	Job safety inspections conducted as per planned inspection schedule by 30 June 2020 (Water and Sanitation 60, Transport, Roads and Stormwater 48 and Engineering Support 48)	Record of Monthly Job Safety Inspection Reports Monthly Job Safety Inspection Reports	156 on the Job safety inspections are conducted as per planned inspection schedule by 30 June 2020 (Water and Sanitation 60, Transport, Roads and Stormwater 48 and Engineering Support 48) report quarterly up to 30 Jun 2020	Water and Sanitation 15, Transport, Roads and Stormwater 12	WSS - 19 Job safety inspections, refer to DMS 1370741. TRSCMS 12 Job safety inspections, refer to DMS 1305633 ESS - 3 job safety inspections DMS 1367784 for details		39 INSPECTIONS: Water and Sanitation 15, Transport, Roads and Stormwater 12 Engineering Support 12	34 Inspections, refer to TRSCMS 12 Job safety inspections, refer to DMS 1306533 WSS - 19 Job safety inspections, refer to DMS 1370741. ESS - 3 job safety inspections DMS 1367784 for details		39 INSPECTIONS: Water and Sanitation 15, Transport, Roads and Stormwater 12 Engineering Support 12	WSS - 15 Job safety inspections, refer to DMS 1370741. ESS - 3 job safety inspections DMS 1367784 for details TRSCMS 12 Job safety inspections, refer to DMS 1305633. Inprogess	Target Met	39 INSPECTIONS: Water and Sanitation 15, Transport, Roads and Stormwater 12 Engineering Support 12	
5.2	1.1.6.1	Adherence to Enterprise Risk Management (ERM) processes in accordance with the ERM Policy, Strategy and the Public Sector Risk Management Forum (PSRMF).	register	Full compliance by the IS department with the provisions of the ERM Policy, Strategy and PSRMF up to 30 Jun 2020	off departmental strategic risk register Quarterly dept meeting discussions on risks identified	WSS - Updating of operational risk register in progress. DMS 1344507 TRSCMS - Updating of operational risk register in progress. DMS 1321187 ESS - Updating of operational risk register in progress. DMS 1367790		Quarterly updated and signed off departmental strategic risk register Quarterly dept meeting discussions on risks identified in the register.	TRSCMS operational risk register WSS - Updating of operational risk DMS 1321187 ESS - Updating of operational risk register in progress. DMS 1367790		Quarterly updated and signed off departmental strategic risk register Quarterly dept meeting discussions on risks identified in the register.	WSS - Updating of operational risk DMS 1321187 ESS - Updating of operational risk register in progress. DMS 1367790 TRSCMS - Updating of operational risk register in progress. DMS 1321187. Inprogess	Target Met	Quarterly updated and signed off departmental strategic risk register Quarterly dept meeting discussions on risks identified in the register.	
5.3	1.1.7.2			90% resolution of Auditor General (AG) findings by 30 Jun 2020		WSS - No findings on AG Action Plan, refer to DMS 1254757. TRSCMS - 0 findings on AG Action plan ESS - 0 findings on AG Action plan		5% resolution of Auditor General (AG) findings contained on the AG action plan(excluding activities requiring additional budget and accepted Risk)	WSS - No findings on AG Action Plan, refer to DMS 1254757 ESS - 0 findings on AG Action plan		50% resolution of Auditor General (AG) findings contained on the AG action plan(excluding activities requiring additional budget and accepted Risk)	WSS - No findings on AG Action Plan ESS - 0 findings on AG Action plan TRSCMS - 0 findings on AG Action plan .	Target Met	90% resolution of Auditor General (AG) findings contained on the AG action plan(excluding activities requiring additional budget and accepted Risk)	
5.4	1.1.4	% processing of issues emanating from Operation Sukuma Sakhe structures affecting the Infrastructure Services Department	DMM responses	100% resolution of operation Sukuma Sakhe issues affecting the Electricity and Energy Services Department by 30 June 2020	100% Execution of Sukuma Sakhe issues	WSS - No issues received from Operation Sukuma Sakhe TRSCMS - No issues received from Operation Sukuma Sakhe		100% Execution of Sukuma Sakhe issues	WSS - No issues received from Operation Sukuma Sakhe		100% Execution of Sukuma Sakhe issues	WSS - No issues received from Operation Sukuma Sakhe ESS - No issues received from Operation Sukuma Sakhe TRSCMS - No issues received from Operation Sukuma Sakhe	N/A	100% Execution of Sukuma Sakhe issues	
			Sign off by DMM: Date:												
auther	tic, and I ha	formation and documents referenced in as evidence for t ave discussed the submitted information with all relevant dit upon request by the Internal Auditors.													
ligned	l by the DMI	М:													

38														A
SE	RVICE	DELIVERY BUDGE	FIMPLEMENTATION PLAN - COMPONENT 4	- CAPITAI	L									
NO	mSCOA FUNCTION (FX) (SAP)	MSCOA SUB-FUNCTION DESCRIPTION	DETAILED PROJECT DESCRIPTION (QUANTITY & LOCATION - OUTPUTS & OUTCOMES)	UM-SAP Commitment Item	UM-SAP PROJECT	FUNDING	WARD LOCATION	WARD BENEFITTING	ADJUSTED BUDGET 2019/20	SUPPLEMENTS/ (RETURNS)	VIREMENTS	SYSTEM BUDGET	ACTUAL YTD AT 31/03/2020	PERCENTAGE SPENT OF ADJUSTED BUDGET
	CN	Roads - Urban Roads	FURNITURE - ROADS SECTION	1003030100	N/CNBDA1.185	CAPITAL REPLACEMENT RESERVES	1	1	50 000			50 000	49 095	98%
:	AD	Municipal Buildings	UPGRADE AND RENOVATION TO ROADS AND STORM WATER DEPOTS	1003010100	N/ADBDA1.183	CAPITAL REPLACEMENT RESERVES	1	1	150 000			150 000	-	0%
;	S CN	Roads - Urban Roads	UPGRADE & SIGNALISE OF INTERSECTION WITHIN THE CITY OF UMHLATHUZE KNORHAAN BAAI AND ANGLERS ROD	1001020100	I/CNBD01.182	CAPITAL REPLACEMENT RESERVES	1	1	3 400 000			3 400 000	2 782 483	82%
	CN	Roads - Urban Roads	UPGRADE & SIGNALISE OF INTERSECTION WITHIN THE CITY OF UMHLATHUZE KNORHAAN BAAI AND ANGLERS ROD	1001020100	I/CNAM01.001	BORROWING	1	1	2 100 000			2 100 000	-	0%
	CC	Economic Development/Planning	ALKANDSTRAND DETAILED PLANNING & DESIGN	1001080200	N/CCBDA1.002	CAPITAL REPLACEMENT RESERVES	1	WHOLE OF MUNICIPALITY	1 000 000			1 000 000	-	0%
	CN	Roads - Urban Roads	CONSTRUCTION OF STEEL BRIDGE	1001020200	I/CNAM02.001	BORROWING	1	WHOLE OF MUNICIPALITY	3 000 000			3 000 000	-	0%
	DN	Water Distribution - Urban Water	UPGRADING OF VALVES IN BIRDSWOOD	1001030700	I/DNBD02.224	CAPITAL REPLACEMENT RESERVES	2	4	700 000			700 000	-	0%
;	5 DN	Water Distribution - Urban Water	MEERENSEEPIPE REPLACEMENT (WSIG) (PHASE I)	1001030700	I/DNAO02.241	GOVERNMENT - NATIONAL	2	1, 2, 3, 4	12 000 000			12 000 000	-	0%
9	DI	Sewerage - Sewerage Network	VELDENVLEI PUMP STATION (GENERATOR)	1001050100	I/DIBD02.206	CAPITAL REPLACEMENT RESERVES	2	1,2,3,4	1 327 000			1 327 000	-	0%
10	DN	Water Distribution - Urban Water	VELDENVLEI PIPE REPLACEMENT (WSIG) (PHASE I)	1001030700	I/DNAO02.242	GOVERNMENT - NATIONAL	2	2, 3, 4, 5	10 000 000			10 000 000	-	0%
1	DO	Water Distribution - Water Demand Management	NEW WATER METERS	1001030800	I/DOBD02.253	CAPITAL REPLACEMENT RESERVES	2	WHOLE OF MUNICIPALITY	4 000 000			4 000 000	6 246 885	156%
12	DN	Water Distribution - Urban Water	WATER LOSS AND DROUGHT RELIEF PROJECT	1001030700	I/DNBD02.223	CAPITAL REPLACEMENT RESERVES	2	WHOLE OF MUNICIPALITY	500 000			500 000	856 941	171%
1:	DN	Water Distribution - Urban Water	PACKAGE PLANT	1001030700	I/DNBDA1.003	CAPITAL REPLACEMENT RESERVES	2	WHOLE OF MUNICIPALITY	5 000 000			5 000 000	4 999 693	100%
14	DC	Solid Waste Removal	SKIPS	1003050100	N/DCBD02.038	CAPITAL REPLACEMENT RESERVES	2	WHOLE OF MUNICIPALITY	2 200 000			2 200 000	1 821 500	83%
1	DN	Water Distribution - Urban Water	200 STATIC TANKS	1001030700	I/DNBD02.235	CAPITAL REPLACEMENT RESERVES	2	WHOLE OF MUNICIPALITY	500 000			500 000	-	0%
1	AD	Municipal Buildings	RENOVATE AND UPGRADE OFFICES FOR ALL DEPOTS:NORTH,SOUTH, WEST, MECHANICAL	1003010100	N/ADBD02.185	CAPITAL REPLACEMENT RESERVES	2	WHOLE OF MUNICIPALITY	1 500 000			1 500 000	942 355	63%
1		Sports Grounds and Stadiums - Stadium	UMHLATHUZE STADIUM MASTER PLAN	1002020200	N/DBBD02.079	CAPITAL REPLACEMENT RESERVES	2	WHOLE OF MUNICIPALITY	2 835 000		(987 100)	1 847 900	1 094 252	59%
18	DO	Water Distribution - Water Demand Management	BULK MASTER PLAN - SEWER	1001030600	I/DOBD02.252	CAPITAL REPLACEMENT RESERVES	2	WHOLE OF MUNICIPALITY	1 000 000			1 000 000	-	0%
1	DH	Sewerage - Pumpstations	REPLACEMENT OF PUMPS	1001050100	I/DHBD02.199	CAPITAL REPLACEMENT RESERVES	2	WHOLE OF MUNICIPALITY	2 000 000			2 000 000	-	0%
2	CN	Roads - Urban Roads	EMPANGENI "A" TAXI RANK	1002012100	N/CNBD05.169	CAPITAL REPLACEMENT RESERVES	5	5,7,8,9,20,23,24,26,27 ,29,30	368 800			368 800	-	0%
2	AD	Municipal Buildings	RENOVATION OF ESIKHALENI FINANCE SATELLITE OFFICE (H2)	1003010100	N/ADBDA1.003	CAPITAL REPLACEMENT RESERVES	8	5,6,7,8	973 100			973 100	908 385	93%
2	AD	Municipal Buildings	RENOVATION OF ESIKHALENI FINANCE SATELLITE OFFICE (H2)	1003010100	N/ADAMA1.004	BORROWING	8	5,6,7,8	1 641 400			1 641 400	152 248	9%

<u>39</u>			•											A
NO	mSCOA FUNCTION (FX) (SAP)	MSCOA SUB-FUNCTION DESCRIPTION	DETAILED PROJECT DESCRIPTION (QUANTITY & LOCATION - OUTPUTS & OUTCOMES)	UM-SAP Commitment Item	UM-SAP PROJECT	FUNDING	WARD LOCATION	WARD BENEFITTING	ADJUSTED BUDGET 2019/20	SUPPLEMENTS/ (RETURNS)	VIREMENTS	SYSTEM BUDGET	ACTUAL YTD AT 31/03/2020	PERCENTAGE SPENT OF ADJUSTED BUDGET
23	DI	Sewerage - Sewerage Network	DUMISANI MAKHAYE VILLAGE BULK SERVICES (SANITATION)	1001050200	I/DIAMA1.001	BORROWING	9	9	3 841 800			3 841 800	-	0%
24	DN	Water Distribution - Urban Water	EMPANGENI MEGA HOUSING BULK SERVICES (WATER)	1001030600	I/DNBDA1.001	CAPITAL REPLACEMENT RESERVES	9.23	9.23	138 100			138 100	71 681	52%
25	DO	Sewerage - Sewerage Network	eMPEMBENI RESERVOIR	1001030300	I/DOBD13.254	CAPITAL REPLACEMENT RESERVES	13	13	1 000 000			1 000 000	431 700	43%
26	BT	Housing	ROOF REPLACEMENT - ESIKHALENI FLATS	1003040200	N/BTAM17.001	BORROWING	21	WHOLE OF MUNICIPALITY	6 339 900			6 339 900	-	0%
27	AD	Municipal Buildings	DESIGN AND CONSTRUCTION OF SMME RETAIL PARKS (ESIKHALENI) - PHASE 1	1002010100	N/ADBD21.001	CAPITAL REPLACEMENT RESERVES	21	WHOLE OF MUNICIPALITY	11 319 200			11 319 200	-	0%
28	DN	Water Distribution - Urban Water	EMPANGENI PIPE REPLACEMENT	1001030700	I/DNBDA1.002	CAPITAL REPLACEMENT RESERVES	23	23	5 013 800			5 013 800	8 238 583	164%
29	DI	Sewerage - Sewerage Network	AQUADENE BULK SERVICES (SANITATION)	1001050200	I/DIBD04.001	CAPITAL REPLACEMENT RESERVES	26	26	449 400			449 400	-	0%
30	AL	Electricity Distribution	AQUADENE DEVELOPMENT	1001010700	I/ALAM26.119	BORROWING	26	26	494 200			494 200	-	0%
31	AL	Electricity Distribution	AQUADENE DEVELOPMENT	1001010700	I/ALBD26.120	CAPITAL REPLACEMENT RESERVES	26	26	12 214 000		(3 400 000)	8 814 000	7 599 289	86%
32	AL	Electricity Distribution	ELECTRICAL TESTING EQUIPMENT	1003050100	N/ALBDA1.001	CAPITAL REPLACEMENT RESERVES	26	26	2 700 000			2 700 000	-	0%
33		Community Parks (including Nurseries)	REPLACEMENT OF SLASHERS	1003050100	N/CTBD26.064	CAPITAL REPLACEMENT RESERVES	26	WHOLE OF MUNICIPALITY	200 000			200 000	189 855	95%
34	DI	Sewerage - Sewerage Network	UPGRADE - VULINDLELA SEWER PIPELINE	1001050200	I/DIBD30.208	CAPITAL REPLACEMENT RESERVES	30	30	6 300 000			6 300 000	224 678	4%
35	CN	Roads - Urban Roads	ROADS RESEALING	1001020100	I/CNBDA1.175	CAPITAL REPLACEMENT RESERVES	1, 2, 4, 7, 9, 17,23, 28	1, 2, 3, 4, 6, 7, 8,9, 14,15,16, 17,18,19, 20, 21, 22, 23, 24, 26	9 943 000			9 943 000	2 163 017	22%
36	DM	Water Distribution - Rural Water	RURAL/SEMI-URBAN AREAS	1001030700	I/DMAHA1.158	INTEGRATED URBAN DEVELOPMENT GRANT	10,11,16,17,19,20,21	10,11,16,17,19,20,21	16 940 000		4 000 000	20 940 000	17 138 639	82%
37	DM	Water Distribution - Rural Water	NEW WATER METERS (RURAL) - KWA-DUBE TRADITIONAL AREAS	1001080200	I/DMBDA1.221	CAPITAL REPLACEMENT RESERVES	14,15,16	14,15,16	1 000 000			1 000 000	988 538	99%
38	CN	Roads - Urban Roads	ESIKHALENI INTERSECTION	1001020100	I/CNAMA1.182	BORROWING	14.16.21	14.16.21	538 500			538 500	-	0%
39	CN	Roads - Urban Roads	ESIKHALENI INTERSECTION	1001020100	I/CNBDA1.170	CAPITAL REPLACEMENT RESERVES	14.16.21	14.16.21	37 544 900			37 544 900	34 858 212	93%
40	AP	Street Lighting	HIGH MAST LIGHTING INSTALLATION (TRADITIONAL AREAS)	1001010800	I/APBDA1.128	CAPITAL REPLACEMENT RESERVES	15-19,30	15-19,30	13 671 100			13 671 100	10 734 899	79%
41	DN	Water Distribution - Urban Water	NSELENI PIPE REPLACEMENT (WSIG) (PHASE II)	1001030700	I/DNAOA1.239	GOVERNMENT - NATIONAL	2, 3, 4	2, 3, 4	8 000 000			8 000 000	836 070	10%
42	CN	Roads - Urban Roads	UPGRADE & NEW BULK SERVICES MEGA HOUSING	1001020100	I/CNBDA1.180	CAPITAL REPLACEMENT RESERVES	23 & 26	23 & 26	4 000 000			4 000 000	709 613	18%
43	CN	Roads - Urban Roads	TRAFFIC CALMING	1001020200	I/CNBDA1.179	CAPITAL REPLACEMENT RESERVES	3,7,16,19,23,26,27,28	3,7,16,19,23,26,27,28	735 800			735 800	-	0%
44	DN	Water Distribution - Urban Water	NTAMBANANA WATER RETICULATION	1001030700	I/DNBDA1.238	CAPITAL REPLACEMENT RESERVES	31, 32, 33, 34	31, 32, 33, 34	62 000 000			62 000 000	8 407 020	14%
45	CN	Roads - Urban Roads	BUS SHELTERS & LAYBYES - ALL AREAS	1001020200	I/CNBDA1.166	CAPITAL REPLACEMENT RESERVES	4,5,7,8,18,23,27	4,5,7,8,18,23,27	660 500			660 500	-	0%
46	DI	Sewerage - Sewerage Network	EMPANGENI OUTFALL SEWER	1001050400	I/DIAHA1.158	INTEGRATED URBAN DEVELOPMENT GRANT	5,12,13,14,15,22,16,1 8,19,20,22	5,12,13,14,15,22,16,1 8,19,20,22	21 000 000			21 000 000	26 081 108	124%
voor														

40			• • • • • • • • • • • • • • • • • • •											A
NO	mSCOA FUNCTIOI (FX) (SAP		DETAILED PROJECT DESCRIPTION (QUANTITY & LOCATION - OUTPUTS & OUTCOMES)	UM-SAP COMMITMENT ITEM	UM-SAP PROJECT	FUNDING	WARD LOCATION	WARD BENEFITTING	ADJUSTED BUDGET 2019/20	SUPPLEMENTS/ (RETURNS)	VIREMENTS	SYSTEM BUDGET	ACTUAL YTD AT 31/03/2020	PERCENTAGE SPENT OF ADJUSTED BUDGET
47	7 DI	Sewerage - Sewerage Network	MZINGAZI SEWER	1001050400	I/DIAHA1.159	INTEGRATED URBAN DEVELOPMENT GRANT	5,12,13,14,15,22,16,1 8,19,20,22	5,12,13,14,15,22,16,1 8,19,20,22	15 905 800		(4 000 000)	11 905 800	8 958 194	75%
48	B DI	Sewerage - Sewerage Network	RURAL SANITATION	1001050200	I/DIAHA1.157	INTEGRATED URBAN DEVELOPMENT GRANT	5,12,13,14,15,22,16,1 8,19,20,22	5,12,13,14,15,22,16,1 8,19,20,22	5 129 400			5 129 400	2 084 807	41%
49) DI	Sewerage - Sewerage Network	MANDLANZINI AGRI VILLAGE SEWER	1001050400	I/DIAHA1.160	INTEGRATED URBAN DEVELOPMENT GRANT	5,12,13,14,15,22,16,1 8,19,20,22	5,12,13,14,15,22,16,1 8,19,20,22	14 905 800			14 905 800	5 700 357	38%
50) CP	Taxi Ranks	NSELENI TAXI RANK	1002012100	N/CPAMA1.001	BORROWING	5,6,7,8	5,6,7,8	90 600			90 600	-	0%
5	СР	Taxi Ranks	NSELENI TAXI RANK	1002012100	N/CPBDA1.001	CAPITAL REPLACEMENT RESERVES	5,6,7,8	5,6,7,8	5 300 000	5 240 800		10 540 800	8 188 383	78%
52	2 CC	Economic Development/Planning	DESIGN AND CONSTRUCTION OF CENTRAL INDUSTRIAL AREA LINK ROAD	1001020100	I/CCAHA1.013	INTEGRATED URBAN DEVELOPMENT GRANT	WHOLE OF MUNICIPALITY	WHOLE OF MUNICIPALITY	30 000 000		(30 000 000)	-	-	
50	3 AL	Electricity Distribution	ELECTRIFICATION OF EMPANGENI MEGA HOUSE PROJECT PHASE 1	1001010700	I/ALAHA1.121	INTEGRATED URBAN DEVELOPMENT GRANT	WHOLE OF MUNICIPALITY	WHOLE OF MUNICIPALITY	6 483 000		(6 483 000)	-	-	
54	BL	Administrative and Corporate Support	EQUIPMENT FOR LEGAL SERVICES	1003050100	N/BLBDA1.087	CAPITAL REPLACEMENT RESERVES	WHOLE OF MUNICIPALITY	WHOLE OF MUNICIPALITY	3 300			3 300	-	0%
55	5 CQ	Police Forces, Traffic and Street Parking Control	CAMERAS FOR EVIDENCE COLLECTION	1003050100	N/CQBDA1.045	CAPITAL REPLACEMENT RESERVES	WHOLE OF MUNICIPALITY	WHOLE OF MUNICIPALITY	10 000			10 000	-	0%
56	6 AC	Halls	NSELENI HALL UPGRADE	1002010100	N/ACBDA1.001	CAPITAL REPLACEMENT RESERVES	WHOLE OF MUNICIPALITY	WHOLE OF MUNICIPALITY	957 500			957 500	944 097	99%
5	AD	Municipal Buildings	REPLACEMENT OF AIRCONDITIONER (LABOUR RELATIONS)	1003010100	N/ADBDA1.090	CAPITAL REPLACEMENT RESERVES	WHOLE OF MUNICIPALITY	WHOLE OF MUNICIPALITY	14 000			14 000	-	0%
58	B BJ	Training and Industrial Relations	OFFICE EQUIPMENT (BLOW BREATHALIZER)	1003050100	N/BJBDA1.001	CAPITAL REPLACEMENT RESERVES	WHOLE OF MUNICIPALITY	WHOLE OF MUNICIPALITY	16 000			16 000	-	0%
59) CC	Economic Development/Planning	FURNITURE CITY DEVELOPMENT	1003030100	N/CCBDA1.003	CAPITAL REPLACEMENT RESERVES	WHOLE OF MUNICIPALITY	WHOLE OF MUNICIPALITY	19 900			19 900	-	0%
60) BK	Information Technology	IT EQUIPMENT : BACKUP BATTERY	1003050100	N/BKBDA1.004	CAPITAL REPLACEMENT RESERVES	WHOLE OF MUNICIPALITY	WHOLE OF MUNICIPALITY	20 000			20 000	-	0%
6	сс	Economic Development/Planning	EMPANGENI BUSINESS HUB	1003010100	N/CCAHA1.011	INTEGRATED URBAN DEVELOPMENT GRANT	WHOLE OF MUNICIPALITY	WHOLE OF MUNICIPALITY	500 000			500 000	475 838	95%
62	2 BI	Occupational Clinic	OCCUPATIONAL HEALTH CLINIC	1003010100	N/BIAMA1.001	BORROWING	WHOLE OF MUNICIPALITY	WHOLE OF MUNICIPALITY	1 500 000			1 500 000	1 475 192	98%
63	вк	Information Technology	LAPTOPS AND 2 SCREENS (EAP)	1003020100	N/BKBDA1.097	CAPITAL REPLACEMENT RESERVES	WHOLE OF MUNICIPALITY	WHOLE OF MUNICIPALITY	25 000			25 000	-	0%
64	AE	Libraries and Archives	MACHINERY AND EQUIPMENT - LIBRARIES	1003050100	N/AEBDA1.001	CAPITAL REPLACEMENT RESERVES	WHOLE OF MUNICIPALITY	WHOLE OF MUNICIPALITY	30 000			30 000	-	0%
65	5 CS	Beaches and Jetties	HIGH PRESSURE HOSE	1003050100	N/CSBDA1.061	CAPITAL REPLACEMENT RESERVES	WHOLE OF MUNICIPALITY	WHOLE OF MUNICIPALITY	30 000			30 000	-	0%
66	б ВК	Information Technology	DATA POINTS NEW / ADDITIONAL	1001090100	I/BKBDA1.100	CAPITAL REPLACEMENT RESERVES	WHOLE OF MUNICIPALITY	WHOLE OF MUNICIPALITY	31 000			31 000	-	0%
67	Z AI	Marketing and Customer Relations	TOOLS FOR CUSTOMER SERVICES AND PLANNING	1003050100	N/AIBDA1.153	CAPITAL REPLACEMENT RESERVES	WHOLE OF MUNICIPALITY	WHOLE OF MUNICIPALITY	36 200			36 200	-	0%
68	B AL	Electricity Distribution	ENERGY SAVING INITIATIVE	1001010800	I/ALBDA1.125	CAPITAL REPLACEMENT RESERVES	WHOLE OF MUNICIPALITY	WHOLE OF MUNICIPALITY	8 675 800			8 675 800	8 638 199	100%
69) AD	Municipal Buildings	MUNICIPAL HOUSING	1003040100	N/ADAMA1.001	BORROWING	WHOLE OF MUNICIPALITY	WHOLE OF MUNICIPALITY	38 300			38 300	-	0%
70) BJ	Training and Industrial Relations	EVACUATION CHAIR (OHS)	1003030100	N/BJBDA1.093	CAPITAL REPLACEMENT RESERVES	WHOLE OF MUNICIPALITY	WHOLE OF MUNICIPALITY	40 000			40 000	-	0%
~~~	000 1 via													

41															A
N	) FU	nSCOA INCTION X) (SAP)	MSCOA SUB-FUNCTION DESCRIPTION	DETAILED PROJECT DESCRIPTION (QUANTITY & LOCATION - OUTPUTS & OUTCOMES)	UM-SAP COMMITMENT ITEM	UM-SAP PROJECT	FUNDING	WARD LOCATION	WARD BENEFITTING	ADJUSTED BUDGET 2019/20	SUPPLEMENTS/ (RETURNS)	VIREMENTS	SYSTEM BUDGET	ACTUAL YTD AT 31/03/2020	PERCENTAGE SPENT OF ADJUSTED BUDGET
	71	AD	Municipal Buildings	AIRCONDITIONERS FOR PUBLIC SAFETY (TRAFFIC)	1003030100		CAPITAL REPLACEMENT RESERVES	WHOLE OF MUNICIPALITY	WHOLE OF MUNICIPALITY	-		40 000	40 000	-	0%
	72	AD	Municipal Buildings	SUPPLY AND INSTALLATION OF ROLLERS DOORS	1003010100	N/ADBDA1.002	CAPITAL REPLACEMENT RESERVES	WHOLE OF MUNICIPALITY	WHOLE OF MUNICIPALITY	45 000			45 000	-	0%
	73	AD	Municipal Buildings	SCM SECOND FLOOR (INCL FURNITURE AND IT EQUIPMENT)	1003010100	N/ADBDA1.004	CAPITAL REPLACEMENT RESERVES	WHOLE OF MUNICIPALITY	WHOLE OF MUNICIPALITY	45 500			45 500	-	0%
	74	C Y	Recreational Facilities - Swimming Pools	CASH REGISTERS	1003050100	N/CYBDA1.070	CAPITAL REPLACEMENT RESERVES	WHOLE OF MUNICIPALITY	WHOLE OF MUNICIPALITY	50 000			50 000	-	0%
	75	BI	Occupational Clinic	OCCUPATIONAL HEALTH CLINIC	1003010100	N/BIBDA1.001	CAPITAL REPLACEMENT RESERVES	WHOLE OF MUNICIPALITY	WHOLE OF MUNICIPALITY	56 500			56 500	-	0%
	76	CN	Roads - Urban Roads	ROADS RESEALING	1001020100	I/CNAM02.002	BORROWING	WHOLE OF MUNICIPALITY	WHOLE OF MUNICIPALITY	57 600			57 600	-	0%
	77		Police Forces, Traffic and Street Parking Control	EQUIPMENT FOR TRAFFIC	1003050100	N/CQBDA1.040	CAPITAL REPLACEMENT RESERVES	WHOLE OF MUNICIPALITY	WHOLE OF MUNICIPALITY	70 000			70 000	10 600	15%
;	78	AC	Halls	FURNITURE FOR MANCENCE HALL	1003030100	N/ACBDA1.002	CAPITAL REPLACEMENT RESERVES	WHOLE OF MUNICIPALITY	WHOLE OF MUNICIPALITY	60 000			60 000	-	0%
	79	AD	Municipal Buildings	AIRCONDITIONERS FOR PUBLIC SAFETY (TRAFFIC)	1003010100	N/ADBDA1.001	CAPITAL REPLACEMENT RESERVES	WHOLE OF MUNICIPALITY	WHOLE OF MUNICIPALITY	61 000			61 000	-	0%
8	80	DR	Fin. Management Grant Interns	PROCUREMENT OF SMART TVS FOR BOARDROOMS	1003020100	N/DR13A1.001	GOVERNMENT - NATIONAL	WHOLE OF MUNICIPALITY	WHOLE OF MUNICIPALITY	62 000			62 000	-	0%
8	81	CR	Road and Traffic Regulation	EQUIPMENT FOR TRAFFIC LICENSING	1003050100	N/CRBDA1.041	CAPITAL REPLACEMENT RESERVES	WHOLE OF MUNICIPALITY	WHOLE OF MUNICIPALITY	75 200			75 200	8 656	12%
8	82	AD	Municipal Buildings	AIR CONDITIONERS FOR ENGINEERING SUPPORT SERVICES	1003010100	N/ADBDA1.155	CAPITAL REPLACEMENT RESERVES	WHOLE OF MUNICIPALITY	WHOLE OF MUNICIPALITY	70 000			70 000	-	0%
ş	83	AE	Libraries and Archives	RICHARDS BAY LIBRARY - UPGRADING AND RENOVATION	1002011000	N/AEBDA1.051	CAPITAL REPLACEMENT RESERVES	WHOLE OF MUNICIPALITY	WHOLE OF MUNICIPALITY	430 000			430 000	348 889	81%
ş	84	AC	Halls	DESIGN OF HLANGANANI HALL	1002010100	N/ACBDA1.050	CAPITAL REPLACEMENT RESERVES	WHOLE OF MUNICIPALITY	WHOLE OF MUNICIPALITY	-		452 500	452 500	371 250	82%
8	85	BK	Information Technology	PERMIT CARD PRINTER	1003050100	N/BKBDA1.006	CAPITAL REPLACEMENT RESERVES	WHOLE OF MUNICIPALITY	WHOLE OF MUNICIPALITY	92 000			92 000	-	0%
ş	86		Police Forces, Traffic and Street Parking Control	INDUSTRIAL PRINTER FOR TRAFFIC ADMIN	1003050100	N/CQBDA1.043	CAPITAL REPLACEMENT RESERVES	WHOLE OF MUNICIPALITY	WHOLE OF MUNICIPALITY	98 000			98 000	-	0%
ş	87	CY	Recreational Facilities - Swimming Pools	LANE REELS	1003050100	N/CYBDA1.069	CAPITAL REPLACEMENT RESERVES	WHOLE OF MUNICIPALITY	WHOLE OF MUNICIPALITY	100 000			100 000	-	0%
8	88	AD	Municipal Buildings	AIRCONDITIONER - WATER AND SANITATION SERVICES	1003010100	N/ADBDA1.186	CAPITAL REPLACEMENT RESERVES	WHOLE OF MUNICIPALITY	WHOLE OF MUNICIPALITY	100 000			100 000	-	0%
8	89	CS	Beaches and Jetties	PORTABLE TOWER X 2	1003050100	N/CSBDA1.058	CAPITAL REPLACEMENT RESERVES	WHOLE OF MUNICIPALITY	WHOLE OF MUNICIPALITY	150 000		(40 000)	110 000	-	0%
ę	90	AL	Electricity Distribution	MV ELECTRICAL NETWORK REFUBISHMENT	1001010700	I/ALAMA1.149	BORROWING	WHOLE OF MUNICIPALITY	WHOLE OF MUNICIPALITY	128 200			128 200	-	0%
9	91	AD	Municipal Buildings	REFURBISHMENT OF INSTALLING COUNTERS OF ELECTRICITY CUSTOMER SERVICES	1003010100	N/ADBDA1.149	CAPITAL REPLACEMENT RESERVES	WHOLE OF MUNICIPALITY	WHOLE OF MUNICIPALITY	128 200			128 200	-	0%
9	92	AL	Electricity Distribution	JOHN ROSS/EMPANGENI MAIN ROAD STREETLIGHTING INSTALLATION	1001010800	I/ALBDA1.137	CAPITAL REPLACEMENT RESERVES	WHOLE OF MUNICIPALITY	WHOLE OF MUNICIPALITY	1 500 000			1 500 000	1 354 766	90%
9	93	BF	Fleet Management	REPLACEMENT TRAILERS X 2	1003050100	N/BFBDA1.056	CAPITAL REPLACEMENT RESERVES	WHOLE OF MUNICIPALITY	WHOLE OF MUNICIPALITY	150 000			150 000	-	0%
9	94	AD	Municipal Buildings	RENOVATIONS TO COUNCILLOR OFFICES	1003010100	N/ADBDA1.082	CAPITAL REPLACEMENT RESERVES	WHOLE OF MUNICIPALITY	WHOLE OF MUNICIPALITY	202 000			202 000	41 504	21%
~															

42														A
NO	mSCOA FUNCTION (FX) (SAP)	MSCOA SUB-FUNCTION DESCRIPTION	DETAILED PROJECT DESCRIPTION (QUANTITY & LOCATION - OUTPUTS & OUTCOMES)	UM-SAP COMMITMENT ITEM	UM-SAP PROJECT	FUNDING	WARD LOCATION	WARD BENEFITTING	ADJUSTED BUDGET 2019/20	SUPPLEMENTS/ (RETURNS)	VIREMENTS	SYSTEM BUDGET	ACTUAL YTD AT 31/03/2020	PERCENTAGE SPENT OF ADJUSTED BUDGET
95	DB	Sports Grounds and Stadiums - Stadium	STRUCTURAL ASSESSMENT UMHLATHUZE STADIUM	1002020200	N/DBBDA1.002	CAPITAL REPLACEMENT RESERVES	WHOLE OF MUNICIPALITY	WHOLE OF MUNICIPALITY	165 000			165 000	-	0%
96	CR	Police Forces, Traffic and Street Parking Control	FURNITURE FOR TRAFFIC LICENSING	1003030100	N/CRBDA1.001	CAPITAL REPLACEMENT RESERVES	WHOLE OF MUNICIPALITY	WHOLE OF MUNICIPALITY	167 700			167 700	-	0%
97	BK	Information Technology	NEW & REPLACEMENT OF IT RELATED EQUIPMENT	1003020100	N/BKBDA1.101	CAPITAL REPLACEMENT RESERVES	WHOLE OF MUNICIPALITY	WHOLE OF MUNICIPALITY	133 000		50 000	183 000	-	0%
98	DS	Revenue and Expenditure	REPLACEMENT EQUIPMENT ALL FS SECTIONS	1003030100	N/DSBDA1.111	CAPITAL REPLACEMENT RESERVES	WHOLE OF MUNICIPALITY	WHOLE OF MUNICIPALITY	186 500			186 500	1 450	1%
99	AC	Halls	FURNITURE FOR UBIZO MULTI PURPOSE CENTRE IN WARD 32	1003030100	N/ACBDA1.003	CAPITAL REPLACEMENT RESERVES	WHOLE OF MUNICIPALITY	WHOLE OF MUNICIPALITY	200 000			200 000	-	0%
100	AD	Municipal Buildings	RENOVATE GENERAL WORKER'S STAFF ROOM	1003010100	N/ADBDA1.059	CAPITAL REPLACEMENT RESERVES	WHOLE OF MUNICIPALITY	WHOLE OF MUNICIPALITY	200 000			200 000	-	0%
101	CS	Beaches and Jetties	RESCUE EQUIPMENT	1003050100	N/CSBDA1.060	CAPITAL REPLACEMENT RESERVES	WHOLE OF MUNICIPALITY	WHOLE OF MUNICIPALITY	200 000			200 000	-	0%
102	DI	Sewerage - Sewerage Network	FURNITURE FOR WATER AND SANITATION SECTION	1003030100	N/DIBDA1.256	CAPITAL REPLACEMENT RESERVES	WHOLE OF MUNICIPALITY	WHOLE OF MUNICIPALITY	200 000			200 000	-	0%
103	BK	Information Technology	INTERNAL CCTV CAMERAS - FLEET SECTION	1003050100	I/BKBDA1.009	CAPITAL REPLACEMENT RESERVES	WHOLE OF MUNICIPALITY	WHOLE OF MUNICIPALITY	-		200 000	200 000	-	0%
104	AL	Electricity Distribution	132 kV STATION REFURBISHMENT	1001010200	I/ALBDA1.114	CAPITAL REPLACEMENT RESERVES	WHOLE OF MUNICIPALITY	WHOLE OF MUNICIPALITY	1 000 000			1 000 000	784 294	78%
105	CN	Roads - Urban Roads	WALKWAYS	1001020200	I/CNBDA1.184	CAPITAL REPLACEMENT RESERVES	WHOLE OF MUNICIPALITY	WHOLE OF MUNICIPALITY	1 129 700			1 129 700	843 282	75%
106	CY	Recreational Facilities - Swimming Pools	IMPROVEMENTS / RENOVATIONS TO ESIKHALENI POOL	1002020200	N/CYBDA1.068	CAPITAL REPLACEMENT RESERVES	WHOLE OF MUNICIPALITY	WHOLE OF MUNICIPALITY	300 000			300 000	-	0%
107	CY	Recreational Facilities - Swimming Pools	IMPROVEMENTS / RENOVATIONS TO EMPANGENI POOL	1002020200	N/CYBDA1.072	CAPITAL REPLACEMENT RESERVES	WHOLE OF MUNICIPALITY	WHOLE OF MUNICIPALITY	300 000			300 000	-	0%
108	CY	Recreational Facilities - Swimming Pools	IMPROVEMENTS / RENOVATIONS TO BRACKENHAM POOL	1002020200	N/CYBDA1.073	CAPITAL REPLACEMENT RESERVES	WHOLE OF MUNICIPALITY	WHOLE OF MUNICIPALITY	300 000			300 000	-	0%
109	CY	Recreational Facilities - Swimming Pools	IMPROVEMENTS / RENOVATIONS TO MEERENSEE POOL	1002020200	N/CYBDA1.074	CAPITAL REPLACEMENT RESERVES	WHOLE OF MUNICIPALITY	WHOLE OF MUNICIPALITY	300 000			300 000	-	0%
110	CN	Roads - Urban Roads	ARTERIAL FRAMEWORK PLAN RENEWAL	1001020100	I/CNBDA1.165	CAPITAL REPLACEMENT RESERVES	WHOLE OF MUNICIPALITY	WHOLE OF MUNICIPALITY	300 000			300 000	-	0%
111	CZ	Sport Development and Sportfields	UPGRADE OF BHUCACANA SPORT CENTRE	1002020200	N/CZBDA1.005	CAPITAL REPLACEMENT RESERVES	WHOLE OF MUNICIPALITY	WHOLE OF MUNICIPALITY	-		300 000	300 000		0%
112	AA		NEW CEMETERY DEVELOPMENT- EXTENSION OF RICHARDS BAY AND ESIKHALENI CEMETERY	1002011100	N/AABDA1.047	CAPITAL REPLACEMENT RESERVES	WHOLE OF MUNICIPALITY	WHOLE OF MUNICIPALITY	2 644 600			2 644 600	2 334 650	88%
113	CN	Roads - Urban Roads	ANNUAL WALKWAY REHABILATION	1001020200	I/CNBDA1.162	CAPITAL REPLACEMENT RESERVES	WHOLE OF MUNICIPALITY	WHOLE OF MUNICIPALITY	923 900			923 900	586 262	63%
114	CZ	Sport Development and Sportfields	INSTALLATION OF IRRIGATION SYSTEM AT CENTRAL SPORT COMPLEX	1003050100	N/CZBDA1.002	CAPITAL REPLACEMENT RESERVES	WHOLE OF MUNICIPALITY	WHOLE OF MUNICIPALITY	696 400		(300 000)	396 400	-	0%
115	BK	Information Technology	MOBILE GIS DATABASE ENHANCEMENTS AND CAPTURING	1003050100	N/BKBDA1.195	CAPITAL REPLACEMENT RESERVES	WHOLE OF MUNICIPALITY	WHOLE OF MUNICIPALITY	400 000			400 000	3	0%
116	CN	Roads - Urban Roads	COASTAL EROSION PROTECTION	1001080100	I/CNBDA1.167	CAPITAL REPLACEMENT RESERVES	WHOLE OF MUNICIPALITY	WHOLE OF MUNICIPALITY	400 000			400 000	-	0%
117	AI	Marketing and Customer Relations	METERING OF 132KV AND 11KV FEEDERS	1001010200	I/AIBDA1.141	CAPITAL REPLACEMENT RESERVES	WHOLE OF MUNICIPALITY	WHOLE OF MUNICIPALITY	436 800			436 800	-	0%
118	СС	Economic Development/Planning	CONSTRUCTION OF MARKET STALLS (NSELENI, MADLANKALA & EMPANGENI)	1002011800	N/CCBDA1.001	CAPITAL REPLACEMENT RESERVES	WHOLE OF MUNICIPALITY	WHOLE OF MUNICIPALITY	1 595 400			1 595 400	1 149 626	72%
-	00 1 ylay	-	· · · · · · · · · · · · · · · · · · ·	-	-		-		-				-	-

43														AI
NO	mSCOA FUNCTION (FX) (SAP)	MSCOA SUB-FUNCTION DESCRIPTION	DETAILED PROJECT DESCRIPTION (QUANTITY & LOCATION - OUTPUTS & OUTCOMES)	UM-SAP Commitment Item	UM-SAP PROJECT	FUNDING	WARD LOCATION	WARD BENEFITTING	ADJUSTED BUDGET 2019/20	SUPPLEMENTS/ (RETURNS)	VIREMENTS	SYSTEM BUDGET	ACTUAL YTD AT 31/03/2020	PERCENTAGE SPENT OF ADJUSTED BUDGET
119	ВК	Information Technology	INTERNAL CCTV CAMERAS	1003050100	I/BKBDA1.007	CAPITAL REPLACEMENT RESERVES	WHOLE OF MUNICIPALITY	WHOLE OF MUNICIPALITY	920 000			920 000	424 639	46%
120	CC	Economic Development/Planning	ALKANDSTRAND DETAILED PLANNING & DESIGN	1001080200	N/CCAHA1.009	INTEGRATED URBAN DEVELOPMENT GRANT	WHOLE OF MUNICIPALITY	WHOLE OF MUNICIPALITY	500 000			500 000	-	0%
121	СС	Economic Development/Planning	RURAL FRAMEWORK PLAN FOR MATSHANA	1001020100	I/CCAHA1.012	INTEGRATED URBAN DEVELOPMENT GRANT	WHOLE OF MUNICIPALITY	WHOLE OF MUNICIPALITY	500 000			500 000	-	0%
122	AH	Disaster Managementt	DISASTER MANAGEMENT BUILDING FURNITURE	1003030100	N/AHBDA1.019	CAPITAL REPLACEMENT RESERVES	WHOLE OF MUNICIPALITY	WHOLE OF MUNICIPALITY	500 000			500 000	-	0%
123	AC	Halls	DESIGN OF DMV THUSONG CENTRE	1002010100	N/ACBDA1.049	CAPITAL REPLACEMENT RESERVES	WHOLE OF MUNICIPALITY	WHOLE OF MUNICIPALITY	952 500		(452 500)	500 000	-	0%
124	AP	Street Lighting	INSTALLATION OF STREETLIGHTING IN VARIOUS AREAS	1001010800	I/APBDA1.132	CAPITAL REPLACEMENT RESERVES	WHOLE OF MUNICIPALITY	WHOLE OF MUNICIPALITY	500 000			500 000	-	0%
125	AQ	Process Control	INSTALLATION OF TELECOMMUNICATION NETWORK FOR ENTIRE COU	1001090100	I/AQBDA1.134	CAPITAL REPLACEMENT RESERVES	WHOLE OF MUNICIPALITY	WHOLE OF MUNICIPALITY	500 000			500 000	-	0%
126	BF	Fleet Management	REPLACEMENT OF BMW	1003060100	N/BFAMA1.161	BORROWING	WHOLE OF MUNICIPALITY	WHOLE OF MUNICIPALITY	528 900			528 900	-	0%
127	AL	Electricity Distribution	132kV OVERHEAD LINE REFURBISHMENT	1001010400	I/ALBDA1.117	CAPITAL REPLACEMENT RESERVES	WHOLE OF MUNICIPALITY	WHOLE OF MUNICIPALITY	640 300			640 300	-	0%
128	AL	Electricity Distribution	MV ELECTRICAL NETWORK REFUBISHMENT	1001010700	I/ALBDA1.143	CAPITAL REPLACEMENT RESERVES	WHOLE OF MUNICIPALITY	WHOLE OF MUNICIPALITY	2 600 000			2 600 000	1 949 725	75%
129	DM	Water Distribution - Rural Water	WATER BULK PIPELEINE WARD 13	1001030700	I/DMBD13.001	CAPITAL REPLACEMENT RESERVES	WHOLE OF MUNICIPALITY	WHOLE OF MUNICIPALITY	2 770 000			2 770 000	2 078 629	75%
130	DI	Sewerage - Sewerage Network	JOHN ROSS MACERATOR UPGRADE OF WASTE WATER WORKS IN ELECTRICAL INFRASTRUCTURE	1001050300	I/DIBDA1.212	CAPITAL REPLACEMENT RESERVES	WHOLE OF MUNICIPALITY	WHOLE OF MUNICIPALITY	700 000			700 000	-	0%
131	CN	Roads - Urban Roads	ANNUAL KERB REPLACEMENT CONTRACT	1001020200	I/CNBDA1.161	CAPITAL REPLACEMENT RESERVES	WHOLE OF MUNICIPALITY	WHOLE OF MUNICIPALITY	730 000			730 000	13 144	2%
132	ВК	Information Technology	DISASTER MANAGEMENT BUILDING COMMUNICATION SYSTEM	1007000500	N/BKBDA1.018	CAPITAL REPLACEMENT RESERVES	WHOLE OF MUNICIPALITY	WHOLE OF MUNICIPALITY	1 274 000			1 274 000	541 050	42%
133	CZ	Sport Development and Sportfields	UPGRADE OF ATHLETICS TRACK	1002020200	N/CZAM02.002	BORROWING	WHOLE OF MUNICIPALITY	WHOLE OF MUNICIPALITY	744 100			744 100	-	0%
134	AQ	Process Control	INSTALLATION OF APN CONNECTIVITY SYSTEM	1007000500	N/AQBDA1.130	CAPITAL REPLACEMENT RESERVES	WHOLE OF MUNICIPALITY	WHOLE OF MUNICIPALITY	800 000			800 000	-	0%
135	DL	Water Treatment-Scientific Services	WATER QUALITY EQUIPMENT	1007000500	N/DLBDA1.218	CAPITAL REPLACEMENT RESERVES	WHOLE OF MUNICIPALITY	WHOLE OF MUNICIPALITY	800 000			800 000	-	0%
136	CZ	Sport Development and Sportfields	MADLEBE SPORT FIELD UPGRADE	1002020200	N/CZBDA1.073	CAPITAL REPLACEMENT RESERVES	WHOLE OF MUNICIPALITY	WHOLE OF MUNICIPALITY	812 000			812 000	-	0%
137	BF	Fleet Management	REPLACEMENT VEHICLES	1003060100	N/BFAMA1.160	BORROWING	WHOLE OF MUNICIPALITY	WHOLE OF MUNICIPALITY	3 549 700			3 549 700	2 606 352	73%
138	CZ	Sport Development and Sportfields	MACHINERY FOR SPORT FACILITIES MAINTENANCE	1003050100	N/CZBDA1.076	CAPITAL REPLACEMENT RESERVES	WHOLE OF MUNICIPALITY	WHOLE OF MUNICIPALITY	1 150 000			1 150 000	194 202	17%
139	DN	Water Distribution - Urban Water	UPGRADING OF VALVES IN ESIKHALENI	1001030700	I/DNBDA1.226	CAPITAL REPLACEMENT RESERVES	WHOLE OF MUNICIPALITY	WHOLE OF MUNICIPALITY	1 000 000			1 000 000	-	0%
140	DN	Water Distribution - Urban Water	UPGRADING OF VALVES IN RICHARDS BAY	1001030700	I/DNBDA1.228	CAPITAL REPLACEMENT RESERVES	WHOLE OF MUNICIPALITY	WHOLE OF MUNICIPALITY	1 000 000			1 000 000	-	0%
141	CZ	Sport Development and Sportfields	RESURFACE: 4 X VOLLEYBALL COURT - CENTRAL SPORTS COMPLEX	1002020200	N/CZBDA1.074	CAPITAL REPLACEMENT RESERVES	WHOLE OF MUNICIPALITY	WHOLE OF MUNICIPALITY	1 200 000			1 200 000	-	0%
142	BF	Fleet Management	3 x 10 TON TIPPER TRUCK	1003050100	N/BFBDA1.159	CAPITAL REPLACEMENT RESERVES	WHOLE OF MUNICIPALITY	WHOLE OF MUNICIPALITY	1 200 000			1 200 000	-	0%
0.00	00 1 vlov													

COMPONENT 4 - CAPITAL

44														A
NO	mSCOA FUNCTION (FX) (SAP)	MSCOA SUB-FUNCTION DESCRIPTION	DETAILED PROJECT DESCRIPTION (QUANTITY & LOCATION - OUTPUTS & OUTCOMES)	UM-SAP Commitment Item	UM-SAP PROJECT	FUNDING	WARD LOCATION	WARD BENEFITTING	ADJUSTED BUDGET 2019/20	SUPPLEMENTS/ (RETURNS)	VIREMENTS	SYSTEM BUDGET	ACTUAL YTD AT 31/03/2020	PERCENTAGE SPENT OF ADJUSTED BUDGET
143	DI	Sewerage - Sewerage Network	NSELENI UPGRADE OF WASTE WATER WORKS IN ELECTRICAL INFRASTRUCTURE	1001050300	I/DIBDA1.213	CAPITAL REPLACEMENT RESERVES	WHOLE OF MUNICIPALITY	WHOLE OF MUNICIPALITY	1 200 000			1 200 000	-	0%
144	BF	Fleet Management	TOOLS FOR FLEET MANAGEMENT	1003050100	N/BFBDA1.154	CAPITAL REPLACEMENT RESERVES	WHOLE OF MUNICIPALITY	WHOLE OF MUNICIPALITY	1 500 000		(200 000)	1 300 000	-	0%
145	ВК	Information Technology	UPGRADE TO NETWORK SECURITY AND FIREWALL	1007000500	N/BKBDA1.008	CAPITAL REPLACEMENT RESERVES	WHOLE OF MUNICIPALITY	WHOLE OF MUNICIPALITY	1 300 000			1 300 000	-	0%
146	AC	Halls	UPGRADE OF UBIZO MULTI PURPOSE CENTRE	1002010100	N/ACBD32.001	CAPITAL REPLACEMENT RESERVES	WHOLE OF MUNICIPALITY	WHOLE OF MUNICIPALITY	4 000 000			4 000 000	2 691 843	67%
147	DN	Water Distribution - Urban Water	MANDLANZINI UPGRADE OF WATER WORKS IN ELECTRICAL INFRASTRUCTURE	1001030700	I/DNBDA1.231	CAPITAL REPLACEMENT RESERVES	WHOLE OF MUNICIPALITY	WHOLE OF MUNICIPALITY	1 386 200			1 386 200	-	0%
148	BK	Information Technology	PUBLIC WIFI	1001090100	I/BKBDA1.103	CAPITAL REPLACEMENT RESERVES	WHOLE OF MUNICIPALITY	WHOLE OF MUNICIPALITY	1 633 000			1 633 000	238 613	15%
149	DC	Solid Waste Removal	UPGRADE ENSELENI AND MZINGAZI MATERIAL RECOVERY CENTRES	1001060200	I/DCBDA1.036	CAPITAL REPLACEMENT RESERVES	WHOLE OF MUNICIPALITY	WHOLE OF MUNICIPALITY	1 400 000			1 400 000	-	0%
150	AD	Municipal Buildings	RENOVATIONS TO RICHARDS BAY CIVIC CENTRE	1003010100	N/ADAMA1.002	BORROWING	WHOLE OF MUNICIPALITY	WHOLE OF MUNICIPALITY	1 992 100			1 992 100	515 252	26%
151	CC	Economic Development/Planning	WATER FRONT DETAILED TOWN PLANNING DESIGN	1001080200	N/CCAHA1.010	INTEGRATED URBAN DEVELOPMENT GRANT	WHOLE OF MUNICIPALITY	WHOLE OF MUNICIPALITY	1 500 000			1 500 000	-	0%
152	CN	Roads - Urban Roads	MZINGAZI/TUZI GAZI STEEL BRIDGE	1001020200	I/CNBDA1.171	CAPITAL REPLACEMENT RESERVES	WHOLE OF MUNICIPALITY	WHOLE OF MUNICIPALITY	1 614 000			1 614 000	-	0%
153	DU	Environmental Protection - Coastal Protection	DETAIL DESIGN OF ALKANTSTRAND STAIRCASE	1001080200	I/DUBDA1.001	CAPITAL REPLACEMENT RESERVES	WHOLE OF MUNICIPALITY	WHOLE OF MUNICIPALITY	1 675 000			1 675 000	-	0%
154	AL	Electricity Distribution	11kV FORMALHAULT SWITCHING SWITCHGEAR REPLACEMENT	1001010800	I/ALBDA1.113	CAPITAL REPLACEMENT RESERVES	WHOLE OF MUNICIPALITY	WHOLE OF MUNICIPALITY	5 069 500			5 069 500	3 306 853	65%
155	AL	Electricity Distribution	132KV OIL FILLED CABLES IN THE SOUTH DUNES BETWEEN HYDRA AND CAPELLA SUBSTATIONS	1001010400	I/ALBDA1.116	CAPITAL REPLACEMENT RESERVES	WHOLE OF MUNICIPALITY	WHOLE OF MUNICIPALITY	9 187 000			9 187 000	7 402 773	81%
156	DN	Water Distribution - Urban Water	REDUCTION OF NON-REVENUE (WSIG)	1001030700	I/DNAOA1.240	GOVERNMENT - NATIONAL	WHOLE OF MUNICIPALITY	WHOLE OF MUNICIPALITY	10 000 000			10 000 000	8 139 170	81%
157	CN	Roads - Urban Roads	AQUADENE BULK SERVICES (ROADS & STORMWATER)	1001020100	I/CNBDA1.163	CAPITAL REPLACEMENT RESERVES	WHOLE OF MUNICIPALITY	WHOLE OF MUNICIPALITY	14 185 600			14 185 600	12 201 056	86%
158	DN	Water Distribution - Urban Water	MZINGAZI UPGRADE OF WATER WORKS IN ELECTRICAL INFRASTRUCTURE	1001030700	I/DNBDA1.234	CAPITAL REPLACEMENT RESERVES	WHOLE OF MUNICIPALITY	WHOLE OF MUNICIPALITY	2 030 000			2 030 000	(0)	0%
159	BK	Information Technology	FINANCIAL ERP SYSTEM	1007000500	I/BKAMA1.001	BORROWING	WHOLE OF MUNICIPALITY	WHOLE OF MUNICIPALITY	13 964 000			13 964 000	11 830 404	85%
160	CN	Roads - Urban Roads	PEDESTRIAN BRIDGES	1001020200	I/CNBDA1.173	CAPITAL REPLACEMENT RESERVES	WHOLE OF MUNICIPALITY	WHOLE OF MUNICIPALITY	4 416 900			4 416 900	2 163 735	49%
161	DB	Sports Grounds and Stadiums - Stadium	INSTALLATION OF CLEAR VIEW FENCING	1002010100	N/DBBDA1.001	CAPITAL REPLACEMENT RESERVES	WHOLE OF MUNICIPALITY	WHOLE OF MUNICIPALITY	1 500 000		987 100	2 487 100	-	0%
162	AD	Municipal Buildings	DISASTER MANAGEMENT RENOVATIONS TO BUILDINGS	1003010100	N/ADBDA1.017	CAPITAL REPLACEMENT RESERVES	WHOLE OF MUNICIPALITY	WHOLE OF MUNICIPALITY	2 500 000			2 500 000	-	0%
163	CZ	Sport Development and Sportfields	CONSTRUCTION OF KICK-ABOUTS X 2	1002020200	N/CZBDA1.072	CAPITAL REPLACEMENT RESERVES	WHOLE OF MUNICIPALITY	WHOLE OF MUNICIPALITY	2 588 000			2 588 000	-	0%
164	DI	Sewerage - Sewerage Network	ARBORETUM UPGRADE OF WASTE WATER WORKS IN ELECTRICAL INFRASTRUCTURE	1001050300	I/DIBDA1.215	CAPITAL REPLACEMENT RESERVES	WHOLE OF MUNICIPALITY	WHOLE OF MUNICIPALITY	2 600 000			2 600 000	-	0%
165	AD	Municipal Buildings	SCM SECOND FLOOR (INCL FURNITURE AND IT EQUIPMENT)	1003010100	N/ADAMA1.003	BORROWING	WHOLE OF MUNICIPALITY	WHOLE OF MUNICIPALITY	10 059 200			10 059 200	7 274 936	72%
166	AD	Municipal Buildings	RENOVATIONS TO RICHARDS BAY CIVIC CENTRE	1003010100	N/ADBDA1.080	CAPITAL REPLACEMENT RESERVES	WHOLE OF MUNICIPALITY	WHOLE OF MUNICIPALITY	4 000 000			4 000 000	759 408	19%
	00 1 vlov													

COMPONENT 4 - CAPITAL

45															A
NO	FUNC	COA CTION (SAP)	MSCOA SUB-FUNCTION DESCRIPTION	DETAILED PROJECT DESCRIPTION (QUANTITY & LOCATION - OUTPUTS & OUTCOMES)	UM-SAP Commitment Item	UM-SAP PROJECT	FUNDING	WARD LOCATION	WARD BENEFITTING	ADJUSTED BUDGET 2019/20	SUPPLEMENTS/ (RETURNS)	VIREMENTS	SYSTEM BUDGET	ACTUAL YTD AT 31/03/2020	PERCENTAGE SPENT OF ADJUSTED BUDGET
16	7 В	зк і	Information Technology	NETWORK INFRASTRUCTURE UPGRADE	1001090100	I/BKBDA1.102	CAPITAL REPLACEMENT RESERVES	WHOLE OF MUNICIPALITY	WHOLE OF MUNICIPALITY	3 300 000		(50 000)	3 250 000	-	0%
16	8 C	cz s	Sport Development and Sportfields	ENSELENI OUTDOOR GYM	1002020200	N/CZBDA1.001	CAPITAL REPLACEMENT RESERVES	WHOLE OF MUNICIPALITY	WHOLE OF MUNICIPALITY	-		3 400 000	3 400 000	-	0%
16	9 A	AC H	Halls	REFURBISHMENT OF BRACKENHAM HALL	1002010100	N/ACBD26.001	CAPITAL REPLACEMENT RESERVES	WHOLE OF MUNICIPALITY	WHOLE OF MUNICIPALITY	3 497 600			3 497 600	-	0%
17	0 C	CO F	Roads - Rural Roads	ROADS PROJECTS - PHASE 3 KWAKHOZA	1001020100	I/COAHA1.156	INTEGRATED URBAN DEVELOPMENT GRANT	WHOLE OF MUNICIPALITY	WHOLE OF MUNICIPALITY	19 625 000			19 625 000	16 056 206	82%
17	1 D		Water Treatment-Scientific Services	LABORATORY EQUIPMENT	1001030700	N/DLBDA1.220	CAPITAL REPLACEMENT RESERVES	WHOLE OF MUNICIPALITY	WHOLE OF MUNICIPALITY	5 000 000			5 000 000	-	0%
17	2 D	۸ MC	Water Distribution - Rural Water	CONSTRUCTION BULK PIPE VULINDLELA	1001030700	I/DMBD10.001	CAPITAL REPLACEMENT RESERVES	WHOLE OF MUNICIPALITY	WHOLE OF MUNICIPALITY	8 173 000			8 173 000	2 713 221	33%
17	3 C	cz s	Sport Development and Sportfields	CONSTRUCTION OF ESIKHALENI FITNESS CENTRE	1002020100	N/CZBCA1.078	GOVERNMENT GRANTS - PROVINCIAL	WHOLE OF MUNICIPALITY	WHOLE OF MUNICIPALITY	8 243 000			8 243 000	2 280 945	28%
17	4 A	AL E	Electricity Distribution	AQUADENE DEVELOPMENT	1001010700	I/ALAH26.XXX	INTEGRATED URBAN DEVELOPMENT GRANT	WHOLE OF MUNICIPALITY	WHOLE OF MUNICIPALITY	-		6 483 000	6 483 000	-	0%
17	5 В	BF F	Fleet Management	13 X DOUBLE CAB 4 X 4 FOR S78 PROCESS	1003060100	N/BFBDA1.163	CAPITAL REPLACEMENT RESERVES	WHOLE OF MUNICIPALITY	WHOLE OF MUNICIPALITY	6 500 000			6 500 000	-	
17	6 C	CN F	Roads - Urban Roads	UPGRADE ROADS - EMPANGENI & AQUADENE	1001020100	I/CNBDA1.186	CAPITAL REPLACEMENT RESERVES	WHOLE OF MUNICIPALITY	WHOLE OF MUNICIPALITY	6 657 800			6 657 800	-	0%
17	7 C	CN F	Roads - Urban Roads	SUSTAINABLE RURAL ROADS	1001020100	I/CNBDA1.177	CAPITAL REPLACEMENT RESERVES	WHOLE OF MUNICIPALITY	WHOLE OF MUNICIPALITY	7 500 000			7 500 000	446 994	6%
17	8 В	зк і	Information Technology	ASSET MANAGEMENT SOFTWARE	1007000500	N/BKBDA1.001	CAPITAL REPLACEMENT RESERVES	WHOLE OF MUNICIPALITY	WHOLE OF MUNICIPALITY	7 375 100			7 375 100	-	0%
17	9 C	CY S	Sport and Recreation	KWADLANGEZWA SWIMMING POOL	1002020200	N/CYBDA1.001	CAPITAL REPLACEMENT RESERVES	WHOLE OF MUNICIPALITY	WHOLE OF MUNICIPALITY	8 100 000			8 100 000	94 802	1%
18	0 A	AL E	Electricity Distribution	ELECTRIFICATION OF EMPANGENI MEGA HOUSING - PHASE 1	1001010700	I/ALBDA1.123	CAPITAL REPLACEMENT RESERVES	WHOLE OF MUNICIPALITY	WHOLE OF MUNICIPALITY	9 418 200			9 418 200	197 061	2%
18	1 B	3F F	Fleet Management	REPLACEMENT VEHICLES	1003060100	N/BFBDA1.151	CAPITAL REPLACEMENT RESERVES	WHOLE OF MUNICIPALITY	WHOLE OF MUNICIPALITY	14 383 000			14 383 000	-	0%
18	2 C	CN F	Roads - Urban Roads	DESIGN AND CONSTRUCTION OF CENTRAL INDUSTRIAL AREA LINK ROAD	1001020100	I/CNAH02.002	INTEGRATED URBAN DEVELOPMENT GRANT	WHOLE OF MUNICIPALITY	WHOLE OF MUNICIPALITY	-		30 000 000	30 000 000	-	0%
тот	AL CAP	PITAL B	BUDGET							622 906 000	5 240 800	-	628 146 800	268 948 047	43%

### SERVICE DELIVERY BUDGET IMPLEMENTATION PLAN - COMPONENT 4 - OPERATING

			SERV	VICE DELIVERY BUDGET IMPLEMENTATION PLAN - CO	OMPONENT 4	- OPERATING	3			
mSCOA FUNCTION	mSCOA FUNCTION DESCRIPTION	SAP PROFIT CENTRE	SAP GL	PROJECT DESCRIPTION	DEPARTMENT	ADJUSTED BUDGET 2019/2020	ACTUAL AS AT MARCH 2020 (YTD)	WARD NUMBER	RESPONSIBLE DEPUTY MUNICIPAL MANAGER	WARD COUNCILLOR
FX001001003	Cemeteries Funeral Parlours and Crematoriums	AA7BA1M142	4450000300	Expenditure:Inventory Consumed:Materials and Supplies	COMMS	80 400	12 571	All Wards	MATHEBULA STM	All Councillors
FX001001003	Cemeteries Funeral Parlours and Crematoriums	AA7BA1M055	4450000300	Expenditure:Inventory Consumed:Materials and Supplies	COMMS	67 600	-	All Wards	MATHEBULA STM	All Councillors
FX001001003	Cemeteries Funeral Parlours and Crematoriums	AA7BA1M055	4400003700	Expenditure:Contracted Services:Contractors:Maintenance of Buildings and Facilities	COMMS	930 200	80 732	All Wards	MATHEBULA STM	All Councillors
FX001001005001	Buildings Maintenance	AB7BA1M071	4450000300	Expenditure:Inventory Consumed:Materials and Supplies	IS	22 200	-	All Wards	HLELA S	All Councillors
FX001001005001	Buildings Maintenance	AB7BA1M071	4400003700	Expenditure:Contracted Services:Contractors:Maintenance of Buildings and Facilities	IS	79 900	-	All Wards	HLELA S	All Councillors
FX001001005001	Buildings Maintenance	AB7BA1M070	4450000300	Expenditure:Inventory Consumed:Materials and Supplies	IS	13 500	-	All Wards	HLELA S	All Councillors
FX001001005001	Buildings Maintenance	AB7BA1M070	4400003700	Expenditure:Contracted Services:Contractors:Maintenance of Buildings and Facilities	IS	1 011 200	221 845	All Wards	HLELA S	All Councillors
FX001001005001	Buildings Maintenance	AB7BA1M071	4450000300	Expenditure:Inventory Consumed:Materials and Supplies	IS	138 900	11 463	All Wards	HLELA S	All Councillors
FX001001005001	Buildings Maintenance	AB7BA1M071	4400003700	Expenditure:Contracted Services:Contractors:Maintenance of Buildings and Facilities	IS	60 200	29 465	All Wards	HLELA S	All Councillors
FX001001005001	Buildings Maintenance	AB7BA1M070	4450000300	Expenditure:Inventory Consumed:Materials and Supplies	IS	87 600	-	All Wards	HLELA S	All Councillors
FX001001005001	Buildings Maintenance	AB7BA1M070	4400003700	Expenditure:Contracted Services:Contractors:Maintenance of Buildings and Facilities	IS	13 500	-	All Wards	HLELA S	All Councillors
FX001001005001	Buildings Maintenance	AB7BA1M071	4450000300	Expenditure:Inventory Consumed:Materials and Supplies	IS	121 200	-	All Wards	HLELA S	All Councillors
FX001001005001	Buildings Maintenance	AB7BA1M071	4400003700	Expenditure:Contracted Services:Contractors:Maintenance of Buildings and Facilities	IS	188 800	-	All Wards	HLELA S	All Councillors
FX001001005001	Buildings Maintenance	AB7BA1M070	4450000300	Expenditure:Inventory Consumed:Materials and Supplies	IS	84 700	-	All Wards	HLELA S	All Councillors
FX001001005001	Buildings Maintenance	AB7BA1M071	4450000300	Expenditure:Inventory Consumed:Materials and Supplies	IS	11 600	-	All Wards	HLELA S	All Councillors
FX001001005001	Buildings Maintenance	AB7BA1M071	4400003700	Expenditure:Contracted Services:Contractors:Maintenance of Buildings and Facilities	IS	21 200	-	All Wards	HLELA S	All Councillors
FX001001005001	Buildings Maintenance	AB7BA1M070	4450000300	Expenditure:Inventory Consumed:Materials and Supplies	IS	5 600	-	All Wards	HLELA S	All Councillors
FX001001005001	Buildings Maintenance	AB7BA1M142	4400003800	Expenditure:Contracted Services:Contractors:Maintenance of Equipment	IS	10 100	-	All Wards	HLELA S	All Councillors
FX001001005001	Buildings Maintenance	AB7BA1M142	4400003800	Expenditure:Inventory Consumed:Materials and Supplies	IS	217 300	-	All Wards	HLELA S	All Councillors
FX001001005001	Buildings Maintenance	AB7BA1M071	4400003700	Expenditure:Contracted Services:Contractors:Maintenance of Buildings and Facilities	IS	50 700	-	All Wards	HLELA S	All Councillors
FX001001005001	Buildings Maintenance	AB7BA1M071	4450000300	Expenditure:Inventory Consumed:Materials and Supplies	IS	8 800	-	All Wards	HLELA S	All Councillors
FX001001005001	Buildings Maintenance	AB7BA1M070	4450000300	Expenditure:Inventory Consumed:Materials and Supplies	IS	20 800	-	All Wards	HLELA S	All Councillors
FX001001005001	Buildings Maintenance	AB7BA1M070	4400003700	Expenditure:Contracted Services:Contractors:Maintenance of Buildings and Facilities	IS	4 200	-	All Wards	HLELA S	All Councillors
FX001001005002	Halls	AC7BA1M063	4400003700	Expenditure:Contracted Services:Contractors:Maintenance of Buildings and Facilities	COMMS	4 900	-	All Wards	MATHEBULA STM	All Councillors
FX001001005002	Halls	AC7BA1M062	4400003700	Expenditure:Contracted Services:Contractors:Maintenance of Buildings and Facilities	COMMS	14 000	-	All Wards	MATHEBULA STM	All Councillors
FX001001005002	Halls	AC7BA1M063	4450000300	Expenditure:Inventory Consumed:Materials and Supplies	COMMS	21 200	-	All Wards	MATHEBULA STM	All Councillors
FX001001005002	Halls	AC7BA1M062	4450000300	Expenditure:Inventory Consumed:Materials and Supplies	COMMS	31 500	-	All Wards	MATHEBULA STM	All Councillors
FX001001005002	Halls	AC7BA1M063	4450000300	Expenditure:Inventory Consumed:Materials and Supplies	COMMS	12 900	-	All Wards	MATHEBULA STM	All Councillors
FX001001005002	Halls	AC7BA1M062	4450000300	Expenditure:Inventory Consumed:Materials and Supplies	COMMS	15 700	-	All Wards	MATHEBULA STM	All Councillors

mSCOA FUNCTION	mSCOA FUNCTION DESCRIPTION	SAP PROFIT CENTRE	SAP GL	PROJECT DESCRIPTION	DEPARTMENT	ADJUSTED BUDGET 2019/2020	ACTUAL AS AT MARCH 2020 (YTD)	WARD NUMBER	RESPONSIBLE DEPUTY MUNICIPAL MANAGER	WAI
FX001001005002	Halls	AC7BA1M062	4400003700	Expenditure:Contracted Services:Contractors:Maintenance of Buildings and Facilities	COMMS	14 600	-	All Wards	MATHEBULA STM	Γ
FX001001005002	Halls	AC7BA1M142	4400003800	Expenditure:Contracted Services:Contractors:Maintenance of Equipment	COMMS	12 000	-	All Wards	MATHEBULA STM	
FX001001005002	Halls	AC7BA1M063	4450000300	Expenditure:Inventory Consumed:Materials and Supplies	COMMS	31 800	-	All Wards	MATHEBULA STM	
FX001001005002	Halls	AC7BA1M063	4400003700	Expenditure:Contracted Services:Contractors:Maintenance of Buildings and Facilities	COMMS	201 300	-	All Wards	MATHEBULA STM	
FX001001005002	Halls	AC7BA1M063	4450000300	Expenditure:Inventory Consumed:Materials and Supplies	COMMS	44 300	-	All Wards	MATHEBULA STM	
FX001001005002	Halls	AC7BA1M062	4450000300	Expenditure:Inventory Consumed:Materials and Supplies	COMMS	3 100	-	All Wards	MATHEBULA STM	
FX001001005003	Municipal Buildings	AD7BA1M070	4400003700	Expenditure:Contracted Services:Contractors:Maintenance of Buildings and Facilities	IS	250 000	58 925	All Wards	HLELA S	
FX001001006001	Libraries and Archives	AE7BA1M067	4400003700	Expenditure:Contracted Services:Contractors:Maintenance of Buildings and Facilities	COMMS	23 300	-	All Wards	MATHEBULA STM	
FX001001006001	Libraries and Archives	AE7BA1M066	4400003700	Expenditure:Contracted Services:Contractors:Maintenance of Buildings and Facilities	COMMS	2 300	-	All Wards	MATHEBULA STM	
FX001001006001	Libraries and Archives	AE7BA1M067	4450000300	Expenditure:Inventory Consumed:Materials and Supplies	COMMS	2 900	-	All Wards	MATHEBULA STM	
FX001001006001	Libraries and Archives	AE7BA1M066	4450000300	Expenditure:Inventory Consumed:Materials and Supplies	COMMS	4 400	-	All Wards	MATHEBULA STM	
FX001001006001	Libraries and Archives	AE7BA1M067	4450000300	Expenditure:Inventory Consumed:Materials and Supplies	COMMS	6 200	-	All Wards	MATHEBULA STM	
FX001001006001	Libraries and Archives	AE7BA1M066	4450000300	Expenditure:Inventory Consumed:Materials and Supplies	COMMS	6 200	-	All Wards	MATHEBULA STM	
FX001001006001	Libraries and Archives	AE7BA1M067	4450000300	Expenditure:Inventory Consumed:Materials and Supplies	COMMS	6 700	-	All Wards	MATHEBULA STM	
FX001001006001	Libraries and Archives	AE7BA1M067	4450000300	Expenditure:Inventory Consumed:Materials and Supplies	COMMS	6 000	-	All Wards	MATHEBULA STM	
FX001001006001	Libraries and Archives	AE7BA1M066	4450000300	Expenditure:Inventory Consumed:Materials and Supplies	COMMS	4 700	-	All Wards	MATHEBULA STM	
FX001001008	Museums and Art Galleries	AG7BA1M162	4450000300	Expenditure:Inventory Consumed:Materials and Supplies	COMMS	1 800	-	All Wards	MATHEBULA STM	
FX001001008	Museums and Art Galleries	AG7BA1M163	4450000300	Expenditure:Inventory Consumed:Materials and Supplies	COMMS	1 400	-	All Wards	MATHEBULA STM	
FX001001008	Museums and Art Galleries	AG7BA1M162	4450000300	Expenditure:Inventory Consumed:Materials and Supplies	COMMS	1 400	-	All Wards	MATHEBULA STM	
FX001002008	Disaster Management	AH7BA1M142	4400003800	Expenditure:Contracted Services:Contractors:Maintenance of Equipment	COMMS	4 000	-	All Wards	MATHEBULA STM	
FX002001001001	Marketing and Customer relations	AI3BA1M143	4400003800	Expenditure:Contracted Services:Contractors:Maintenance of Equipment	EES	1 000	-	All Wards	KHUMALO N	
FX002001001001	Marketing and Customer relations	AI3BA1M142	4400003800	Expenditure:Contracted Services:Contractors:Maintenance of Equipment	EES	5 000	-	All Wards	KHUMALO N	
FX002001001001	Marketing and Customer relations	AI3BA1M119	4450000300	Expenditure:Inventory Consumed:Materials and Supplies	EES	981 000	-	All Wards	KHUMALO N	
FX002001001001	Marketing and Customer relations	AI3BA1M142	4400003800	Expenditure:Contracted Services:Contractors:Maintenance of Equipment	EES	1 000	-	All Wards	KHUMALO N	
FX002001001001	Marketing and Customer relations	AI3BA1M013	4450000300	Expenditure:Inventory Consumed:Materials and Supplies	EES	680 400	-	All Wards	KHUMALO N	
FX002001001001	Marketing and Customer relations	AI3BA1M006	4450000300	Expenditure:Inventory Consumed:Materials and Supplies	EES	1 188 900	-	All Wards	KHUMALO N	
FX002001001001	Marketing and Customer relations	AI3BA1M006	4400003900	Expenditure:Contracted Services:Contractors:Maintenance of Unspecified Assets	EES	3 435 900	70 000	All Wards	KHUMALO N	
FX002001001004	Electricity Distribution	AL3BA1M009	4450000300	Expenditure:Inventory Consumed:Materials and Supplies	EES	2 100	-	All Wards	KHUMALO N	
FX002001001004	Electricity Distribution	AL3BA1M012	4450000300	Expenditure:Inventory Consumed:Materials and Supplies	EES	4 300	-	All Wards	KHUMALO N	
FX002001001004	Electricity Distribution	AL3BA1M071	4450000300	Expenditure:Inventory Consumed:Materials and Supplies	EES	123 600	-	All Wards	KHUMALO N	

VARD	COUNCILLOR
All	Councillors

mSCOA FUNCTION	mSCOA FUNCTION DESCRIPTION	SAP PROFIT CENTRE	SAP GL	PROJECT DESCRIPTION	DEPARTMENT	ADJUSTED BUDGET 2019/2020	ACTUAL AS AT MARCH 2020 (YTD)	WARD NUMBER
FX002001001004	Electricity Distribution	AL3BA1M071	4400003700	Expenditure:Contracted Services:Contractors:Maintenance of Buildings and Facilities	EES	192 400	-	All Wards
FX002001001004	Electricity Distribution	AL3BA1M070	4450000300	Expenditure:Inventory Consumed:Materials and Supplies	EES	41 200	-	All Wards
FX002001001004	Electricity Distribution	AL3BA1M071	4400003700	Expenditure:Contracted Services:Contractors:Maintenance of Buildings and Facilities	EES	426 400	108 225	All Wards
FX002001001004	Electricity Distribution	AL3BA1M155	4450000300	Expenditure:Inventory Consumed:Materials and Supplies	EES	760 700	122 760	All Wards
FX002001001004	Electricity Distribution	AL3BA1M142	4400003800	Expenditure:Contracted Services:Contractors:Maintenance of Equipment	EES	63 400	-	All Wards
FX002001001004	Electricity Distribution	AL3BA1M119	4450000300	Expenditure:Inventory Consumed:Materials and Supplies	EES	261 300	-	All Wards
FX002001001004	Electricity Distribution	AL3BA1M119	4400003900	Expenditure:Contracted Services:Contractors:Maintenance of Unspecified Assets	EES	205 200	-	All Wards
FX002001001004	Electricity Distribution	AL3BA1M071	4400003700	Expenditure:Contracted Services:Contractors:Maintenance of Buildings and Facilities	EES	11 100	-	All Wards
FX002001001004	Electricity Distribution	AL3BA1M013	4450000300	Expenditure:Inventory Consumed:Materials and Supplies	EES	1 038 000	-	All Wards
FX002001001004	Electricity Distribution	AL3BA1M013	4400003900	Expenditure:Contracted Services:Contractors:Maintenance of Unspecified Assets	EES	994 200	-	All Wards
FX002001001004	Electricity Distribution	AL3BA1M016	4450000300	Expenditure:Inventory Consumed:Materials and Supplies	EES	1 052 700	-	All Wards
FX002001001004	Electricity Distribution	AL3BA1M016	4400003900	Expenditure:Contracted Services:Contractors:Maintenance of Unspecified Assets	EES	1 225 900	446 451	All Wards
FX002001001004	Electricity Distribution	AL3BA1M016	4400003900	Expenditure:Contracted Services:Contractors:Maintenance of Unspecified Assets	EES	3 121 600	-	All Wards
FX002001001004	Electricity Distribution	AL3BA1M003	4450000300	Expenditure:Inventory Consumed:Materials and Supplies	EES	1 764 200	88 005	All Wards
FX002001001004	Electricity Distribution	AL3BA1M003	4400003900	Expenditure:Contracted Services:Contractors:Maintenance of Unspecified Assets	EES	3 310 500	597 863	All Wards
FX002001001004	Electricity Distribution	AL3BA1M002	4450000300	Expenditure:Inventory Consumed:Materials and Supplies	EES	888 700	-	All Wards
FX002001001004	Electricity Distribution	AL3BA1M002	4400003900	Expenditure:Contracted Services:Contractors:Maintenance of Unspecified Assets	EES	844 000	-	All Wards
FX002001001004	Electricity Distribution	AL3BA1M013	4450000300	Expenditure:Inventory Consumed:Materials and Supplies	EES	934 500	-	All Wards
FX002001001004	Electricity Distribution	AL3BA1M013	4400003900	Expenditure:Contracted Services:Contractors:Maintenance of Unspecified Assets	EES	1 918 000	8 500	All Wards
FX002001001004	Electricity Distribution	AL3BA1M016	4450000300	Expenditure:Inventory Consumed:Materials and Supplies	EES	1 849 200	-	All Wards
FX002001001004	Electricity Distribution	AL3BA1M016	4400003900	Expenditure:Contracted Services:Contractors:Maintenance of Unspecified Assets	EES	177 600	-	All Wards
FX002001001004	Electricity Distribution	AL3BA1M013	4450000300	Expenditure:Inventory Consumed:Materials and Supplies	EES	1 013 000	54 525	All Wards
FX002001001004	Electricity Distribution	AL3BA1M013	4400003900	Expenditure:Contracted Services:Contractors:Maintenance of Unspecified Assets	EES	1 027 400	-	All Wards
FX002001001004	Electricity Distribution	AL3BA1M016	4450000300	Expenditure:Inventory Consumed:Materials and Supplies	EES	1 268 100	-	All Wards
FX002001001004	Electricity Distribution	AL3BA1M016	4400003900	Expenditure:Contracted Services:Contractors:Maintenance of Unspecified Assets	EES	180 000	-	All Wards
FX002001001004	Electricity Distribution	AL3BA1M016	4450000300	Expenditure:Inventory Consumed:Materials and Supplies	EES	1 811 900	1 652 137	All Wards
FX002001001004	Electricity Distribution	AL3BA1M016	4450000300	Expenditure:Inventory Consumed:Materials and Supplies	EES	8 900	-	All Wards
FX002001001004	Electricity Distribution	AL3BA1M013	4400003900	Expenditure:Contracted Services:Contractors:Maintenance of Unspecified Assets	EES	214 700	-	All Wards
FX002001002001	Street Lighting	AP3BA1M009	4450000300	Expenditure:Inventory Consumed:Materials and Supplies	EES	1 518 500	-	All Wards
				Encodition Ocalescial Ocalescian Ocalescian Matchesona (11) 15-1				

Expenditure:Contracted Services:Contractors:Maintenance of Unspecified

AP3BA1M009 4400003900

Assets

FX002001002001

Street Lighting

48 Г

EES

33 100

#### ANNEXURE AL

VARD	COUNCILLOR
All	Councillors

RESPONSIBLE DEPUTY

MUNICIPAL MANAGER

KHUMALO N

All Wards

49

49		1								
mSCOA FUNCTION	mSCOA FUNCTION DESCRIPTION	SAP PROFIT CENTRE	SAP GL	PROJECT DESCRIPTION	DEPARTMENT	ADJUSTED BUDGET 2019/2020	ACTUAL AS AT MARCH 2020 (YTD)	WARD NUMBER	RESPONSIBLE DEPUTY MUNICIPAL MANAGER	WARD COUNCILLOR
FX002001002001	Street Lighting	AP3BA1M012	4450000300	Expenditure:Inventory Consumed:Materials and Supplies	EES	578 800	-	All Wards	KHUMALO N	All Councillors
FX002001002001	Street Lighting	AP3BA1M009	4450000300	Expenditure:Inventory Consumed:Materials and Supplies	EES	831 400	54 070	All Wards	KHUMALO N	All Councillors
FX002001002001	Street Lighting	AP3BA1M009	4400003900	Expenditure:Contracted Services:Contractors:Maintenance of Unspecified Assets	EES	55 100	-	All Wards	KHUMALO N	All Councillors
FX002001002001	Street Lighting	AP3BA1M012	4450000300	Expenditure:Inventory Consumed:Materials and Supplies	EES	578 800	31 544	All Wards	KHUMALO N	All Councillors
FX002001002001	Street Lighting	AP3BA1M013	4450000300	Expenditure:Inventory Consumed:Materials and Supplies	EES	130 800	-	All Wards	KHUMALO N	All Councillors
FX002001002001	Street Lighting	AP3BA1M013	4400003900	Expenditure:Contracted Services:Contractors:Maintenance of Unspecified Assets	EES	113 100	-	All Wards	KHUMALO N	All Councillors
FX002001002001	Street Lighting	AP3BA1M016	4450000300	Expenditure:Inventory Consumed:Materials and Supplies	EES	76 600	-	All Wards	KHUMALO N	All Councillors
FX002001002001	Street Lighting	AP3BA1M017	4450000300	Expenditure:Inventory Consumed:Materials and Supplies	EES	1 537 900	195 813	All Wards	KHUMALO N	All Councillors
FX002001002001	Street Lighting	AP3BA1M017	4400003900	Expenditure:Contracted Services:Contractors:Maintenance of Unspecified Assets	EES	391 400	384 315	All Wards	KHUMALO N	All Councillors
FX002001002001	Street Lighting	AP3BA1M020	4450000300	Expenditure:Inventory Consumed:Materials and Supplies	EES	1 308 100	212 670	All Wards	KHUMALO N	All Councillors
FX002001002001	Street Lighting	AP3BA1M017	4450000300	Expenditure:Inventory Consumed:Materials and Supplies	EES	1 537 900	-	All Wards	KHUMALO N	All Councillors
FX002001002001	Street Lighting	AP3BA1M017	4400003900	Expenditure:Contracted Services:Contractors:Maintenance of Unspecified Assets	EES	288 400	-	All Wards	KHUMALO N	All Councillors
FX002001002001	Street Lighting	AP3BA1M020	4450000300	Expenditure:Inventory Consumed:Materials and Supplies	EES	1 308 100	-	All Wards	KHUMALO N	All Councillors
FX002001002001	Street Lighting	AP3BA1M017	4450000300	Expenditure:Inventory Consumed:Materials and Supplies	EES	207 100	-	All Wards	KHUMALO N	All Councillors
FX002001002001	Street Lighting	AP3BA1M017	4400003900	Expenditure:Contracted Services:Contractors:Maintenance of Unspecified Assets	EES	33 100	-	All Wards	KHUMALO N	All Councillors
FX002001002001	Street Lighting	AP3BA1M020	4450000300	Expenditure:Inventory Consumed:Materials and Supplies	EES	155 000	-	All Wards	KHUMALO N	All Councillors
FX002001002002	Process Control	AQ3BA1M021	4450000300	Expenditure:Inventory Consumed:Materials and Supplies	EES	380 400	17 800	All Wards	KHUMALO N	All Councillors
FX002001002002	Process Control	AQ3BA1M021	4400003900	Expenditure:Contracted Services:Contractors:Maintenance of Unspecified Assets	EES	350 000	-	All Wards	KHUMALO N	All Councillors
FX002001002002	Process Control	AQ3BA1M024	4450000300	Expenditure:Inventory Consumed:Materials and Supplies	EES	5 500	-	All Wards	KHUMALO N	All Councillors
FX002001002002	Process Control	AQ3BA1M024	4400003700	Expenditure:Contracted Services:Contractors:Maintenance of Unspecified Assets	EES	319 900	-	All Wards	KHUMALO N	All Councillors
FX002001002002	Process Control	AQ3BA1M143	4400003800	Expenditure:Contracted Services:Contractors:Maintenance of Equipment	EES	2 200	-	All Wards	KHUMALO N	All Councillors
FX002001002002	Process Control	AQ3BA1M142	4400003800	Expenditure:Contracted Services:Contractors:Maintenance of Equipment	EES	62 500	-	All Wards	KHUMALO N	All Councillors
FX002001002002	Process Control	AQ3BA1M143	4400003800	Expenditure:Contracted Services:Contractors:Maintenance of Equipment	EES	2 217 100	-	All Wards	KHUMALO N	All Councillors
FX002001002002	Process Control	AQ3BA1M143	4400003800	Expenditure:Contracted Services:Contractors:Maintenance of Equipment	EES	2 828 300	2 715 005	All Wards	KHUMALO N	All Councillors
FX002001002002	Process Control	AQ3BA1M143	4400003800	Expenditure:Contracted Services:Contractors:Maintenance of Equipment	EES	1 000 000	-	All Wards	KHUMALO N	All Councillors
FX002001002002	Process Control	AQ3BA1M143	4400003800	Expenditure:Contracted Services:Contractors:Maintenance of Equipment	EES	6 719 200	-	All Wards	KHUMALO N	All Councillors
FX002001002002	Process Control	AQ3BA1M143	4400003800	Expenditure:Contracted Services:Contractors:Maintenance of Equipment	EES	1 515 000	-	All Wards	KHUMALO N	All Councillors
FX002001002002	Process Control	AQ3BA1M143	4400003800	Expenditure:Contracted Services:Contractors:Maintenance of Equipment	EES	3 247 500	-	All Wards	KHUMALO N	All Councillors
FX003001003	Pollution Control	AR7BA1M071	4400003700	Expenditure:Contracted Services:Contractors:Maintenance of Buildings and Facilities	COMMS	3 300	-	All Wards	MATHEBULA STM	All Councillors
FX003001003	Pollution Control	AR7BA1M142	4400003800	Expenditure:Contracted Services:Contractors:Maintenance of Equipment	COMMS	10 300	-	All Wards	MATHEBULA STM	All Councillors

50	
00	

50			-							
mSCOA FUNCTION	mSCOA FUNCTION DESCRIPTION	SAP PROFIT CENTRE	SAP GL	PROJECT DESCRIPTION	DEPARTMENT	ADJUSTED BUDGET 2019/2020	ACTUAL AS AT MARCH 2020 (YTD)	WARD NUMBER	RESPONSIBLE DEPUTY MUNICIPAL MANAGER	WARD COUNCILLOR
FX003001003	Pollution Control	AR7BA1M071	4400003900	Expenditure:Contracted Services:Contractors:Maintenance of Unspecified Assets	COMMS	1 030 000	19 640	All Wards	MATHEBULA STM	All Councillors
FX004001001001	Mayor and Council	AS7BA1M142	4400003800	Expenditure:Contracted Services:Contractors:Maintenance of Equipment	CS	3 800	-	All Wards	MASONDO SS	All Councillors
FX004001001001	Mayor and Council	AS7BA1M135	4400003700	Expenditure:Contracted Services:Contractors:Maintenance of Unspecified Assets	CS	52 700	-	All Wards	MASONDO SS	All Councillors
FX005001003002	Revenue and Expenditure	DS7BA1M142	4400003800	Expenditure:Contracted Services:Contractors:Maintenance of Equipment	FS	7 800	-	All Wards	KUNENE M	All Councillors
FX005001005	Fleet Management	BF7BA1M142	4400003800	Expenditure:Contracted Services:Contractors:Maintenance of Equipment	ESS	5 000	-	All Wards	KHUMALO N	All Councillors
FX005001005	Fleet Management	BF7BA1V001	4450000300	Expenditure:Inventory Consumed:Materials and Supplies	ESS	9 396 800	-	All Wards	KHUMALO N	All Councillors
FX005001005	Fleet Management	BF7BA1V001	4400003900	Expenditure:Contracted Services:Contractors:Maintenance of Unspecified Assets	ESS	957 200	-	All Wards	KHUMALO N	All Councillors
FX005001005	Fleet Management	BF7BA1V004	4450000300	Expenditure:Inventory Consumed:Materials and Supplies	ESS	4 225 000	-	All Wards	KHUMALO N	All Councillors
FX005001005	Fleet Management	BF7BA1V004	4400003900	Expenditure:Contracted Services:Contractors:Maintenance of Unspecified Assets	ESS	515 000	-	All Wards	KHUMALO N	All Councillors
FX005001005	Fleet Management	BF7BA1V004	4400003900	Expenditure:Contracted Services:Contractors:Maintenance of Unspecified Assets	ESS	1 545 000	-	All Wards	KHUMALO N	All Councillors
FX005001006003	Occupational Clinic	BI7BA1M071	4450000300	Expenditure:Inventory Consumed:Materials and Supplies	COMMS	12 800	-	All Wards	MATHEBULA STM	All Councillors
FX005001006003	Occupational Clinic	BI7BA1M070	4450000300	Expenditure:Inventory Consumed:Materials and Supplies	COMMS	9 900	-	All Wards	MATHEBULA STM	All Councillors
FX005001006003	Occupational Clinic	BI7BA1M070	4400003700	Expenditure:Contracted Services:Contractors:Maintenance of Buildings and Facilities	COMMS	11 500	-	All Wards	MATHEBULA STM	All Councillors
FX005001006003	Occupational Clinic	BI7BA1M166	4400003800	Expenditure:Contracted Services:Contractors:Maintenance of Equipment	COMMS	11 500	7 400	All Wards	MATHEBULA STM	All Councillors
FX005001006003	Occupational Clinic	BI7BA1M142	4400003800	Expenditure:Contracted Services:Contractors:Maintenance of Equipment	COMMS	7 000	4 091	All Wards	MATHEBULA STM	All Councillors
FX005001006003	Occupational Clinic	BI7BA1M142	4400003800	Expenditure:Contracted Services:Contractors:Maintenance of Equipment	COMMS	2 800	-	All Wards	MATHEBULA STM	All Councillors
FX005001006003	Occupational Clinic	BI7BA1M071	4450000300	Expenditure:Inventory Consumed:Materials and Supplies	COMMS	5 800	-	All Wards	MATHEBULA STM	All Councillors
FX005001006004	Training and Industrial Relations	BJ7BA1M142	4400003800	Expenditure:Contracted Services:Contractors:Maintenance of Equipment	CS	2 100	-	All Wards	MASONDO SS	All Councillors
FX005001007	Information Technology	BK7BA1M139	4400003800	Expenditure:Contracted Services:Contractors:Maintenance of Equipment	CS	1 009 700	-	All Wards	MASONDO SS	All Councillors
FX005001007	Information Technology	BK7BA1M108	4400003700	Expenditure:Contracted Services:Contractors:Maintenance of Buildings and Facilities	CS	3 208 200	-	All Wards	MASONDO SS	All Councillors
FX005001010	Property Services	BN7BA1M071	4450000300	Expenditure:Inventory Consumed:Materials and Supplies	CD	8 100	-	All Wards	NDONGA N	All Councillors
FX005001013	Supply Chain Management	BQ7BA1M142	4400003800	Expenditure:Contracted Services:Contractors:Maintenance of Equipment	FS	5 800	-	All Wards	KUNENE M	All Councillors
FX010001004	Development Facilitation	CA7BA1M071	4400003700	Expenditure:Contracted Services:Contractors:Maintenance of Buildings and Facilities	CD	42 200	-	All Wards	NDONGA N	All Councillors
FX010001004	Development Facilitation	CA7BA1M071	4400003700	Expenditure:Contracted Services:Contractors:Maintenance of Buildings and Facilities	CD	1 800	-	All Wards	NDONGA N	All Councillors
FX010001006	Town Planning Building Regulations and Enforcement and City Engineer	CD7BA1M142	4400003800	Expenditure:Contracted Services:Contractors:Maintenance of Equipment	CD	1 000	-	All Wards	NDONGA N	All Councillors
FX010001007001	Project Management Unit - Administration	CE7BA1M166	4400003800	Expenditure:Contracted Services:Contractors:Maintenance of Equipment	IS	6 400	-	All Wards	HLELA S	All Councillors
FX011001005	Fire Fighting and Protection	CK7BA1M059	4450000300	Expenditure:Inventory Consumed:Materials and Supplies	COMMS	6 700	-	All Wards	MATHEBULA STM	All Councillors
FX011001005	Fire Fighting and Protection	CK7BA1M058	4450000300	Expenditure:Inventory Consumed:Materials and Supplies	COMMS	4 500	-	All Wards	MATHEBULA STM	All Councillors

51										
mSCOA FUNCTION	mSCOA FUNCTION DESCRIPTION	SAP PROFIT CENTRE	SAP GL	PROJECT DESCRIPTION	DEPARTMENT	ADJUSTED BUDGET 2019/2020	ACTUAL AS AT MARCH 2020 (YTD)	WARD NUMBER	RESPONSIBLE DEPUTY MUNICIPAL MANAGER	w
FX011001005 F	Fire Fighting and Protection	CK7BA1M166	4400003800	Expenditure:Contracted Services:Contractors:Maintenance of Equipment	COMMS	5 400	-	All Wards	MATHEBULA STM	Γ
FX011001005 F	Fire Fighting and Protection	CK7BA1M142	4400003800	Expenditure:Contracted Services:Contractors:Maintenance of Equipment	COMMS	73 000	-	All Wards	MATHEBULA STM	
FX012001004001 R	Roads - Railway Sidings	CM7BA1M135	4400003700	Expenditure:Contracted Services:Contractors:Maintenance of Unspecified Assets	IS	1 157 900	-	All Wards	HLELA S	
FX012001004002 R	Roads - Urban Roads	CN7BA1M166	4400003800	Expenditure:Contracted Services:Contractors:Maintenance of Equipment	IS	3 400	-	All Wards	HLELA S	
FX012001004002	Roads - Urban Roads	CN7BA1M021	4450000300	Expenditure:Inventory Consumed:Materials and Supplies	IS	213 200	-	All Wards	HLELA S	
FX012001004002	Roads - Urban Roads	CN7BA1M021	4400003900	Expenditure:Contracted Services:Contractors:Maintenance of Unspecified Assets	IS	1 146 400	168 355	All Wards	HLELA S	
FX012001004002	Roads - Urban Roads	CN7BA1M142	4400003800	Expenditure:Contracted Services:Contractors:Maintenance of Equipment	IS	12 900	-	All Wards	HLELA S	
FX012001004002	Roads - Urban Roads	CN7BA1M029	4450000300	Expenditure:Inventory Consumed:Materials and Supplies	IS	1 086 700	-	All Wards	HLELA S	
FX012001004002 R	Roads - Urban Roads	CN7BA1M032	4450000300	Expenditure:Inventory Consumed:Materials and Supplies	IS	13 900	-	All Wards	HLELA S	
FX012001004002 R	Roads - Urban Roads	CN7BA1M127	4400003900	Expenditure:Contracted Services:Contractors:Maintenance of Unspecified Assets	IS	205 300	185 850	All Wards	HLELA S	
FX012001004002 R	Roads - Urban Roads	CN7BA1M021	4450000300	Expenditure:Inventory Consumed:Materials and Supplies	IS	651 200	-	All Wards	HLELA S	
FX012001004002 R	Roads - Urban Roads	CN7BA1M029	4450000300	Expenditure:Inventory Consumed:Materials and Supplies	IS	1 854 000	251 389	All Wards	HLELA S	
FX012001004002 R	Roads - Urban Roads	CN7BA1M029	4400003900	Expenditure:Contracted Services:Contractors:Maintenance of Unspecified Assets	IS	1 324 000	1 051 399	All Wards	HLELA S	
FX012001004002 R	Roads - Urban Roads	CN7BA1M029	4400003900	Expenditure:Contracted Services:Contractors:Maintenance of Unspecified Assets	IS	38 400	-	All Wards	HLELA S	
FX012001004002 R	Roads - Urban Roads	CN7BA1M032	4450000300	Expenditure:Inventory Consumed:Materials and Supplies	IS	217 300	-	All Wards	HLELA S	
FX012001004002 R	Roads - Urban Roads	CN7BA1M032	4400003900	Expenditure:Contracted Services:Contractors:Maintenance of Unspecified Assets	IS	71 700	-	All Wards	HLELA S	
FX012001004002 R	Roads - Urban Roads	CN7BA1M032	4400003900	Expenditure:Contracted Services:Contractors:Maintenance of Unspecified Assets	IS	229 300	-	All Wards	HLELA S	
FX012001004002 R	Roads - Urban Roads	CN7BA1M021	4450000300	Expenditure:Inventory Consumed:Materials and Supplies	IS	864 200	472 718	All Wards	HLELA S	
FX012001004002 R	Roads - Urban Roads	CN7BA1M021	4400003900	Expenditure:Contracted Services:Contractors:Maintenance of Unspecified Assets	IS	608 500	-	All Wards	HLELA S	
FX012001004002 R	Roads - Urban Roads	CN7BA1M127	4450000300	Expenditure:Inventory Consumed:Materials and Supplies	IS	652 000	15 600	All Wards	HLELA S	
FX012001004002 R	Roads - Urban Roads	CN7BA1M127	4400003900	Expenditure:Contracted Services:Contractors:Maintenance of Unspecified Assets	IS	127 100	-	All Wards	HLELA S	
FX012001004002 R	Roads - Urban Roads	CN7BA1M127	4400003900	Expenditure:Contracted Services:Contractors:Maintenance of Unspecified Assets	IS	6 400	-	All Wards	HLELA S	
FX012001004002 R	Roads - Urban Roads	CN7BA1M126	4450000300	Expenditure:Inventory Consumed:Materials and Supplies	IS	114 600	-	All Wards	HLELA S	
FX012001004003 R	Roads - Rural Roads	CO7BA1M143	4400003800	Expenditure:Contracted Services:Contractors:Maintenance of Equipment	IS	600	-	All Wards	HLELA S	
FX012001004003 R	Roads - Rural Roads	CO7BA1M142	4400003800	Expenditure:Contracted Services:Contractors:Maintenance of Equipment	IS	6 000	-	All Wards	HLELA S	
FX012001004003 R	Roads - Rural Roads	CO7BA1M127	4400003900	Expenditure:Contracted Services:Contractors:Maintenance of Unspecified Assets	IS	360 500	-	All Wards	HLELA S	

ARD COUNCILLOR	
All Councillors	

5	2
J	2

mSCOA FUNCTION	mSCOA FUNCTION DESCRIPTION	SAP PROFIT CENTRE	SAP GL	PROJECT DESCRIPTION	DEPARTMENT	ADJUSTED BUDGET 2019/2020	ACTUAL AS AT MARCH 2020 (YTD)	WARD NUMBER	RESPONSIBLE DEPUTY MUNICIPAL MANAGER	w
FX012001004003 F	Roads - Rural Roads	CO7BA1M126	4450000300	Expenditure:Inventory Consumed:Materials and Supplies	IS	65 200	-	All Wards	HLELA S	
FX012001004003 F	Roads - Rural Roads	CO7BA1M029	4450000300	Expenditure:Inventory Consumed:Materials and Supplies	IS	17 942 000	28 436	All Wards	HLELA S	
FX012001004003 F	Roads - Rural Roads	CO7BA1M029	4400003900	Expenditure:Contracted Services:Contractors:Maintenance of Unspecified Assets	IS	1 545 000	274 907	All Wards	HLELA S	
FX012001004003 F	Roads - Rural Roads	CO7BA1M032	4400003900	Expenditure:Contracted Services:Contractors:Maintenance of Unspecified Assets	IS	584 800	-	All Wards	HLELA S	
FX012001005 T	Taxi Ranks	CP7BA1M091	4450000300	Expenditure:Inventory Consumed:Materials and Supplies	COMMS	2 100	-	All Wards	MATHEBULA STM	
FX013001001 E	Beaches and Jetties	CS7BA1M078	4400003700	Expenditure:Contracted Services:Contractors:Maintenance of Buildings and Facilities	COMMS	3 700	-	All Wards	MATHEBULA STM	
FX013001001 E	Beaches and Jetties	CS7BA1M079	4450000300	Expenditure:Inventory Consumed:Materials and Supplies	COMMS	4 400	-	All Wards	MATHEBULA STM	
FX013001001 E	Beaches and Jetties	CS7BA1M079	4400003700	Expenditure:Contracted Services:Contractors:Maintenance of Buildings and Facilities	COMMS	1 500	-	All Wards	MATHEBULA STM	
FX013001001 E	Beaches and Jetties	CS7BA1M078	4450000300	Expenditure:Inventory Consumed:Materials and Supplies	COMMS	3 800	-	All Wards	MATHEBULA STM	
FX013001001 E	Beaches and Jetties	CS7BA1M079	4450000300	Expenditure:Inventory Consumed:Materials and Supplies	COMMS	3 300	-	All Wards	MATHEBULA STM	
FX013001001 E	Beaches and Jetties	CS7BA1M079	4400003700	Expenditure:Contracted Services:Contractors:Maintenance of Buildings and Facilities	COMMS	16 500	-	All Wards	MATHEBULA STM	
FX013001001 E	Beaches and Jetties	CS7BA1M078	4450000300	Expenditure:Inventory Consumed:Materials and Supplies	COMMS	1 400	-	All Wards	MATHEBULA STM	
FX013001001 E	Beaches and Jetties	CS7BA1M078	4400003700	Expenditure:Contracted Services:Contractors:Maintenance of Buildings and Facilities	COMMS	3 100	-	All Wards	MATHEBULA STM	
FX013001001 E	Beaches and Jetties	CS7BA1M142	4400003800	Expenditure:Contracted Services:Contractors:Maintenance of Equipment	COMMS	3 800	-	All Wards	MATHEBULA STM	
FX013001001 E	Beaches and Jetties	CS7BA1M079	4450000300	Expenditure:Inventory Consumed:Materials and Supplies	COMMS	6 400	-	All Wards	MATHEBULA STM	
FX013001001 E	Beaches and Jetties	CS7BA1M079	4400003700	Expenditure:Contracted Services:Contractors:Maintenance of Buildings and Facilities	COMMS	33 100	-	All Wards	MATHEBULA STM	
FX013001001 E	Beaches and Jetties	CS7BA1M079	4450000300	Expenditure:Inventory Consumed:Materials and Supplies	COMMS	2 800	-	All Wards	MATHEBULA STM	
FX013001001 E	Beaches and Jetties	CS7BA1M078	4450000300	Expenditure:Inventory Consumed:Materials and Supplies	COMMS	77 300	-	All Wards	MATHEBULA STM	
FX013001001 E	Beaches and Jetties	CS7BA1M079	4400003700	Expenditure:Contracted Services:Contractors:Maintenance of Buildings and Facilities	COMMS	2 606 900	879 584	All Wards	MATHEBULA STM	
FX013001002 C	Community Parks (including Nurseries)	CT7BA1M142	4450000300	Expenditure:Inventory Consumed:Materials and Supplies	COMMS	1 197 500	538 722	All Wards	MATHEBULA STM	
FX013001002 C	Community Parks (including Nurseries)	CT7BA1M171	4450000300	Expenditure:Inventory Consumed:Materials and Supplies	COMMS	950 100	-	All Wards	MATHEBULA STM	
FX013001002 C	Community Parks (including Nurseries)	CT7BA1M171	4400003900	Expenditure:Contracted Services:Contractors:Maintenance of Unspecified Assets	COMMS	4 434 300	562 792	All Wards	MATHEBULA STM	
FX013002003002 F	Recreational Facilities - Parks Administration	CX7BA1M142	4400003800	Expenditure:Contracted Services:Contractors:Maintenance of Equipment	COMMS	200	-	All Wards	MATHEBULA STM	
FX013002003003 F	Recreational Facilities - Swimming Pools	CY7BA1M079	4400003700	Expenditure:Contracted Services:Contractors:Maintenance of Buildings and Facilities	COMMS	4 900	-	All Wards	MATHEBULA STM	T
FX013002003003 F	Recreational Facilities - Swimming Pools	CY7BA1M078	4400003700	Expenditure:Contracted Services:Contractors:Maintenance of Buildings and Facilities	COMMS	1 600	-	All Wards	MATHEBULA STM	
FX013002003003 F	Recreational Facilities - Swimming Pools	CY7BA1M079	4450000300	Expenditure:Inventory Consumed:Materials and Supplies	COMMS	8 400	-	All Wards	MATHEBULA STM	T

All CouncillorsAll Councillors </th <th>ARD</th> <th>COUNCILLOR</th> <th>r </th>	ARD	COUNCILLOR	r 
All CouncillorsAll Councillors	All	Councillors	
All CouncillorsAll Councillors	All	Councillors	
All CouncillorsAll Councillors	All	Councillors	
All CouncillorsAll Councillors	All	Councillors	
All CouncillorsAll Councillors	All	Councillors	
All CouncillorsAll Councillors	All	Councillors	
All CouncillorsAll Councillors	All	Councillors	
All CouncillorsAll Councillors	All	Councillors	
All CouncillorsAll Councillors	All	Councillors	
All CouncillorsAll Councillors	All	Councillors	
All CouncillorsAll Councillors	All	Councillors	
All Councillors	All	Councillors	
All CouncillorsAll Councillors	All	Councillors	
All Councillors	All	Councillors	
All Councillors	All	Councillors	
All Councillors	All	Councillors	
All Councillors	All	Councillors	
All Councillors	All	Councillors	
All Councillors All Councillors All Councillors All Councillors All Councillors All Councillors	All	Councillors	
All Councillors All Councillors All Councillors All Councillors All Councillors	All	Councillors	
All Councillors All Councillors All Councillors	All	Councillors	
All Councillors All Councillors	All	Councillors	
All Councillors	All	Councillors	
	All	Councillors	
All Councillors	All	Councillors	
	All	Councillors	

_	-
5	2
ີ	0
-	-

53										
mSCOA FUNCTION	mSCOA FUNCTION DESCRIPTION	SAP PROFIT CENTRE	SAP GL	PROJECT DESCRIPTION	DEPARTMENT	ADJUSTED BUDGET 2019/2020	ACTUAL AS AT MARCH 2020 (YTD)	WARD NUMBER	RESPONSIBLE DEPUTY MUNICIPAL MANAGER	WAF
FX013002003003	Recreational Facilities - Swimming Pools	CY7BA1M079	4400003700	Expenditure:Contracted Services:Contractors:Maintenance of Buildings and Facilities	COMMS	3 400	-	All Wards	MATHEBULA STM	
FX013002003003	Recreational Facilities - Swimming Pools	CY7BA1M078	4450000300	Expenditure:Inventory Consumed:Materials and Supplies	COMMS	11 200	-	All Wards	MATHEBULA STM	
FX013002003003	Recreational Facilities - Swimming Pools	CY7BA1M079	4450000300	Expenditure:Inventory Consumed:Materials and Supplies	COMMS	2 600	-	All Wards	MATHEBULA STM	
FX013002003003	Recreational Facilities - Swimming Pools	CY7BA1M079	4400003700	Expenditure:Contracted Services:Contractors:Maintenance of Buildings and Facilities	COMMS	20 400	-	All Wards	MATHEBULA STM	
FX013002003003	Recreational Facilities - Swimming Pools	CY7BA1M078	4450000300	Expenditure:Inventory Consumed:Materials and Supplies	COMMS	3 300	-	All Wards	MATHEBULA STM	
FX013002003003	Recreational Facilities - Swimming Pools	CY7BA1M079	4450000300	Expenditure:Inventory Consumed:Materials and Supplies	COMMS	30 900	-	All Wards	MATHEBULA STM	
FX013002003003	Recreational Facilities - Swimming Pools	CY7BA1M142	4400003800	Expenditure:Contracted Services:Contractors:Maintenance of Equipment	COMMS	3 700	-	All Wards	MATHEBULA STM	
FX013002003003	Recreational Facilities - Swimming Pools	CY7BA1M079	4450000300	Expenditure:Inventory Consumed:Materials and Supplies	COMMS	4 400	-	All Wards	MATHEBULA STM	
FX013002003003	Recreational Facilities - Swimming Pools	CY7BA1M079	4400003700	Expenditure:Contracted Services:Contractors:Maintenance of Buildings and Facilities	COMMS	14 700	-	All Wards	MATHEBULA STM	
FX013002003003	Recreational Facilities - Swimming Pools	CY7BA1M079	4450000300	Expenditure:Inventory Consumed:Materials and Supplies	COMMS	2 100	-	All Wards	MATHEBULA STM	
FX013002003003	Recreational Facilities - Swimming Pools	CY7BA1M078	4450000300	Expenditure:Inventory Consumed:Materials and Supplies	COMMS	6 400	-	All Wards	MATHEBULA STM	
FX013002004001	Sport Development and Sportfields	CZ7BA1M079	4400003700	Expenditure:Contracted Services:Contractors:Maintenance of Buildings and Facilities	COMMS	4 500	-	All Wards	MATHEBULA STM	
FX013002004001	Sport Development and Sportfields	CZ7BA1M078	4450000300	Expenditure:Inventory Consumed:Materials and Supplies	COMMS	5 200	-	All Wards	MATHEBULA STM	
FX013002004001	Sport Development and Sportfields	CZ7BA1M078	4400003700	Expenditure:Contracted Services:Contractors:Maintenance of Buildings and Facilities	COMMS	6 700	-	All Wards	MATHEBULA STM	
FX013002004001	Sport Development and Sportfields	CZ7BA1M079	4450000300	Expenditure:Inventory Consumed:Materials and Supplies	COMMS	16 500	-	All Wards	MATHEBULA STM	
FX013002004001	Sport Development and Sportfields	CZ7BA1M079	4400003700	Expenditure:Contracted Services:Contractors:Maintenance of Buildings and Facilities	COMMS	16 300	-	All Wards	MATHEBULA STM	
FX013002004001	Sport Development and Sportfields	CZ7BA1M078	4450000300	Expenditure:Inventory Consumed:Materials and Supplies	COMMS	123 600	-	All Wards	MATHEBULA STM	
FX013002004001	Sport Development and Sportfields	CZ7BA1M079	4450000300	Expenditure:Inventory Consumed:Materials and Supplies	COMMS	7 300	-	All Wards	MATHEBULA STM	
FX013002004001	Sport Development and Sportfields	CZ7BA1M079	4450000300	Expenditure:Inventory Consumed:Materials and Supplies	COMMS	10 300	-	All Wards	MATHEBULA STM	
FX013002004001	Sport Development and Sportfields	CZ7BA1M079	4400003700	Expenditure:Contracted Services:Contractors:Maintenance of Buildings and Facilities	COMMS	6 300	-	All Wards	MATHEBULA STM	
FX013002004001	Sport Development and Sportfields	CZ7BA1M078	4450000300	Expenditure:Inventory Consumed:Materials and Supplies	COMMS	3 100	-	All Wards	MATHEBULA STM	
FX013002004001	Sport Development and Sportfields	CZ7BA1M142	4450000300	Expenditure:Inventory Consumed:Materials and Supplies	COMMS	183 400	6 240	All Wards	MATHEBULA STM	
FX013002004001	Sport Development and Sportfields	CZ7BA1M079	4450000300	Expenditure:Inventory Consumed:Materials and Supplies	COMMS	190 600	-	All Wards	MATHEBULA STM	
FX013002004001	Sport Development and Sportfields	CZ7BA1M079	4400003700	Expenditure:Contracted Services:Contractors:Maintenance of Buildings and Facilities	COMMS	317 300	354 833	All Wards	MATHEBULA STM	
FX013002004001	Sport Development and Sportfields	CZ7BA1M079	4450000300	Expenditure:Inventory Consumed:Materials and Supplies	COMMS	56 700	-	All Wards	MATHEBULA STM	,
FX013002004001	Sport Development and Sportfields	CZ7BA1M079	4400003700	Expenditure:Contracted Services:Contractors:Maintenance of Buildings and Facilities	COMMS	22 100	-	All Wards	MATHEBULA STM	

ARD	COUNCILLOR	
All	Councillors	

,		1	
ť	)	/1	
7	-		

54		-								
mSCOA FUNCTION	mSCOA FUNCTION DESCRIPTION	SAP PROFIT CENTRE	SAP GL	PROJECT DESCRIPTION	DEPARTMENT	ADJUSTED BUDGET 2019/2020	ACTUAL AS AT MARCH 2020 (YTD)	WARD NUMBER	RESPONSIBLE DEPUTY MUNICIPAL MANAGER	WAR
FX013002004001	Sport Development and Sportfields	CZ7BA1M078	4450000300	Expenditure:Inventory Consumed:Materials and Supplies	COMMS	56 700	-	All Wards	MATHEBULA STM	A
FX013002004001	Sport Development and Sportfields	CZ7BA1M078	4400003700	Expenditure:Contracted Services:Contractors:Maintenance of Buildings and Facilities	COMMS	27 700	-	All Wards	MATHEBULA STM	A
FX013002004002	Sports Grounds and Stadiums - Stadium	DB7BA1M079	4400003700	Expenditure:Contracted Services:Contractors:Maintenance of Buildings and Facilities	COMMS	11 100	-	All Wards	MATHEBULA STM	A
FX013002004002	Sports Grounds and Stadiums - Stadium	DB7BA1M079	4400003700	Expenditure:Contracted Services:Contractors:Maintenance of Buildings and Facilities	COMMS	44 100	-	All Wards	MATHEBULA STM	A
FX014001003	Solid Waste Removal	DC4BA1M142	4400003800	Expenditure:Contracted Services:Contractors:Maintenance of Equipment	COMMS	11 100	-	All Wards	MATHEBULA STM	A
FX015001001	Public Toilets	DF5BA1M159	4450000300	Expenditure:Inventory Consumed:Materials and Supplies	COMMS	6 400	-	All Wards	MATHEBULA STM	A
FX015001001	Public Toilets	DF5BA1M158	4450000300	Expenditure:Inventory Consumed:Materials and Supplies	COMMS	1 400	-	All Wards	MATHEBULA STM	A
FX015001001	Public Toilets	DF5BA1M159	4450000300	Expenditure:Inventory Consumed:Materials and Supplies	COMMS	2 300	-	All Wards	MATHEBULA STM	A
FX015001001	Public Toilets	DF5BA1M158	4450000300	Expenditure:Inventory Consumed:Materials and Supplies	COMMS	2 100	-	All Wards	MATHEBULA STM	A
FX015001001	Public Toilets	DF5BA1M159	4450000300	Expenditure:Inventory Consumed:Materials and Supplies	COMMS	2 100	-	All Wards	MATHEBULA STM	A
FX015001001	Public Toilets	DF5BA1M158	4450000300	Expenditure:Inventory Consumed:Materials and Supplies	COMMS	2 100	-	All Wards	MATHEBULA STM	A
FX015001002002	Sewerage - Pumpstations	DH5BA1M045	4450000300	Expenditure:Inventory Consumed:Materials and Supplies	IS	2 700	-	All Wards	HLELA S	Å
FX015001002002	Sewerage - Pumpstations	DH5BA1M045	4400003700	Expenditure:Contracted Services:Contractors:Maintenance of Unspecified Assets	IS	3 368 100	-	All Wards	HLELA S	Å
FX015001002002	Sewerage - Pumpstations	DH5BA1M045	4400003700	Expenditure:Contracted Services:Contractors:Maintenance of Unspecified Assets	IS	464 500	-	All Wards	HLELA S	A
FX015001002002	Sewerage - Pumpstations	DH5BA1M041	4450000300	Expenditure:Inventory Consumed:Materials and Supplies	IS	1 800	-	All Wards	HLELA S	Å
FX015001002002	Sewerage - Pumpstations	DH5BA1M044	4450000300	Expenditure:Inventory Consumed:Materials and Supplies	IS	380 400	-	All Wards	HLELA S	Å
FX015001002002	Sewerage - Pumpstations	DH5BA1M041	4400003700	Expenditure:Contracted Services:Contractors:Maintenance of Buildings and Facilities	IS	1 738 600	81 223	All Wards	HLELA S	Å
FX015001002002	Sewerage - Pumpstations	DH5BA1M044	4450000300	Expenditure:Inventory Consumed:Materials and Supplies	IS	1 630 000	55 934	All Wards	HLELA S	Å
FX015001002002	Sewerage - Pumpstations	DH5BA1M044	4400003700	Expenditure:Contracted Services:Contractors:Maintenance of Buildings and Facilities	IS	657 200	186 186	All Wards	HLELA S	Å
FX015001002002	Sewerage - Pumpstations	DH5BA1M041	4450000300	Expenditure:Inventory Consumed:Materials and Supplies	IS	4 700	-	All Wards	HLELA S	Å
FX015001002002	Sewerage - Pumpstations	DH5BA1M142	4400003800	Expenditure:Contracted Services:Contractors:Maintenance of Equipment	IS	130 400	-	All Wards	HLELA S	Å
FX015001002002	Sewerage - Pumpstations	DH5BA1M041	4400003700	Expenditure:Contracted Services:Contractors:Maintenance of Buildings and Facilities	IS	31 400	-	All Wards	HLELA S	A
FX015001002002	Sewerage - Pumpstations	DH5BA1M044	4400003900	Expenditure:Contracted Services:Contractors:Maintenance of Unspecified Assets	IS		-			
FX015001002002	Sewerage - Pumpstations	DH5BA1M041	4450000300	Expenditure:Inventory Consumed:Materials and Supplies	IS	2 200	-	All Wards	HLELA S	Å
FX015001002002	Sewerage - Pumpstations	DH5BA1M044	4450000300	Expenditure:Inventory Consumed:Materials and Supplies	IS	2 200	-	All Wards	HLELA S	ŀ
FX015001002003	Sewerage - Sewerage Network	DI5BA1M049	4400003900	Expenditure:Contracted Services:Contractors:Maintenance of Unspecified Assets	IS	265 200	-	All Wards	HLELA S	Å

ARD COUNCILLOR	
All Councillors	
All Councillors	
All Councillors	
All Councillors	

55						ADJUSTED	ACTUAL AS AT			
mSCOA FUNCTION	mSCOA FUNCTION DESCRIPTION	SAP PROFIT CENTRE	SAP GL	PROJECT DESCRIPTION	DEPARTMENT	BUDGET 2019/2020	MARCH 2020 (YTD)	WARD NUMBER	RESPONSIBLE DEPUTY MUNICIPAL MANAGER	w
FX015001002003	Sewerage - Sewerage Network	DI5BA1M052	4450000300	Expenditure:Inventory Consumed:Materials and Supplies	IS	43 900	-	All Wards	HLELA S	
FX015001002003	Sewerage - Sewerage Network	DI5BA1M052	4400003900	Expenditure:Contracted Services:Contractors:Maintenance of Unspecified Assets	IS	174 900	-	All Wards	HLELA S	
FX015001002003	Sewerage - Sewerage Network	DI5BA1M052	4400003900	Expenditure:Contracted Services:Contractors:Maintenance of Unspecified Assets	IS	48 500	-	All Wards	HLELA S	
FX015001002003	Sewerage - Sewerage Network	DI5BA1M142	4400003800	Expenditure:Contracted Services:Contractors:Maintenance of Equipment	IS	8 300	-	All Wards	HLELA S	
FX015001002003	Sewerage - Sewerage Network	DI5BA1M049	4450000300	Expenditure:Inventory Consumed:Materials and Supplies	IS	671 900	217 440	All Wards	HLELA S	
FX015001002003	Sewerage - Sewerage Network	DI5BA1M049	4400003900	Expenditure:Contracted Services:Contractors:Maintenance of Unspecified Assets	IS	480 600	499 825	All Wards	HLELA S	
FX015001002003	Sewerage - Sewerage Network	DI5BA1M049	4400003900	Expenditure:Contracted Services:Contractors:Maintenance of Unspecified Assets	IS	34 800	-	All Wards	HLELA S	
FX015001002003	Sewerage - Sewerage Network	DI5BA1M052	4450000300	Expenditure:Inventory Consumed:Materials and Supplies	IS	4 843 900	1 470	All Wards	HLELA S	
FX015001002003	Sewerage - Sewerage Network	DI5BA1M052	4400003900	Expenditure:Contracted Services:Contractors:Maintenance of Unspecified Assets	IS	108 200	-	All Wards	HLELA S	
FX015001002003	Sewerage - Sewerage Network	DI5BA1M052	4400003900	Expenditure:Contracted Services:Contractors:Maintenance of Unspecified Assets	IS	114 900	157 315	All Wards	HLELA S	
FX015001003	Storm Water Management	DJ5BA1M131	4450000300	Expenditure:Inventory Consumed:Materials and Supplies	IS	881 400	-	All Wards	HLELA S	
FX015001003	Storm Water Management	DJ5BA1M131	4400003900	Expenditure:Contracted Services:Contractors:Maintenance of Unspecified Assets	IS	2 253 900	-	All Wards	HLELA S	
FX015001003	Storm Water Management	DJ5BA1M131	4400003900	Expenditure:Contracted Services:Contractors:Maintenance of Unspecified Assets	IS	578 000	-	All Wards	HLELA S	
FX015001003	Storm Water Management	DJ5BA1M130	4450000300	Expenditure:Inventory Consumed:Materials and Supplies	IS	114 100	-	All Wards	HLELA S	
FX015001003	Storm Water Management	DJ5BA1M130	4400003900	Expenditure:Contracted Services:Contractors:Maintenance of Unspecified Assets	IS	1 701 400	-	All Wards	HLELA S	
FX015001003	Storm Water Management	DJ5BA1M130	4400003900	Expenditure:Contracted Services:Contractors:Maintenance of Unspecified Assets	IS	105 400	-	All Wards	HLELA S	
FX015001003	Storm Water Management	DJ5BA1M025	4450000300	Expenditure:Inventory Consumed:Materials and Supplies	IS	229 300	29 500	All Wards	HLELA S	
FX015001003	Storm Water Management	DJ5BA1M025	4400003900	Expenditure:Contracted Services:Contractors:Maintenance of Unspecified Assets	IS	2 806 500	-	All Wards	HLELA S	
FX015001003	Storm Water Management	DJ5BA1M025	4400003900	Expenditure:Contracted Services:Contractors:Maintenance of Unspecified Assets	IS	853 800	-	All Wards	HLELA S	
FX015001003	Storm Water Management	DJ5BA1M028	4400003900	Expenditure:Contracted Services:Contractors:Maintenance of Unspecified Assets	IS	2 253 900	212 680	All Wards	HLELA S	
FX015001003	Storm Water Management	DJ5BA1M028	4400003900	Expenditure:Contracted Services:Contractors:Maintenance of Unspecified Assets	IS	163 000	-	All Wards	HLELA S	
FX015001003	Storm Water Management	DJ5BA1M025	4450000300	Expenditure:Inventory Consumed:Materials and Supplies	IS	85 700	-	All Wards	HLELA S	
FX015001003	Storm Water Management	DJ5BA1M025	4400003900	Expenditure:Contracted Services:Contractors:Maintenance of Unspecified Assets	IS	3 875 300	-	All Wards	HLELA S	
FX015001003	Storm Water Management	DJ5BA1M025	4400003900	Expenditure:Contracted Services:Contractors:Maintenance of Unspecified Assets	IS	326 000	-	All Wards	HLELA S	
FX015001003	Storm Water Management	DJ5BA1M028	4400003900	Expenditure:Contracted Services:Contractors:Maintenance of Unspecified Assets	IS	1 434 900	-	All Wards	HLELA S	
FX015001003	Storm Water Management	DJ5BA1M115	4400003900	Expenditure:Contracted Services:Contractors:Maintenance of Unspecified Assets	IS	1 030 000	-	All Wards	HLELA S	

All CouncillorsAll Councillors	ARD	COUNCILLOR	
All CouncillorsAll Councillors	All	Councillors	
All CouncillorsAll Councillors	All	Councillors	
All CouncillorsAll Councillors	All	Councillors	
All CouncillorsAll Councillors	All	Councillors	
All CouncillorsAll Councillors	All	Councillors	
All CouncillorsAll Councillors	All	Councillors	
All CouncillorsAll Councillors	All	Councillors	
All CouncillorsAll Councillors	All	Councillors	
All Councillors	All	Councillors	
All Councillors	All	Councillors	
All Councillors	All	Councillors	
All Councillors	All	Councillors	
All Councillors	All	Councillors	
All Councillors	All	Councillors	
All Councillors	All	Councillors	
All Councillors All Councillors All Councillors All Councillors All Councillors All Councillors	All	Councillors	
All Councillors All Councillors All Councillors All Councillors All Councillors	All	Councillors	
All Councillors All Councillors All Councillors	All	Councillors	
All Councillors All Councillors	All	Councillors	
All Councillors	All	Councillors	
	All	Councillors	
All Councillors	All	Councillors	
	All	Councillors	
All Councillors	All	Councillors	
All Councillors	All	Councillors	
All Councillors	All	Councillors	

56	

mSCOA FUNCTION	mSCOA FUNCTION DESCRIPTION	SAP PROFIT CENTRE	SAP GL	PROJECT DESCRIPTION	DEPARTMENT	ADJUSTED BUDGET 2019/2020	ACTUAL AS AT MARCH 2020 (YTD)	WARD NUMBER	RESPONSIBLE DEPUTY MUNICIPAL MANAGER	w
FX015001004	Treatment	DK5BA1M131	4400003900	Expenditure:Contracted Services:Contractors:Maintenance of Unspecified Assets	IS	4 102 800	358 253	All Wards	HLELA S	
FX016001001003		DL6BA1M151	4400003900	Expenditure:Contracted Services:Contractors:Maintenance of Unspecified Assets	IS	494 400	-	All Wards	HLELA S	
FX016001001003	Water Treatment - Scientific Services	DL6BA1M033	4450000300	Expenditure:Inventory Consumed:Materials and Supplies	IS	38 000	-	All Wards	HLELA S	
FX016001001003	Water Treatment - Scientific Services	DL6BA1M033	4400003700	Expenditure:Contracted Services:Contractors:Maintenance of Unspecified Assets	IS	36 400	-	All Wards	HLELA S	
FX016001001003	Water Treatment - Scientific Services	DL6BA1M036	4450000300	Expenditure:Inventory Consumed:Materials and Supplies	IS	600	-	All Wards	HLELA S	
FX016001001003	Water Treatment - Scientific Services	DL6BA1M142	4400003800	Expenditure:Contracted Services:Contractors:Maintenance of Equipment	IS	205 100	-	All Wards	HLELA S	
FX016001001003	Water Treatment - Scientific Services	DL6BA1M143	4400003800	Expenditure:Contracted Services:Contractors:Maintenance of Equipment	IS	1 744 600	1 077 409	All Wards	HLELA S	
FX016001002001	Water Distribution - Rural Water	DM6BA1M033	4450000300	Expenditure:Inventory Consumed:Materials and Supplies	IS	14 300	-	All Wards	HLELA S	
FX016001002001	Water Distribution - Rural Water	DM6BA1M033	4400003900	Expenditure:Contracted Services:Contractors:Maintenance of Unspecified Assets	IS	141 100	28 500	All Wards	HLELA S	
FX016001002001	Water Distribution - Rural Water	DM6BA1M142	4400003800	Expenditure:Contracted Services:Contractors:Maintenance of Equipment	IS	9 800	-	All Wards	HLELA S	
FX016001002001	Water Distribution - Rural Water	DM6BA1M037	4450000300	Expenditure:Inventory Consumed:Materials and Supplies	IS	210 300	-	All Wards	HLELA S	
FX016001002001	Water Distribution - Rural Water	DM6BA1M033	4450000300	Expenditure:Inventory Consumed:Materials and Supplies	IS	560 800	141 623	All Wards	HLELA S	
FX016001002001	Water Distribution - Rural Water	DM6BA1M033	4400003900	Expenditure:Contracted Services:Contractors:Maintenance of Unspecified Assets	IS	81 500	-	All Wards	HLELA S	
FX016001002001	Water Distribution - Rural Water	DM6BA1M036	4450000300	Expenditure:Inventory Consumed:Materials and Supplies	IS	522 300	60 159	All Wards	HLELA S	
FX016001002001	Water Distribution - Rural Water	DM6BA1M036	4400003900	Expenditure:Contracted Services:Contractors:Maintenance of Unspecified Assets	IS	46 000	-	All Wards	HLELA S	
FX016001002002	Water Distribution - Urban Water	DN6BA1M033	4450000300	Expenditure:Inventory Consumed:Materials and Supplies	IS	380 400	174 016	All Wards	HLELA S	
FX016001002002	Water Distribution - Urban Water	DN6BA1M036	4450000300	Expenditure:Inventory Consumed:Materials and Supplies	IS	29 900	-	All Wards	HLELA S	
FX016001002002	Water Distribution - Urban Water	DN6BA1M142	4400003800	Expenditure:Contracted Services:Contractors:Maintenance of Equipment	IS	8 300	-	All Wards	HLELA S	
FX016001002002	Water Distribution - Urban Water	DN6BA1M037	4450000300	Expenditure:Inventory Consumed:Materials and Supplies	IS	2 502 500	501	All Wards	HLELA S	
FX016001002002	Water Distribution - Urban Water	DN6BA1M037	4400003900	Expenditure:Contracted Services:Contractors:Maintenance of Unspecified Assets	IS	511 400	193 326	All Wards	HLELA S	
FX016001002002	Water Distribution - Urban Water	DN6BA1M036	4450000300	Expenditure:Inventory Consumed:Materials and Supplies	IS	300	-	All Wards	HLELA S	
FX016001002002	Water Distribution - Urban Water	DN6BA1M033	4450000300	Expenditure:Inventory Consumed:Materials and Supplies	IS	1 820 800	-	All Wards	HLELA S	
FX016001002002	Water Distribution - Urban Water	DN6BA1M033	4400003900	Expenditure:Contracted Services:Contractors:Maintenance of Unspecified Assets	IS	2 934 000	1 032 234	All Wards	HLELA S	F
FX016001002002	Water Distribution - Urban Water	DN6BA1M036	4450000300	Expenditure:Inventory Consumed:Materials and Supplies	IS	1 762 400	-	All Wards	HLELA S	F
FX016001002002	Water Distribution - Urban Water	DN6BA1M036	4400003900	Expenditure:Contracted Services:Contractors:Maintenance of Unspecified Assets	IS	3 803 300	643 686	All Wards	HLELA S	
FX016001002002	Water Distribution - Urban Water	DN6BA1M036	4400003900	Expenditure:Contracted Services:Contractors:Maintenance of Unspecified Assets	IS	810 400	-	All Wards	HLELA S	

All CouncillorsAll Councillors	ARD	COUNCILLOR	
All CouncillorsAll Councillors	All	Councillors	
All CouncillorsAll Councillors	All	Councillors	
All CouncillorsAll Councillors	All	Councillors	
All CouncillorsAll Councillors	All	Councillors	
All CouncillorsAll Councillors	All	Councillors	
All CouncillorsAll Councillors	All	Councillors	
All CouncillorsAll Councillors	All	Councillors	
All CouncillorsAll Councillors	All	Councillors	
All Councillors	All	Councillors	
All Councillors	All	Councillors	
All Councillors	All	Councillors	
All Councillors	All	Councillors	
All Councillors	All	Councillors	
All Councillors	All	Councillors	
All Councillors	All	Councillors	
All Councillors All Councillors All Councillors All Councillors All Councillors All Councillors	All	Councillors	
All Councillors All Councillors All Councillors All Councillors All Councillors	All	Councillors	
All Councillors All Councillors All Councillors	All	Councillors	
All Councillors All Councillors	All	Councillors	
All Councillors	All	Councillors	
	All	Councillors	
All Councillors	All	Councillors	
	All	Councillors	
All Councillors	All	Councillors	
All Councillors	All	Councillors	
All Councillors	All	Councillors	

5	7
J	1

mSCOA FUNCTION	mSCOA FUNCTION DESCRIPTION	SAP PROFIT CENTRE	SAP GL	PROJECT DESCRIPTION	DEPARTMENT	ADJUSTED BUDGET 2019/2020	ACTUAL AS AT MARCH 2020 (YTD)	WARD NUMBER	RESPONSIBLE DEPUTY MUNICIPAL MANAGER	w
FX016001002005	Water Distribution - Purification works	DQ6BA1M033	4400003900	Expenditure:Contracted Services:Contractors:Maintenance of Unspecified Assets	IS	314 700	-	All Wards	HLELA S	
FX016001002005	Water Distribution - Purification works	DQ6BA1M036	4400003900	Expenditure:Contracted Services:Contractors:Maintenance of Unspecified Assets	IS	340 500	-	All Wards	HLELA S	
						187 564 200	17 147 919			

#### WARD COUNCILLOR

All Councillors

All Councillors

_	n	
<u> </u>	ň	

58						·						·								
NO	MUNICIPAL CLASSIFICATION	mSCOA FUNCTION (FX) (SAP)	MSCOA SUB-FUNCTION DESCRIPTION	DETAILED PROJECT DESCRIPTION (QUANTITY & LOCATION - OUTPUTS & OUTCOMES)	UM-SAP Commitment Item	UM-SAP PROJECT	FUNDING	DEPT	NEW/ REPLACEMENT / UPGRADE	MULTI/ SINGLE YEAR PROJECT	DEPUTY MUNICIPAL MANAGER	RESPONSIBLE HEAD OF SECTION	EXECUTING HEAD OF SECTION	EXECUTING MANAGER	WARD LOCATION	WARD BENEFITTING	MTSF	IUDF	NKPA	IDP GOAL
PROJE	cts under the responsibility of th	IE DEPUTY M	UNICIPAL MANAGER: CITY DEVELOPMEN	।त																
1 0	ity Development	AD	Municipal Buildings	DESIGN AND CONSTRUCTION OF SMME RETAIL PARKS (ESIKHALENI) - PHASE 1	1002010100	N/ADBD21.001	CAPITAL REPLACEMENT RESERVES	CD	N	М	NDONGA N	NDONGA N	MBHAMALI B	NDWANDWA N	21	WHOLE OF MUNICIPALITY	04	03	3	3.1
2 0	ity Development	AD	Municipal Buildings	SUPPLY AND INSTALLATION OF ROLLERS DOORS	1003010100	N/ADBDA1.002	CAPITAL REPLACEMENT RESERVES	CD	N	S	NDONGA N	NDONGA N	NDONGA N	MHLONGO M	WHOLE OF MUNICIPALITY	WHOLE OF MUNICIPALITY	04	03	3	3.1
3 0	ity Development	AD	Municipal Buildings	MUNICIPAL HOUSING	1003040100	N/ADAMA1.001	BORROWING	CD	N	М	NDONGA N	NDONGA N	NDONGA N	MHLONGO M	WHOLE OF MUNICIPALITY	WHOLE OF MUNICIPALITY	04	03	3	3.1
4 0	ity Development	ВК	Information Technology	IT EQUIPMENT : BACKUP BATTERY	1003050100	N/BKBDA1.004	CAPITAL REPLACEMENT RESERVES	CD	N	S	NDONGA N	NDONGA N	KUBHEKA T	MTHEMBU L	WHOLE OF MUNICIPALITY	WHOLE OF MUNICIPALITY	09	04	1	1.1.
6 0	ity Development	ВК	Information Technology	PERMIT CARD PRINTER	1003050100	N/BKBDA1.006	CAPITAL REPLACEMENT RESERVES	CD	N	S	NDONGA N	NDONGA N	KUBHEKA T	MTHEMBU L	WHOLE OF MUNICIPALITY	WHOLE OF MUNICIPALITY	09	04	1	1.1.
7 0	ity Development	BT	Housing	ROOF REPLACEMENT - ESIKHALENI FLATS	1003040200	N/BTAM17.001	BORROWING	CD	R	S	NDONGA N	NDONGA N	MBHAMALI B	NDWANDWA N	21	WHOLE OF MUNICIPALITY	04	03	3	3.1
8 C	ity Development	СР	Taxi Ranks	NSELENI TAXI RANK	1002012100	N/CPAMA1.001	BORROWING	CD	N	М	NDONGA N	NDONGA N	MBHAMALI B	NDWANDWA N	5,6,7,8	5,6,7,8	04	03	3	3.1
9 C	ity Development	СР	Taxi Ranks	NSELENI TAXI RANK	1002012100	N/CPBDA1.001	CAPITAL REPLACEMENT RESERVES	CD	N	М	NDONGA N	NDONGA N	MBHAMALI B	NDWANDWA N	5,6,7,8	5,6,7,8	04	03	3	3.1
10 C	ity Development	DI	Sewerage - Sewerage Network	DUMISANI MAKHAYE VILLAGE BULK SERVICES (SANITATION)	1001050200	I/DIAMA1.001	BORROWING	CD	N	М	NDONGA N	NDONGA N	MBHAMALI B	NDWANDWA N	9	9	04	03	3	3.1
11 C	ity Development	DN	Water Distribution - Urban Water	EMPANGENI MEGA HOUSING BULK SERVICES (WATER)	1001030600	I/DNBDA1.001	CAPITAL REPLACEMENT RESERVES	CD	N	М	NDONGA N	NDONGA N	MBHAMALI B	NDWANDWA N	9.23	9.23	04	03	3	3.1
12 0	ity Development	DI	Sewerage - Sewerage Network	AQUADENE BULK SERVICES (SANITATION)	1001050200	I/DIBD04.001	CAPITAL REPLACEMENT RESERVES	CD	N	М	NDONGA N	NDONGA N	MBHAMALI B	NDWANDWA N	26	26	04	03	3	3.1
13 C	ity Development	cc	Economic Development/Planning	CONSTRUCTION OF MARKET STALLS (NSELENI, MADLANKALA & EMPANGENI)	1002011800	N/CCBDA1.001	CAPITAL REPLACEMENT RESERVES	CD	N	М	NDONGA N	NDONGA N	MBHAMALI B	NDWANDWA N	WHOLE OF MUNICIPALITY	WHOLE OF MUNICIPALITY	04	03	3	3.1
14 C	ity Development	сс	Economic Development/Planning	ALKANDSTRAND DETAILED PLANNING & DESIGN	1001080200	N/CCBDA1.002	CAPITAL REPLACEMENT RESERVES	CD	N	М	NDONGA N	NDONGA N	MBHAMALI B	NDWANDWA N	1	WHOLE OF MUNICIPALITY	04	03	3	3.1
15 C	ity Development	сс	Economic Development/Planning	FURNITURE CITY DEVELOPMENT	1003030100	N/CCBDA1.003	CAPITAL REPLACEMENT RESERVES	CD	N	S	NDONGA N	NDONGA N	MBHAMALI B	NDWANDWA N	WHOLE OF MUNICIPALITY	WHOLE OF MUNICIPALITY	04	03	3	3.1

### AM

00		_		i		1	1		1			1						<u> </u>		
NO	MUNICIPAL CLASSIFICATION	mSCOA FUNCTION (FX) (SAP)	MSCOA SUB-FUNCTION DESCRIPTION	DETAILED PROJECT DESCRIPTION (QUANTITY & LOCATION - OUTPUTS & OUTCOMES)	UM-SAP COMMITMENT ITEM	UM-SAP PROJECT	FUNDING	DEPT	NEW/ REPLACEMENT / UPGRADE	MULTI/ SINGLE YEAR PROJECT	DEPUTY MUNICIPAL MANAGER	RESPONSIBLE HEAD OF SECTION	EXECUTING HEAD OF SECTION	EXECUTING Manager	WARD LOCATION	WARD BENEFITTING	MTSF	IUDF	NKPA	IDP GOAL
16	Sity Development	сс	Economic Development/Planning	DESIGN AND CONSTRUCTION OF CENTRAL INDUSTRIAL AREA LINK ROAD	1001020100	I/CCAHA1.013	INTEGRATED URBAN DEVELOPMENT GRANT	CD	N	м	NDONGA N	NDONGA N	NDONGA N	STRACHAN B	WHOLE OF MUNICIPALITY	WHOLE OF MUNICIPALITY	04	03	3	3.1
17	ity Development	сс	Economic Development/Planning	ALKANDSTRAND DETAILED PLANNING & DESIGN	1001080200	N/CCAHA1.009	INTEGRATED URBAN DEVELOPMENT GRANT	CD	N	М	NDONGA N	NDONGA N	NDONGA N	STRACHAN B	WHOLE OF MUNICIPALITY	WHOLE OF MUNICIPALITY	04	03	3	3.1
18	Sity Development	сс	Economic Development/Planning	WATER FRONT DETAILED TOWN PLANNING DESIGN	1001080200	N/CCAHA1.010	INTEGRATED URBAN DEVELOPMENT GRANT	CD	N	М	NDONGA N	NDONGA N	NDONGA N	STRACHAN B	WHOLE OF MUNICIPALITY	WHOLE OF MUNICIPALITY	04	03	3	3.1
19	Sity Development	СС	Economic Development/Planning	EMPANGENI BUSINESS HUB	1003010100	N/CCAHA1.011	INTEGRATED URBAN DEVELOPMENT GRANT	CD	N	м	NDONGA N	NDONGA N	NDONGA N	STRACHAN B	WHOLE OF MUNICIPALITY	WHOLE OF MUNICIPALITY	04	03	3	3.1
20	ty Development	СС	Economic Development/Planning	RURAL FRAMEWORK PLAN FOR MATSHANA	1001020100	I/CCAHA1.012	INTEGRATED URBAN DEVELOPMENT GRANT	CD	N	М	NDONGA N	NDONGA N	NDONGA N	STRACHAN B	WHOLE OF MUNICIPALITY	WHOLE OF MUNICIPALITY	06	02	6	6.1
ΤΟΤΑΙ	CITY DEVELOPMENT																			
PROJI	CTS UNDER THE RESPONSIBILITY OF TH	HE DEPUTY M	UNICIPAL MANAGER: COMMUNITY SERVI	CES CES														=		
	HEALTH AND EMERGENCY SERVICES																			
21	Community Services - Health and Public Safety		Fire Fighting and Protection	FIRE STATION :UPGRADING AND TILING OF CONTROL ROOM			CAPITAL REPLACEMENT RESERVES	DCSH	U	S	MATHEBULA STM	MASANGO Z	MASANGO Z	VUMBA A	WHOLE OF MUNICIPALITY	WHOLE OF MUNICIPALITY	07	03	3	3.2
22	Community Services - Health and Public iafety	AD	Municipal Buildings	DISASTER MANAGEMENT RENOVATIONS TO BUILDINGS	1003010100	N/ADBDA1.017	CAPITAL REPLACEMENT RESERVES	DCSH	U	S	MATHEBULA STM	MASANGO Z	MASANGO Z	VUMBA A	WHOLE OF MUNICIPALITY	WHOLE OF MUNICIPALITY	07	03	3	3.2
23	Community Services - Health and Public lafety	ВК	Information Technology	DISASTER MANAGEMENT BUILDING COMMUNICATION SYSTEM	1007000500	N/BKBDA1.018	CAPITAL REPLACEMENT RESERVES	DCSH	N	S	MATHEBULA STM	MASANGO Z	MASANGO Z	VUMBA A	WHOLE OF MUNICIPALITY	WHOLE OF MUNICIPALITY	09	04	1	1.1.
24	Community Services - Health and Public Bafety	AH	Disaster Managementt	DISASTER MANAGEMENT BUILDING FURNITURE	1003030100	N/AHBDA1.019	CAPITAL REPLACEMENT RESERVES	DCSH	N	S	MATHEBULA STM	MASANGO Z	MASANGO Z	VUMBA A	WHOLE OF MUNICIPALITY	WHOLE OF MUNICIPALITY	06	02	2	2.1
27	Community Services - Health and Public Safety	BI	Occupational Clinic	OCCUPATIONAL HEALTH CLINIC	1003010100	N/BIBDA1.001	CAPITAL REPLACEMENT RESERVES	DCSH	N	М	MATHEBULA STM	MASANGO Z	MBHAMALI B	NDWANDWA N	WHOLE OF MUNICIPALITY	WHOLE OF MUNICIPALITY	06	02	2	2.1
28	Community Services - Health and Public lafety	BI	Occupational Clinic	OCCUPATIONAL HEALTH CLINIC	1003010100	N/BIAMA1.001	BORROWING	DCSH	N	S	MATHEBULA STM	MASANGO Z	MBHAMALI B	NDWANDWA N	WHOLE OF MUNICIPALITY	WHOLE OF MUNICIPALITY	06	02	2	2.1
31	Community Services - Health and Public lafety	DC	Solid Waste Removal	UPGRADE ENSELENI AND MZINGAZI MATERIAL RECOVERY CENTRES	1001060200	I/DCBDA1.036	CAPITAL REPLACEMENT RESERVES	DCSH	U	S	MATHEBULA STM	MASANGO Z	MASANGO Z	MASANGO Z	WHOLE OF MUNICIPALITY	WHOLE OF MUNICIPALITY	06	02	2	2.1
33	Community Services - Health and Public afety	DC	Solid Waste Removal	SKIPS	1003050100	N/DCBD02.038	CAPITAL REPLACEMENT RESERVES	DCSH	R	S	MATHEBULA STM	MASANGO Z	MASANGO Z	MASANGO Z	2	WHOLE OF MUNICIPALITY	06	02	2	2.1

00
----

60																	4		KURE A
NO MUNICIPAL CLASSIFICATION	mSCOA FUNCTION (FX) (SAP)	MSCOA SUB-FUNCTION DESCRIPTION	DETAILED PROJECT DESCRIPTION (QUANTITY & LOCATION - OUTPUTS & OUTCOMES)	UM-SAP Commitment Item	UM-SAP Project	FUNDING	DEPT	NEW/ REPLACEMENT / UPGRADE	MULTI/ SINGLE YEAR PROJECT	DEPUTY MUNICIPAL MANAGER	RESPONSIBLE HEAD OF SECTION	EXECUTING HEAD OF SECTION	EXECUTING MANAGER	WARD LOCATION	WARD Benefitting	MTSF	IUDF	NKPA	IDP GOAL
TOTAL PUBLIC HEALTH AND EMERGENCY SER	VICES																		
PROTECTION SERVICES																			
34 Community Services - Protection Services	CQ	Police Forces, Traffic and Street Parking Control	EQUIPMENT FOR TRAFFIC	1003050100	N/CQBDA1.040	CAPITAL REPLACEMENT RESERVES	DCSH	N	s	MATHEBULA STM	MATHEBULA STM	MATHEBULA STM	MATHEBULA STM	WHOLE OF MUNICIPALITY	WHOLE OF MUNICIPALITY	06	02	2	2.1
35 Community Services - Protection Services	CR	Road and Traffic Regulation	EQUIPMENT FOR TRAFFIC LICENSING	1003050100	N/CRBDA1.041	CAPITAL REPLACEMENT RESERVES	DCSH	N	s	MATHEBULA STM	MATHEBULA STM	MATHEBULA STM	MATHEBULA STM	WHOLE OF MUNICIPALITY	WHOLE OF MUNICIPALITY	06	02	2	2.1
36 Community Services - Protection Services	AD	Municipal Buildings	AIRCONDITIONERS FOR PUBLIC SAFETY (TRAFFIC)	1003010100	N/ADBDA1.001	CAPITAL REPLACEMENT RESERVES	DCSH	R	s	MATHEBULA STM	MATHEBULA STM	I MATHEBULA STN	MATHEBULA STM	WHOLE OF MUNICIPALITY	WHOLE OF MUNICIPALITY	06	02	2	2.1
37 Community Services - Protection Services	AD	Municipal Buildings	AIRCONDITIONERS FOR PUBLIC SAFETY (TRAFFIC)	1003030100		CAPITAL REPLACEMENT RESERVES	DCSH	R	s	MATHEBULA STM	MATHEBULA STM	I MATHEBULA STN	1 MATHEBULA STM	WHOLE OF MUNICIPALITY	WHOLE OF MUNICIPALITY	06	02	2	2.1
38 Community Services - Protection Services	CQ	Police Forces, Traffic and Street Parking Control	INDUSTRIAL PRINTER FOR TRAFFIC ADMIN	1003050100	N/CQBDA1.043	CAPITAL REPLACEMENT RESERVES	DCSH	R	s	MATHEBULA STM	MATHEBULA STM	I MATHEBULA STN	1 MATHEBULA STM	WHOLE OF MUNICIPALITY	WHOLE OF MUNICIPALITY	06	02	2	2.1
39 Community Services - Protection Services	CQ	Police Forces, Traffic and Street Parking Control	CAMERAS FOR EVIDENCE COLLECTION	1003050100	N/CQBDA1.045	CAPITAL REPLACEMENT RESERVES	DCSH	N	s	MATHEBULA STM	MATHEBULA STM	MATHEBULA STM	MATHEBULA STM	WHOLE OF MUNICIPALITY	WHOLE OF MUNICIPALITY	06	02	2	2.1
40 Community Services - Protection Services	CR	Police Forces, Traffic and Street Parking Control	FURNITURE FOR TRAFFIC LICENSING	1003030100	N/CRBDA1.001	CAPITAL REPLACEMENT RESERVES	DCSH	N	s	MATHEBULA STM	MATHEBULA STM	I MATHEBULA STM	MATHEBULA STM	WHOLE OF MUNICIPALITY	WHOLE OF MUNICIPALITY	06	02	2	2.1
TOTAL PROTECTION SERVICES																			
RECREATION AND ENVIRONMENTAL SERVICES																			
40 Community Services - Recreation and Environmental Services	AA	Cemeteries, Funeral Parlours and Crematoriums	NEW CEMETERY DEVELOPMENT- EXTENSION OF RICHARDS BAY AND ESIKHALENI CEMETERY	1002011100	N/AABDA1.047	CAPITAL REPLACEMENT RESERVES	DCSH	R	s	MATHEBULA STM	MASANGO Z	MASANGO Z	MTHIMKHULU I	WHOLE OF MUNICIPALITY	WHOLE OF MUNICIPALITY	06	02	2	2.1
41 Community Services - Recreation and Environmental Services	AC	Halis	DESIGN OF DMV THUSONG CENTRE	1002010100	N/ACBDA1.049	CAPITAL REPLACEMENT RESERVES	DCSH	R	М	MATHEBULA STM	MATHEBULA STM	I MBHAMALI B	NDWANDWA N	WHOLE OF MUNICIPALITY	WHOLE OF MUNICIPALITY	06	02	2	2.1
42 Community Services - Recreation and Environmental Services	AC	Halls	FURNITURE FOR MANCENCE HALL	1003030100	N/ACBDA1.002	CAPITAL REPLACEMENT RESERVES	DCSH	N	s	MATHEBULA STM	MATHEBULA STM	I MATHEBULA STN	NZIMANDE M	WHOLE OF MUNICIPALITY	WHOLE OF MUNICIPALITY	06	02	2	2.1
43 Community Services - Recreation and Environmental Services	AC	Halls	DESIGN OF HLANGANANI HALL	1002010100	N/ACBDA1.050	CAPITAL REPLACEMENT RESERVES	DCSH	R	М	MATHEBULA STM	MATHEBULA STM	I MBHAMALI B	NDWANDWA N	WHOLE OF MUNICIPALITY	WHOLE OF MUNICIPALITY	06	02	2	2.1
44 Community Services - Recreation and Environmental Services	AC	Halls	REFURBISHMENT OF BRACKENHAM HALL	1002010100	N/ACBD26.001	CAPITAL REPLACEMENT RESERVES	DCSH	R	М	MATHEBULA STM	MATHEBULA STM	I MBHAMALI B	NDWANDWA N	WHOLE OF MUNICIPALITY	WHOLE OF MUNICIPALITY	06	02	2	2.1
45 Community Services - Recreation and Environmental Services	AC	Halis	NSELENI HALL UPGRADE	1002010100	N/ACBDA1.001	CAPITAL REPLACEMENT RESERVES	DCSH	R	М	MATHEBULA STM	MATHEBULA STM	I MBHAMALI B	NDWANDWA N	WHOLE OF MUNICIPALITY	WHOLE OF MUNICIPALITY	06	02	2	2.1
46 Community Services - Recreation and Environmental Services	AC	Halis	UPGRADE OF UBIZO MULTI PURPOSE CENTRE	1002010100	N/ACBD32.001	CAPITAL REPLACEMENT RESERVES	DCSH	R	М	MATHEBULA STM	MATHEBULA STM	1 MBHAMALI B	NDWANDWA N	WHOLE OF MUNICIPALITY	WHOLE OF MUNICIPALITY	06	02	2	2.1
47 Community Services - Recreation and Environmental Services	AC	Halls	FURNITURE FOR UBIZO MULTI PURPOSE CENTRE IN WARD 32	1003030100	N/ACBDA1.003	CAPITAL REPLACEMENT RESERVES	DCSH	N	s	MATHEBULA STM	MATHEBULA STM	I MBHAMALI B	NDWANDWA N	WHOLE OF MUNICIPALITY	WHOLE OF MUNICIPALITY	06	02	2	2.1
50 Community Services - Recreation and Environmental Services	AE	Libraries and Archives	RICHARDS BAY LIBRARY - UPGRADING AND RENOVATION	1002011000	N/AEBDA1.051	CAPITAL REPLACEMENT RESERVES	DCSH	N	s	MATHEBULA STM	MATHEBULA STM	I MATHEBULA STN	NZIMANDE M	WHOLE OF MUNICIPALITY	WHOLE OF MUNICIPALITY	06	02	2	2.1

### AM

61																	AN	INEX	JRE A
NO MUNICIPAL CLASSIFICATION	mSCOA FUNCTION (FX) (SAP)	MSCOA SUB-FUNCTION DESCRIPTION	DETAILED PROJECT DESCRIPTION (QUANTITY & LOCATION - OUTPUTS & OUTCOMES)	UM-SAP Commitment Item	UM-SAP PROJECT	FUNDING	DEPT	NEW/ REPLACEMENT / UPGRADE	MULTI/ Single year Project	DEPUTY MUNICIPAL MANAGER	RESPONSIBLE HEAD OF SECTION	EXECUTING HEAD OF SECTION	EXECUTING MANAGER	WARD LOCATION	WARD Benefitting	MTSF	iudf i	NKPA II	IP GOAL
53 Community Services - Recreation and Environmental Services	AE	Libraries and Archives	MACHINERY AND EQUIPMENT - LIBRARIES	1003050100	N/AEBDA1.001	CAPITAL REPLACEMENT RESERVES	DCSH	N	S	MATHEBULA STM	MATHEBULA STM	MATHEBULA STM	NZIMANDE M	WHOLE OF MUNICIPALITY	WHOLE OF MUNICIPALITY	06	02	2	2.1
54 Community Services - Recreation and Environmental Services	BF	Fleet Management	REPLACEMENT TRAILERS X 2	1003050100	N/BFBDA1.056	CAPITAL REPLACEMENT RESERVES	DCSH	R	S	MATHEBULA STM	MASANGO Z	KHUMALO N	DE JAGER E	WHOLE OF MUNICIPALITY	WHOLE OF MUNICIPALITY	06	02	2	2.1
56 Community Services - Recreation and Environmental Services	CS	Beaches and Jetties	PORTABLE TOWER X 2	1003050100	N/CSBDA1.058	CAPITAL REPLACEMENT RESERVES	DCSH	N	S	MATHEBULA STM	MATHEBULA STM	MBHAMALI B	NDWANDWA N	WHOLE OF MUNICIPALITY	WHOLE OF MUNICIPALITY	06	02	2	2.1
57 Community Services - Recreation and Environmental Services	AD	Municipal Buildings	RENOVATE GENERAL WORKER'S STAFF ROOM	1003010100	N/ADBDA1.059	CAPITAL REPLACEMENT RESERVES	DCSH	R	S	MATHEBULA STM	MATHEBULA STM	MBHAMALI B	NDWANDWA N	WHOLE OF MUNICIPALITY	WHOLE OF MUNICIPALITY	06	02	2	2.1
58 Community Services - Recreation and Environmental Services	CS	Beaches and Jetties	RESCUE EQUIPMENT	1003050100	N/CSBDA1.060	CAPITAL REPLACEMENT RESERVES	DCSH	R	S	MATHEBULA STM	MATHEBULA STM	MATHEBULA STM	NGIDI D	WHOLE OF MUNICIPALITY	WHOLE OF MUNICIPALITY	06	02	2	2.1
59 Community Services - Recreation and Environmental Services	CS	Beaches and Jetties	HIGH PRESSURE HOSE	1003050100	N/CSBDA1.061	CAPITAL REPLACEMENT RESERVES	DCSH	R	S	MATHEBULA STM	MATHEBULA STM	MATHEBULA STM	NGIDI D	WHOLE OF MUNICIPALITY	WHOLE OF MUNICIPALITY	06	02	2	2.1
62 Community Services - Recreation and Environmental Services	СТ	Community Parks (including Nurseries)	REPLACEMENT OF SLASHERS	1003050100	N/CTBD26.064	CAPITAL REPLACEMENT RESERVES	DCSH	R	S	MATHEBULA STM	MATHEBULA STM	MATHEBULA STM	MTAMBO R	26	WHOLE OF MUNICIPALITY	06	02	2	2.1
64 Community Services - Recreation and Environmental Services	CY	Sport and Recreation	KWADLANGEZWA SWIMMING POOL	1002020200	N/CYBDA1.001	CAPITAL REPLACEMENT RESERVES	DCSH	N	м	MATHEBULA STM	MATHEBULA STM	MATHEBULA STM	NGIDI D	WHOLE OF MUNICIPALITY	WHOLE OF MUNICIPALITY	06	02	2	2.1
65 Community Services - Recreation and Environmental Services	СҮ	Recreational Facilities - Swimming Pools	IMPROVEMENTS / RENOVATIONS TO ESIKHALENI POOL	1002020200	N/CYBDA1.068	CAPITAL REPLACEMENT RESERVES	DCSH	R	М	MATHEBULA STM	MATHEBULA STM	MATHEBULA STM	NGIDI D	WHOLE OF MUNICIPALITY	WHOLE OF MUNICIPALITY	06	02	2	2.1
66 Community Services - Recreation and Environmental Services	CY	Recreational Facilities - Swimming Pools	IMPROVEMENTS / RENOVATIONS TO EMPANGENI POOL	1002020200	N/CYBDA1.072	CAPITAL REPLACEMENT RESERVES	DCSH	R	М	MATHEBULA STM	MATHEBULA STM	MATHEBULA STM	NGIDI D	WHOLE OF MUNICIPALITY	WHOLE OF MUNICIPALITY	06	02	2	2.1
67 Community Services - Recreation and Environmental Services	CY	Recreational Facilities - Swimming Pools	IMPROVEMENTS / RENOVATIONS TO BRACKENHAM POOL	1002020200	N/CYBDA1.073	CAPITAL REPLACEMENT RESERVES	DCSH	R	М	MATHEBULA STM	MATHEBULA STM	MATHEBULA STM	NGIDI D	WHOLE OF MUNICIPALITY	WHOLE OF MUNICIPALITY	06	02	2	2.1
68 Community Services - Recreation and Environmental Services	CY	Recreational Facilities - Swimming Pools	IMPROVEMENTS / RENOVATIONS TO MEERENSEE POOL	1002020200	N/CYBDA1.074	CAPITAL REPLACEMENT RESERVES	DCSH	R	М	MATHEBULA STM	MATHEBULA STM	MATHEBULA STM	NGIDI D	WHOLE OF MUNICIPALITY	WHOLE OF MUNICIPALITY	06	02	2	2.1
69 Community Services - Recreation and Environmental Services	CY	Recreational Facilities - Swimming Pools	LANE REELS	1003050100	N/CYBDA1.069	CAPITAL REPLACEMENT RESERVES	DCSH	R	S	MATHEBULA STM	MATHEBULA STM	MATHEBULA STM	NGIDI D	WHOLE OF MUNICIPALITY	WHOLE OF MUNICIPALITY	06	02	2	2.1
70 Community Services - Recreation and Environmental Services	CY	Recreational Facilities - Swimming Pools	CASH REGISTERS	1003050100	N/CYBDA1.070	CAPITAL REPLACEMENT RESERVES	DCSH	R	S	MATHEBULA STM	MATHEBULA STM	MATHEBULA STM	NGIDI D	WHOLE OF MUNICIPALITY	WHOLE OF MUNICIPALITY	06	02	2	2.1
71 Community Services - Recreation and Environmental Services	CZ	Sport Development and Sportfields	CONSTRUCTION OF KICK-ABOUTS X 2	1002020200	N/CZBDA1.072	CAPITAL REPLACEMENT RESERVES	DCSH	N	S	MATHEBULA STM	MATHEBULA STM	MATHEBULA STM	NGIDI D	WHOLE OF MUNICIPALITY	WHOLE OF MUNICIPALITY	06	02	2	2.1
72 Community Services - Recreation and Environmental Services	CZ	Sport Development and Sportfields	MADLEBE SPORT FIELD UPGRADE	1002020200	N/CZBDA1.073	CAPITAL REPLACEMENT RESERVES	DCSH	U	S	MATHEBULA STM	MATHEBULA STM	MBHAMALI B	NDWANDWA N	WHOLE OF MUNICIPALITY	WHOLE OF MUNICIPALITY	06	02	2	2.1
73 Community Services - Recreation and Environmental Services	CZ	Sport Development and Sportfields	RESURFACE: 4 X VOLLEYBALL COURT - CENTRAL SPORTS COMPLEX	1002020200	N/CZBDA1.074	CAPITAL REPLACEMENT RESERVES	DCSH	U	S	MATHEBULA STM	MATHEBULA STM	MBHAMALI B	NDWANDWA N	WHOLE OF MUNICIPALITY	WHOLE OF MUNICIPALITY	06	02	2	2.1
75 Community Services - Recreation and Environmental Services	CZ	Sport Development and Sportfields	MACHINERY FOR SPORT FACILITIES MAINTENANCE	1003050100	N/CZBDA1.076	CAPITAL REPLACEMENT RESERVES	DCSH	N	S	MATHEBULA STM	MATHEBULA STM	MATHEBULA STM	NGIDI D	WHOLE OF MUNICIPALITY	WHOLE OF MUNICIPALITY	06	02	2	2.1
76 Community Services - Recreation and Environmental Services	CZ	Sport Development and Sportfields	INSTALLATION OF IRRIGATION SYSTEM AT CENTRAL SPORT COMPLEX	1003050100	N/CZBDA1.002	CAPITAL REPLACEMENT RESERVES	DCSH	N	S	MATHEBULA STM	MATHEBULA STM	MATHEBULA STM	NGIDI D	WHOLE OF MUNICIPALITY	WHOLE OF MUNICIPALITY	06	02	2	2.1
77 Community Services - Recreation and Environmental Services	CZ	Sport Development and Sportfields	UPGRADE OF BHUCACANA SPORT CENTRE	1002020200	N/CZBDA1.005	CAPITAL REPLACEMENT RESERVES	DCSH	N	S	MATHEBULA STM	MATHEBULA STM	MATHEBULA STM	NGIDI D	WHOLE OF MUNICIPALITY	WHOLE OF MUNICIPALITY	06	02	2	2.1

NO	MUNICIPAL CLASSIFICATION	mSCOA FUNCTION (FX) (SAP)	MSCOA SUB-FUNCTION DESCRIPTION	DETAILED PROJECT DESCRIPTION (QUANTITY & LOCATION - OUTPUTS & OUTCOMES)	um-Sap Commitment Item	UM-SAP PROJECT	FUNDING	DEPT	NEW/ REPLACEMENT / UPGRADE	MULTI/ SINGLE YEAR PROJECT	DEPUTY MUNICIPAL Manager	RESPONSIBLE HEAD OF SECTION	EXECUTING Head of Section
78 E	Community Services - Recreation and Environmental Services	CZ	Sport Development and Sportfields	UPGRADE OF ATHLETICS TRACK	1002020200	N/CZAM02.002	BORROWING	DCSH	N	s	MATHEBULA STM	MATHEBULA STM	MATHEBULA STM
79 E	Community Services - Recreation and Environmental Services	CZ	Sport Development and Sportfields	CONSTRUCTION OF ESIKHALENI FITNESS CENTRE	1002020100	N/CZBCA1.078	GOVERNMENT GRANTS - PROVINCIAL	DCSH	N	М	MATHEBULA STM	MATHEBULA STM	MATHEBULA STN
80 ^C F	Community Services - Recreation and Environmental Services	CZ	Sport Development and Sportfields	ENSELENI OUTDOOR GYM	1002020200	N/CZBDA1.001	CAPITAL REPLACEMENT RESERVES	DCSH	N	М	MATHEBULA STM	MATHEBULA STM	MATHEBULA STI
81 C	Community Services - Recreation and Environmental Services	DB	Sports Grounds and Stadiums - Stadium	INSTALLATION OF CLEAR VIEW FENCING	1002010100	N/DBBDA1.001	CAPITAL REPLACEMENT RESERVES	DCSH	N	S	MATHEBULA STM	MATHEBULA STM	MATHEBULA STI
82 E	Community Services - Recreation and Environmental Services	DB	Sports Grounds and Stadiums - Stadium	STRUCTURAL ASSESSMENT UMHLATHUZE STADIUM	1002020200	N/DBBDA1.002	CAPITAL REPLACEMENT RESERVES	DCSH	N	s	MATHEBULA STM	MATHEBULA STM	MATHEBULA ST
83 E	Community Services - Recreation and Environmental Services	DB	Sports Grounds and Stadiums - Stadium	UMHLATHUZE STADIUM MASTER PLAN	1002020200	N/DBBD02.079	CAPITAL REPLACEMENT RESERVES	DCSH	N	М	MATHEBULA STM	MATHEBULA STM	MBHAMALI B
TOTAL	RECREATION AND ENVIRONMENTAL SE	RVICES											
OTAL	COMMUNITY SERVICES												
	ECTS UNDER THE RESPONSIBILITY OF TH			nre									
	IISTRATION		UNIOFAL MANAGEN. CONFORTE SERVI										
84 0	Corporate Services - Administration	AD	Municipal Buildings	RENOVATIONS TO RICHARDS BAY CIVIC CENTRE	1003010100	N/ADBDA1.080	CAPITAL REPLACEMENT RESERVES	DCS	R	М	MASONDO SS	PHAHLA T	PHAHLA T
85 (	Corporate Services - Administration	AD	Municipal Buildings	RENOVATIONS TO RICHARDS BAY CIVIC CENTRE	1003010100	N/ADAMA1.002	BORROWING	DCS	R	М	MASONDO SS	PHAHLA T	PHAHLA T
87 (	Corporate Services - Administration	AD	Municipal Buildings	RENOVATIONS TO COUNCILLOR OFFICES	1003010100	N/ADBDA1.082	CAPITAL REPLACEMENT RESERVES	DCS	R	М	MASONDO SS	PHAHLA T	MBHAMALI B
88 (	Corporate Services - Administration	AD	Municipal Buildings	RENOVATION OF ESIKHALENI FINANCE SATELLITE OFFICE (H2)	1003010100	N/ADBDA1.003	CAPITAL REPLACEMENT RESERVES	DCS	R	м	MASONDO SS	PHAHLA T	MBHAMALI B
89 C	Corporate Services - Administration	AD	Municipal Buildings	RENOVATION OF ESIKHALENI FINANCE SATELLITE OFFICE (H2)	1003010100	N/ADAMA1.004	BORROWING	DCS	R	м	MASONDO SS	PHAHLA T	MBHAMALI B
91 (	Corporate Services - Administration	BL	Administrative and Corporate Support	EQUIPMENT FOR LEGAL SERVICES	1003050100	N/BLBDA1.087	CAPITAL REPLACEMENT RESERVES	DCS	N	S	MASONDO SS	PHAHLA T	PHAHLA T
IOTAL	ADMINISTRATION												
	NRESOURCES												
	Corporate Services - Human Resources	AD	Municipal Buildings	REPLACEMENT OF AIRCONDITIONER (LABOUR RELATIONS)	1003010100	N/ADBDA1.090	CAPITAL REPLACEMENT RESERVES	DCS	R	S	MASONDO SS	NZUZA B	MBHAMALI B
94 (	Corporate Services - Human Resources	BJ	Training and Industrial Relations	EVACUATION CHAIR (OHS)	1003030100	N/BJBDA1.093	CAPITAL REPLACEMENT RESERVES	DCS	N	S	MASONDO SS	NZUZA B	NZUZA B
95 (	Corporate Services - Human Resources	ВК	Information Technology	LAPTOPS AND 2 SCREENS (EAP)	1003020100	N/BKBDA1.097	CAPITAL REPLACEMENT RESERVES	DCS	R	s	MASONDO SS	NZUZA B	KUBHEKA T
97 (	Corporate Services - Human Resources	BJ	Training and Industrial Relations	OFFICE EQUIPMENT (BLOW BREATHALIZER)	1003050100	N/BJBDA1.001	CAPITAL REPLACEMENT RESERVES	DCS	R	S	MASONDO SS	NZUZA B	KUBHEKA T
TOTAL	L HUMAN RESOURCES												
												·	·

62

#### ANNEXURE AM

						-		-
Ponsible ad of Ction	EXECUTING HEAD OF SECTION	EXECUTING MANAGER	WARD LOCATION	WARD BENEFITTING	MTSF	IUDF	NKPA	IDP GOAL
EBULA STM	MATHEBULA STM	NGIDI D	WHOLE OF MUNICIPALITY	WHOLE OF MUNICIPALITY	06	02	2	2.1
THEBULA STM	MATHEBULA STM	NGIDI D	WHOLE OF MUNICIPALITY	WHOLE OF MUNICIPALITY	06	02	2	2.1
THEBULA STM	MATHEBULA STM	NGIDI D	WHOLE OF MUNICIPALITY	WHOLE OF MUNICIPALITY	06	02	2	2.1
EBULA STM	MATHEBULA STM	NGIDI D	WHOLE OF MUNICIPALITY	WHOLE OF MUNICIPALITY	06	02	2	2.1
EBULA STM	MATHEBULA STM	NGIDI D	WHOLE OF MUNICIPALITY	WHOLE OF MUNICIPALITY	06	02	2	2.1
EBULA STM	MBHAMALI B	NDWANDWA N	2	WHOLE OF MUNICIPALITY	06	02	2	2.1
AHLA T	PHAHLA T	PHAHLA T	WHOLE OF MUNICIPALITY	WHOLE OF MUNICIPALITY	06	02	2	2.1
AHLA T	PHAHLA T	PHAHLA T	WHOLE OF MUNICIPALITY	WHOLE OF MUNICIPALITY	06	02	2	2.1
AHLA T	MBHAMALI B	NDWANDWA N	WHOLE OF MUNICIPALITY	WHOLE OF MUNICIPALITY	06	02	2	2.1
AHLA T	MBHAMALI B	NDWANDWA N	8	5,6,7,8	06	02	2	2.1
AHLA T	MBHAMALI B	NDWANDWA N	8	5,6,7,8	06	02	2	2.1
AHLA T	PHAHLA T	PHAHLA T	WHOLE OF MUNICIPALITY	WHOLE OF MUNICIPALITY	06	02	2	2.1
ZUZA B	MBHAMALI B	MBATHA A	WHOLE OF MUNICIPALITY	WHOLE OF MUNICIPALITY	06	02	2	2.1
ZUZA B	NZUZA B	MTHEMBU G	WHOLE OF MUNICIPALITY	WHOLE OF MUNICIPALITY	06	02	2	2.1
ZUZA B	KUBHEKA T	MTHEMBU L	WHOLE OF MUNICIPALITY	WHOLE OF MUNICIPALITY	09	04	1	1.1.
ZUZA B	KUBHEKA T	MTHEMBU L	WHOLE OF MUNICIPALITY	WHOLE OF MUNICIPALITY	09	04	1	1.1.

				1				1									-		
NO	MUNICIPAL CLASSIFICATION	mSCOA FUNCTION MSCOA SUB-FUNCTION DESCRIPT (FX) (SAP)	ON DETAILED PROJECT DESCRIPTION (QUANTITY & LOCATION - OUTPUTS & OUTCOMES)	UM-SAP Commitment Item	UM-SAP PROJECT	FUNDING	DEPT	NEW/ REPLACEMENT / UPGRADE	MULTI/ SINGLE YEAR PROJECT	DEPUTY MUNICIPAL MANAGER	RESPONSIBLE HEAD OF SECTION	EXECUTING HEAD OF SECTION	EXECUTING MANAGER	WARD LOCATION	WARD Benefitting	MTSF	IUDF	NKPA	IDP GOAL
99 C	orporate Services - ICT	BK Information Technology	DATA POINTS NEW / ADDITIONAL	1001090100	I/BKBDA1.100	CAPITAL REPLACEMENT RESERVES	DCS	N	s	MASONDO SS	KUBHEKA T	KUBHEKA T	MTHEMBU L	WHOLE OF MUNICIPALITY	WHOLE OF MUNICIPALITY	09	04	1	1.1.
100 C	prporate Services - ICT	BK Information Technology	INTERNAL CCTV CAMERAS	1003050100	I/BKBDA1.007	CAPITAL REPLACEMENT RESERVES	DCS	N	s	MASONDO SS	KUBHEKA T	KUBHEKA T	MTHEMBU L	WHOLE OF MUNICIPALITY	WHOLE OF MUNICIPALITY	09	04	1	1.1.
101 C	orporate Services - ICT	BK Information Technology	NEW & REPLACEMENT OF IT RELATED EQUIPMENT	1003020100	N/BKBDA1.101	CAPITAL REPLACEMENT RESERVES	DCS	R	s	MASONDO SS	KUBHEKA T	KUBHEKA T	MTHEMBU L	WHOLE OF MUNICIPALITY	WHOLE OF MUNICIPALITY	09	04	1	1.1.
103 C	orporate Services - ICT	BK Information Technology	UPGRADE TO NETWORK SECURITY AND FIREWALL	1007000500	N/BKBDA1.008	CAPITAL REPLACEMENT RESERVES	DCS	R	s	MASONDO SS	KUBHEKA T	KUBHEKA T	MTHEMBU L	WHOLE OF MUNICIPALITY	WHOLE OF MUNICIPALITY	09	04	1	1.1.
104 C	orporate Services - ICT	BK Information Technology	NETWORK INFRASTRUCTURE UPGRADE	1001090100	I/BKBDA1.102	CAPITAL REPLACEMENT RESERVES	DCS	R	м	MASONDO SS	KUBHEKA T	KUBHEKA T	MTHEMBU L	WHOLE OF MUNICIPALITY	WHOLE OF MUNICIPALITY	09	04	1	1.1.
105 C	orporate Services - ICT	BK Information Technology	PUBLIC WIFI	1001090100	I/BKBDA1.103	CAPITAL REPLACEMENT RESERVES	DCS	N	м	MASONDO SS	KUBHEKA T	KUBHEKA T	MTHEMBU L	WHOLE OF MUNICIPALITY	WHOLE OF MUNICIPALITY	09	04	1	1.1.
TOTAL	NFORMATION, COMMUNICATION AND TE	ECHNOLOGY																	
TOTAL	CORPORATE SERVICES																		
PROJEC	TS UNDER THE RESPONSIBILITY OF TH	E CHIEF FINANCIAL OFFICER																	
106 Fi	nancial Services	AD Municipal Buildings	SCM SECOND FLOOR (INCL FURNITURE AND IT EQUIPMENT)	1003010100	N/ADAMA1.003	BORROWING	FS	R	s	KUNENE M	KHUMALO N	KHUMALO N	MHLONGO S	WHOLE OF MUNICIPALITY	WHOLE OF MUNICIPALITY	06	02	2	2.1
107 Fi	nancial Services	AD Municipal Buildings	SCM SECOND FLOOR (INCL FURNITURE AND IT EQUIPMENT)	1003010100	N/ADBDA1.004	CAPITAL REPLACEMENT RESERVES	FS	R	s	KUNENE M	KHUMALO N	KHUMALO N	MHLONGO S	WHOLE OF MUNICIPALITY	WHOLE OF MUNICIPALITY	06	02	2	2.1
109 Fi	nancial Services	DS Revenue and Expenditure	REPLACEMENT EQUIPMENT ALL FS SECTIONS	1003030100	N/DSBDA1.111	CAPITAL REPLACEMENT RESERVES	FS	R	s	KUNENE M	RENALD H	RENALD H	DA CRUZ CI	WHOLE OF MUNICIPALITY	WHOLE OF MUNICIPALITY	06	02	2	2.1
110 Fi	nancial Services	DR Fin. Management Grant Interns	PROCUREMENT OF SMART TVS FOR BOARDROOMS	1003020100	N/DR13A1.001	GOVERNMENT - NATIONAL	FS	R	s	KUNENE M	RENALD H	RENALD H	DA CRUZ CI	WHOLE OF MUNICIPALITY	WHOLE OF MUNICIPALITY	06	02	2	2.1
111 Fi	nancial Services	BK Information Technology	FINANCIAL ERP SYSTEM	1007000500	I/BKAMA1.001	BORROWING	FS	R	s	KUNENE M	RENALD H	RENALD H	DA CRUZ CI	WHOLE OF MUNICIPALITY	WHOLE OF MUNICIPALITY	06	02	2	2.1
TOTAL	CHIEF FINANCIAL OFFICER															<b>_</b>		<b> </b>	
PROJEC	TS UNDER THE RESPONSIBILITY OF TH	L I E DEPUTY MUNICIPAL MANAGER: ELECTRICAL A	ND ENERGY SOURCES																
ELECTR	RICAL SUPPLY SERVICES																		
112 E	ectrical and Energy Sources	AL Electricity Distribution	11kV FORMALHAULT SWITCHING SWITCHGEAR REPLACEMENT	1001010800	I/ALBDA1.113	CAPITAL REPLACEMENT RESERVES	ESS	R	м	KHUMALO N	MOHAPI D	MOHAPI D	MOHAPI D	WHOLE OF MUNICIPALITY	WHOLE OF MUNICIPALITY	06	02	2	2.1
113 E	ectrical and Energy Sources	AL Electricity Distribution	132 KV STATION REFURBISHMENT	1001010200	I/ALBDA1.114	CAPITAL REPLACEMENT RESERVES	ESS	R	м	KHUMALO N	Mohapi d	Mohapi d	MOHAPI D	WHOLE OF MUNICIPALITY	WHOLE OF MUNICIPALITY	06	02	2	2.1
115 E	ectrical and Energy Sources	AL Electricity Distribution	132KV OIL FILLED CABLES IN THE SOUTH DUNES BETWEEN HYDRA AND CAPELLA SUBSTATIONS	1001010400	I/ALBDA1.116	CAPITAL REPLACEMENT RESERVES	ESS	R	м	KHUMALO N	MOHAPI D	MOHAPI D	MOHAPI D	WHOLE OF MUNICIPALITY	WHOLE OF MUNICIPALITY	06	02	2	2.1
116 E	ectrical and Energy Sources	AL Electricity Distribution	132kV OVERHEAD LINE REFURBISHMENT	1001010400	I/ALBDA1.117	CAPITAL REPLACEMENT RESERVES	ESS	R	м	KHUMALO N	Mohapi d	Mohapi d	MOHAPI D	WHOLE OF MUNICIPALITY	WHOLE OF MUNICIPALITY	06	02	2	2.1
118 E	ectrical and Energy Sources	AL Electricity Distribution	AQUADENE DEVELOPMENT	1001010700	I/ALAM26.119	BORROWING	ESS	U	М	KHUMALO N	MOHAPI D	MOHAPI D	MOHAPI D	26	26	06	02	2	2.1

NO	MUNICIPAL CLASSIFICATION	mSCOA FUNCTION (FX) (SAP)	MSCOA SUB-FUNCTION DESCRIPTION	DETAILED PROJECT DESCRIPTION (QUANTITY & LOCATION - OUTPUTS & OUTCOMES)	UM-SAP Commitment Item	UM-SAP PROJECT	FUNDING	DEPT	NEW/ REPLACEMENT / UPGRADE	MULTI/ SINGLE YEAR PROJECT	DEPUTY MUNICIPAL MANAGER	RESPONSIBLE HEAD OF SECTION	EXECUTING HEAD OF SECTION	EXECUTING MANAGER	WARD LOCATION	WARD BENEFITTING	MTSF	IUDF	NKPA	IDP GOAL
119 Elec	trical and Energy Sources	AL	Electricity Distribution	AQUADENE DEVELOPMENT	1001010700	I/ALBD26.120	CAPITAL REPLACEMENT RESERVES	ESS	U	М	KHUMALO N	MOHAPI D	Mohapi d	Mohapi d	26	26	06	02	2	2.1
120 Elec	trical and Energy Sources	AL	Electricity Distribution	AQUADENE DEVELOPMENT	1001010700	I/ALAH26.XXX	INTEGRATED URBAN DEVELOPMENT GRANT	ESS	U	М	KHUMALO N	MOHAPI D	Mohapi d	MOHAPI D	26	26	06	02	2	2.1
121 Elec	trical and Energy Sources	AL	Electricity Distribution	ELECTRICAL TESTING EQUIPMENT	1003050100	N/ALBDA1.001	CAPITAL REPLACEMENT RESERVES	ESS	U	М	KHUMALO N	MOHAPI D	MOHAPI D	Mohapi d	26	26	06	02	2	2.1
122 Elec	trical and Energy Sources	AL	Electricity Distribution	ELECTRIFICATION OF EMPANGENI MEGA HOUSE PROJECT PHASE 1	1001010700	I/ALAHA1.121	INTEGRATED URBAN DEVELOPMENT GRANT	ESS	N	М	KHUMALO N	MOHAPI D	MOHAPI D	Mohapi d	WHOLE OF MUNICIPALITY	WHOLE OF MUNICIPALITY	06	02	2	2.1
125 Elec	trical and Energy Sources	AL	Electricity Distribution	ELECTRIFICATION OF EMPANGENI MEGA HOUSING - PHASE 1	1001010700	I/ALBDA1.123	CAPITAL REPLACEMENT RESERVES	ESS	N	М	KHUMALO N	MOHAPI D	MOHAPI D	Mohapi d	WHOLE OF MUNICIPALITY	WHOLE OF MUNICIPALITY	06	02	2	2.1
126 Elec	trical and Energy Sources	AL	Electricity Distribution	ENERGY SAVING INITIATIVE	1001010800	I/ALBDA1.125	CAPITAL REPLACEMENT RESERVES	ESS	N	S	KHUMALO N	MOHAPI D	Mohapi d	MOHAPI D	WHOLE OF MUNICIPALITY	WHOLE OF MUNICIPALITY	06	02	2	2.1
127 Elec	trical and Energy Sources	AP	Street Lighting	HIGH MAST LIGHTING INSTALLATION (TRADITIONAL AREAS)	1001010800	I/APBDA1.128	CAPITAL REPLACEMENT RESERVES	ESS	N	М	KHUMALO N	MOHAPI D	MOHAPI D	Mohapi d	15-19,30	15-19,30	06	02	2	2.1
129 Elec	trical and Energy Sources	AQ	Process Control	INSTALLATION OF APN CONNECTIVITY SYSTEM	1007000500	N/AQBDA1.130	CAPITAL REPLACEMENT RESERVES	ESS	N	М	KHUMALO N	MOHAPI D	MOHAPI D	Mohapi d	WHOLE OF MUNICIPALITY	WHOLE OF MUNICIPALITY	06	02	2	2.1
131 Elec	trical and Energy Sources	AP	Street Lighting	INSTALLATION OF STREETLIGHTING IN VARIOUS AREAS	1001010800	I/APBDA1.132	CAPITAL REPLACEMENT RESERVES	ESS	N	М	KHUMALO N	Mohapi d	Mohapi d	Mohapi d	WHOLE OF MUNICIPALITY	WHOLE OF MUNICIPALITY	06	02	2	2.1
133 Elec	trical and Energy Sources	AQ	Process Control	INSTALLATION OF TELECOMMUNICATION NETWORK FOR ENTIRE COU	1001090100	I/AQBDA1.134	CAPITAL REPLACEMENT RESERVES	ESS	N	М	KHUMALO N	MOHAPI D	Mohapi d	MOHAPI D	WHOLE OF MUNICIPALITY	WHOLE OF MUNICIPALITY	06	02	2	2.1
135 Elec	trical and Energy Sources	AL	Electricity Distribution	JOHN ROSS/EMPANGENI MAIN ROAD STREETLIGHTING INSTALLATION	1001010800	I/ALBDA1.137	CAPITAL REPLACEMENT RESERVES	ESS	R	М	KHUMALO N	MOHAPI D	MOHAPI D	Mohapi d	WHOLE OF MUNICIPALITY	WHOLE OF MUNICIPALITY	06	02	2	2.1
138 Elec	trical and Energy Sources	AI	Marketing and Customer Relations	METERING OF 132KV AND 11KV FEEDERS	1001010200	I/AIBDA1.141	CAPITAL REPLACEMENT RESERVES	ESS	N	М	KHUMALO N	Mohapi d	Mohapi d	Mohapi d	WHOLE OF MUNICIPALITY	WHOLE OF MUNICIPALITY	06	02	2	2.1
141 Elec	trical and Energy Sources	AL	Electricity Distribution	MV ELECTRICAL NETWORK REFUBISHMENT	1001010700	I/ALBDA1.143	CAPITAL REPLACEMENT RESERVES	ESS	R	М	KHUMALO N	MOHAPI D	MOHAPI D	Mohapi d	WHOLE OF MUNICIPALITY	WHOLE OF MUNICIPALITY	06	02	2	2.1
142 Elec	trical and Energy Sources	AL	Electricity Distribution	MV ELECTRICAL NETWORK REFUBISHMENT	1001010700	I/ALAMA1.149	BORROWING	ESS	R	М	KHUMALO N	MOHAPI D	MOHAPI D	Mohapi d	WHOLE OF MUNICIPALITY	WHOLE OF MUNICIPALITY	06	02	2	2.1
153 Elec	trical and Energy Sources	AD	Municipal Buildings	REFURBISHMENT OF INSTALLING COUNTERS OF ELECTRICITY CUSTOMER SERVICES	1003010100	N/ADBDA1.149	CAPITAL REPLACEMENT RESERVES	ESS	R	S	KHUMALO N	Mohapi d	MBHAMALI B	MBATHA A	WHOLE OF MUNICIPALITY	WHOLE OF MUNICIPALITY	06	02	2	2.1
155 Elec	trical and Energy Sources - Fleet	BF	Fleet Management	REPLACEMENT VEHICLES	1003060100	N/BFBDA1.151	CAPITAL REPLACEMENT RESERVES	ESS	N	s	KHUMALO N	MOHAPI D	KHUMALO N	DE JAGER E	WHOLE OF MUNICIPALITY	WHOLE OF MUNICIPALITY	06	02	2	2.1

	mSCOA FUNCTION (FX) (SAP)	MSCOA SUB-FUNCTION DESCRIPTION	DETAILED PROJECT DESCRIPTION (QUANTITY & LOCATION - OUTPUTS & OUTCOMES)	UM-SAP Commitment Item	UM-SAP PROJECT	FUNDING	DEPT	NEW/ REPLACEMENT / UPGRADE	MULTI/ SINGLE YEAR PROJECT	DEPUTY MUNICIPAL MANAGER	RESPONSIBLE HEAD OF SECTION	EXECUTING HEAD OF SECTION	EXECUTING Manager	WARD LOCATION	WARD BENEFITTING	MTSF	IUDF	NKPA IDP GOAL
156 Electrical and Energy Sources - Fleet	BF	Fleet Management	REPLACEMENT VEHICLES	1003060100	N/BFAMA1.160	BORROWING	ESS	N	S	KHUMALO N	MOHAPI D	KHUMALO N	DE JAGER E	WHOLE OF MUNICIPALITY	WHOLE OF MUNICIPALITY	06	02	2 2.1
157 Electrical and Energy Sources - Fleet	BF	Fleet Management	REPLACEMENT OF BMW	1003060100	N/BFAMA1.161	BORROWING	ESS	N	s	KHUMALO N	MOHAPI D	KHUMALO N	DE JAGER E	WHOLE OF MUNICIPALITY	WHOLE OF MUNICIPALITY	06	02	2 2.1
158 Corporate Services - ICT	BK	Information Technology	INTERNAL CCTV CAMERAS - FLEET SECTION	1003050100	I/BKBDA1.009	CAPITAL REPLACEMENT RESERVES	ESS	N	s	KHUMALO N	MOHAPI D	KHUMALO N	DE JAGER E	WHOLE OF MUNICIPALITY	WHOLE OF MUNICIPALITY	06	02	2 2.1
159 Electrical and Energy Sources	AI	Marketing and Customer Relations	TOOLS FOR CUSTOMER SERVICES AND PLANNING	1003050100	N/AIBDA1.153	CAPITAL REPLACEMENT RESERVES	ESS	N	S	KHUMALO N	MOHAPI D	MOHAPI D	Mohapi d	WHOLE OF MUNICIPALITY	WHOLE OF MUNICIPALITY	06	02	2 2.1
160 Electrical and Energy Sources - Fleet	BF	Fleet Management	TOOLS FOR FLEET MANAGEMENT	1003050100	N/BFBDA1.154	CAPITAL REPLACEMENT RESERVES	ESS	R	s	KHUMALO N	MOHAPI D	KHUMALO N	DE JAGER E	WHOLE OF MUNICIPALITY	WHOLE OF MUNICIPALITY	06	02	2 2.1
TOTAL ELECTRICAL SUPPLY SERVICES																		
PROJECTS UNDER THE RESPONSIBILITY OF THE	DEPUTY N	UNICIPAL MANAGER: INFRASTRUCTURE	SERVICES															
ENGINEERING SUPPORT SERVICES																		
161 Infrastructure Services - Engineering Support Services	AD	Municipal Buildings	AIR CONDITIONERS FOR ENGINEERING SUPPORT SERVICES	1003010100	N/ADBDA1.155	CAPITAL REPLACEMENT RESERVES	IS	R	s	HLELA S	MBHAMALI B	MBHAMALI B	MBATHA A	WHOLE OF MUNICIPALITY	WHOLE OF MUNICIPALITY	06	02	2 2.1
162 Infrastructure Services - Engineering Support Services	ВК	Information Technology	ASSET MANAGEMENT SOFTWARE	1007000500	N/BKBDA1.001	CAPITAL REPLACEMENT RESERVES	IS	N	М	HLELA S	MBHAMALI B	MBHAMALI B	NDWANDWA N	WHOLE OF MUNICIPALITY	WHOLE OF MUNICIPALITY	06	02	2 2.1
164 Infrastructure Services - Engineering Support Services	со	Roads - Rural Roads	ROADS PROJECTS - PHASE 3 KWAKHOZA	1001020100	I/COAHA1.156	INTEGRATED URBAN DEVELOPMENT GRANT	IS	N	м	HLELA S	MBHAMALI B	MBHAMALI B	NDWANDWA N	WHOLE OF MUNICIPALITY	WHOLE OF MUNICIPALITY	06	02	2 2.1
167 Infrastructure Services - Engineering Support Services	DI	Sewerage - Sewerage Network	RURAL SANITATION	1001050200	I/DIAHA1.157	INTEGRATED URBAN DEVELOPMENT GRANT	IS	N	N	HLELA S	MBHAMALI B	MBHAMALI B	NDWANDWA N	5,12,13,14,15,22,16,1 8,19,20,22	5,12,13,14,15,22,16,1 8,19,20,22	06	02	2 2.1
168 Infrastructure Services - Engineering Support Services	DI	Sewerage - Sewerage Network	EMPANGENI OUTFALL SEWER	1001050400	I/DIAHA1.158	INTEGRATED URBAN DEVELOPMENT GRANT	IS	N	N	HLELA S	MBHAMALI B	MBHAMALI B	NDWANDWA N	5,12,13,14,15,22,16,1 8,19,20,22	5,12,13,14,15,22,16,1 8,19,20,22	06	02	2 2.1
169 Infrastructure Services - Engineering Support Services	DI	Sewerage - Sewerage Network	MZINGAZI SEWER	1001050400	I/DIAHA1.159	INTEGRATED URBAN DEVELOPMENT GRANT	IS	N	N	HLELA S	MBHAMALI B	MBHAMALI B	NDWANDWA N	5,12,13,14,15,22,16,1 8,19,20,22	5,12,13,14,15,22,16,1 8,19,20,22	06	02	2 2.1
170 Infrastructure Services - Engineering Support Services	DI	Sewerage - Sewerage Network	MANDLANZINI AGRI VILLAGE SEWER	1001050400	I/DIAHA1.160	INTEGRATED URBAN DEVELOPMENT GRANT	IS	Ν	N	HLELA S	MBHAMALI B	MBHAMALI B	NDWANDWA N	5,12,13,14,15,22,16,1 8,19,20,22	5,12,13,14,15,22,16,1 8,19,20,22	06	02	2 2.1
168 Infrastructure Services - Engineering Support Services	DM	Water Distribution - Rural Water	RURAL/SEMI-URBAN AREAS	1001030700	I/DMAHA1.158	INTEGRATED URBAN DEVELOPMENT GRANT	IS	N	м	HLELA S	MBHAMALI B	MBHAMALI B	NDWANDWA N	10,11,16,17,19,20,21	10,11,16,17,19,20,21	06	02	2 2.1
TOTAL ENGINEERING SUPPORT SERVICES																		
																	_	
TRANSPORT, ROADS AND STORMWATER																	$\square$	
169 Infrastructure Services - Transport, Roads and Stormwater	BF	Fleet Management	3 x 10 TON TIPPER TRUCK	1003050100	N/BFBDA1.159	CAPITAL REPLACEMENT RESERVES	IS	N	s	HLELA S	NAIDOO JK	KHUMALO N	DE JAGER E	WHOLE OF MUNICIPALITY	WHOLE OF MUNICIPALITY	06	02	2 2.1

NO	MUNICIPAL CLASSIFICATION	mSCOA FUNCTION (FX) (SAP)	MSCOA SUB-FUNCTION DESCRIPTION	DETAILED PROJECT DESCRIPTION (QUANTITY & LOCATION - OUTPUTS & OUTCOMES)	UM-SAP Commitment Item	UM-SAP PROJECT	FUNDING	DEPT	NEW/ REPLACEMENT / UPGRADE	MULTI/ SINGLE YEAR PROJECT	DEPUTY MUNICIPAL MANAGER	RESPONSIBLE HEAD OF SECTION	EXECUTING HEAD OF SECTION	EXECUTING MANAGER	WARD LOCATION	WARD BENEFITTING	MTSF	IUDF	NKPA	IDP GOAL
17	Infrastructure Services - Transport, Roads and Stormwater	CN	Roads - Urban Roads	ANNUAL KERB REPLACEMENT CONTRACT	1001020200	I/CNBDA1.161	CAPITAL REPLACEMENT RESERVES	IS	R	М	HLELA S	NAIDOO JK	NAIDOO JK	KHUZWAYO S	WHOLE OF MUNICIPALITY	WHOLE OF MUNICIPALITY	06	02	2	2.1
17	Infrastructure Services - Transport, Roads and Stormwater	CN	Roads - Urban Roads	ANNUAL WALKWAY REHABILATION	1001020200	I/CNBDA1.162	CAPITAL REPLACEMENT RESERVES	IS	R	м	HLELA S	NAIDOO JK	NAIDOO JK	SCHUTTE J	WHOLE OF MUNICIPALITY	WHOLE OF MUNICIPALITY	06	02	2	2.1
17	Infrastructure Services - Transport, Roads and Stormwater	CN	Roads - Urban Roads	AQUADENE BULK SERVICES (ROADS & STORMWATER)	1001020100	I/CNBDA1.163	CAPITAL REPLACEMENT RESERVES	IS	N	М	HLELA S	NAIDOO JK	NAIDOO JK	KHUZWAYO S	WHOLE OF MUNICIPALITY	WHOLE OF MUNICIPALITY	06	02	2	2.1
17	Infrastructure Services - Transport, Roads and Stormwater	CN	Roads - Urban Roads	ARTERIAL FRAMEWORK PLAN RENEWAL	1001020100	I/CNBDA1.165	CAPITAL REPLACEMENT RESERVES	IS	N	М	HLELA S	NAIDOO JK	NAIDOO JK	SCHUTTE J	WHOLE OF MUNICIPALITY	WHOLE OF MUNICIPALITY	06	02	2	2.1
17	Infrastructure Services - Transport, Roads and Stormwater	CN	Roads - Urban Roads	BUS SHELTERS & LAYBYES - ALL AREAS	1001020200	I/CNBDA1.166	CAPITAL REPLACEMENT RESERVES	IS	N	м	HLELA S	NAIDOO JK	NAIDOO JK	SCHUTTE J	4,5,7,8,18,23,27	4,5,7,8,18,23,27	06	02	2	2.1
17	Infrastructure Services - Transport, Roads and Stormwater	CN	Roads - Urban Roads	COASTAL EROSION PROTECTION	1001080100	I/CNBDA1.167	CAPITAL REPLACEMENT RESERVES	IS	N	м	HLELA S	NAIDOO JK	NAIDOO JK	ZAIRE A	WHOLE OF MUNICIPALITY	WHOLE OF MUNICIPALITY	06	02	2	2.1
17	Infrastructure Services - Transport, Roads and Stormwater	CN	Roads - Urban Roads	EMPANGENI "A" TAXI RANK	1002012100	N/CNBD05.169	CAPITAL REPLACEMENT RESERVES	IS	R	М	HLELA S	NAIDOO JK	NAIDOO JK	SCHUTTE J	5	5,7,8,9,20,23,24,26,2 7,29,30	06	02	2	2.1
17	Infrastructure Services - Transport, Roads and Stormwater	CN	Roads - Urban Roads	ESIKHALENI INTERSECTION	1001020100	I/CNBDA1.170	CAPITAL REPLACEMENT RESERVES	IS	N	М	HLELA S	NAIDOO JK	NAIDOO JK	SCHUTTE J	14.16.21	14.16.21	06	02	2	2.1
17	Infrastructure Services - Transport, Roads and Stormwater	CN	Roads - Urban Roads	ESIKHALENI INTERSECTION	1001020100	I/CNAMA1.182	BORROWING	IS	N	М	HLELA S	NAIDOO JK	NAIDOO JK	SCHUTTE J	14.16.21	14.16.21	06	02	2	2.1
18	Infrastructure Services - Transport, Roads and Stormwater	CN	Roads - Urban Roads	CONSTRUCTION OF STEEL BRIDGE	1001020200	I/CNAM02.001	BORROWING	CD	N	М	NDONGA N	NDONGA N	MBHAMALI B	NDWANDWA N	1	WHOLE OF MUNICIPALITY	04	03	3	3.1
18	Infrastructure Services - Transport, Roads and Stormwater	CN	Roads - Urban Roads	MZINGAZI/TUZI GAZI STEEL BRIDGE	1001020200	I/CNBDA1.171	CAPITAL REPLACEMENT RESERVES	IS	R	М	HLELA S	NAIDOO JK	NAIDOO JK	SCHUTTE J	WHOLE OF MUNICIPALITY	WHOLE OF MUNICIPALITY	06	02	2	2.1
18	Infrastructure Services - Transport, Roads and Stormwater	CN	Roads - Urban Roads	PEDESTRIAN BRIDGES	1001020200	I/CNBDA1.173	CAPITAL REPLACEMENT RESERVES	IS	N	М	HLELA S	NAIDOO JK	NAIDOO JK	SCHUTTE J	WHOLE OF MUNICIPALITY	WHOLE OF MUNICIPALITY	06	02	2	2.1
18	Infrastructure Services - Transport, Roads and Stormwater	CN	Roads - Urban Roads	ROADS RESEALING	1001020100	I/CNBDA1.175	CAPITAL REPLACEMENT RESERVES	IS	N	М	HLELA S	NAIDOO JK	NAIDOO JK	KHUZWAYO S	1, 2, 4, 7, 9, 17,23, 28	1, 2, 3, 4, 6, 7, 8,9, 14,15,16, 17,18,19, 20, 21, 22, 23, 24, 26, 27, 28, 29, 31	06	02	2	2.1
18	Infrastructure Services - Transport, Roads and Stormwater	CN	Roads - Urban Roads	ROADS RESEALING	1001020100	I/CNAM02.002	BORROWING	IS	N	М	HLELA S	NAIDOO JK	NAIDOO JK	KHUZWAYO S	WHOLE OF MUNICIPALITY	WHOLE OF MUNICIPALITY	06	02	2	2.1
18	Infrastructure Services - Transport, Roads and Stormwater	CN	Roads - Urban Roads	UPGRADE ROADS - EMPANGENI & AQUADENE	1001020100	I/CNBDA1.186	CAPITAL REPLACEMENT RESERVES	IS	N	М	HLELA S	NAIDOO JK	NAIDOO JK	KHUZWAYO S	WHOLE OF MUNICIPALITY	WHOLE OF MUNICIPALITY	06	02	2	2.1
18	Infrastructure Services - Transport, Roads and Stormwater	CN	Roads - Urban Roads	SUSTAINABLE RURAL ROADS	1001020100	I/CNBDA1.177	CAPITAL REPLACEMENT RESERVES	IS	N	м	HLELA S	NAIDOO JK	NAIDOO JK	MNGOMEZULU T	WHOLE OF MUNICIPALITY	WHOLE OF MUNICIPALITY	06	02	2	2.1
19	Infrastructure Services - Transport, Roads and Stormwater	CN	Roads - Urban Roads	TRAFFIC CALMING	1001020200	I/CNBDA1.179	CAPITAL REPLACEMENT RESERVES	IS	N	М	HLELA S	NAIDOO JK	NAIDOO JK	SCHUTTE J	3,7,16,19,23,26,27,28	3,7,16,19,23,26,27,28	06	02	2	2.1

67																		A		
NO MUNICIPAL CLA:	SSIFICATION	mSCOA FUNCTION (FX) (SAP)	MSCOA SUB-FUNCTION DESCRIPTION	DETAILED PROJECT DESCRIPTION (QUANTITY & LOCATION - OUTPUTS & OUTCOMES)	UM-SAP Commitment Item	UM-SAP PROJECT	FUNDING	DEPT	NEW/ REPLACEMENT / UPGRADE	MULTI/ SINGLE YEAR PROJECT	DEPUTY MUNICIPAL MANAGER	RESPONSIBLE HEAD OF SECTION	EXECUTING HEAD OF SECTION	EXECUTING MANAGER	WARD LOCATION	WARD BENEFITTING	MTSF	IUDF	NKPA	IDP GOAL
192 Infrastructure Services - T Stormwater	Transport, Roads and	CN	Roads - Urban Roads	UPGRADE & NEW BULK SERVICES MEGA HOUSING	1001020100	I/CNBDA1.180	CAPITAL REPLACEMENT RESERVES	IS	N	М	HLELA S	NAIDOO JK	NAIDOO JK	SCHUTTE J	23 & 26	23 & 26	06	02	2	2.1
194 Infrastructure Services - T Stormwater	Transport, Roads and	CN	Roads - Urban Roads	UPGRADE & SIGNALISE OF INTERSECTION WITHIN THE CITY OF UMHLATHUZE KNORHAAN BAAI AND ANGLERS ROD	1001020100	I/CNBD01.182	CAPITAL REPLACEMENT RESERVES	IS	R	S	HLELA S	NAIDOO JK	NAIDOO JK	SCHUTTE J	1	1	06	02	2	2.1
195 Infrastructure Services - T Stormwater	Transport, Roads and	CN	Roads - Urban Roads	FURNITURE - ROADS SECTION	1003030100	N/CNBDA1.185	CAPITAL REPLACEMENT RESERVES	IS	R	S	HLELA S	NAIDOO JK	NAIDOO JK	SCHUTTE J	1	1	06	02	2	2.1
196 Infrastructure Services - T Stormwater	Transport, Roads and	CN	Roads - Urban Roads	UPGRADE & SIGNALISE OF INTERSECTION WITHIN THE CITY OF UMHLATHUZE KNORHAAN BAAI AND ANGLERS ROD	1001020100	I/CNAM01.001	BORROWING	IS	R	S	HLELA S	NAIDOO JK	NAIDOO JK	SCHUTTE J	1	1	06	02	2	2.1
197 Infrastructure Services - T Stormwater	Transport, Roads and	DU	Environmental Protection - Coastal Protection	DETAIL DESIGN OF ALKANTSTRAND STAIRCASE	1001080200	I/DUBDA1.001	CAPITAL REPLACEMENT RESERVES	IS	R	S	HLELA S	NAIDOO JK	NAIDOO JK	SCHUTTE J	1	1	06	02	2	2.1
198 Infrastructure Services - T Stormwater	Transport, Roads and	CN	Roads - Urban Roads	DESIGN AND CONSTRUCTION OF CENTRAL INDUSTRIAL AREA LINK ROAD	1001020100	I/CNAH02.002	INTEGRATED URBAN DEVELOPMENT GRANT	IS	R	S	HLELA S	NAIDOO JK	NAIDOO JK	SCHUTTE J	1	1	06	02	2	2.1
200 Infrastructure Services - T Stormwater	Transport, Roads and	AD	Municipal Buildings	UPGRADE AND RENOVATION TO ROADS AND STORM WATER DEPOTS	1003010100	N/ADBDA1.183	CAPITAL REPLACEMENT RESERVES	IS	U	S	HLELA S	NAIDOO JK	MBHAMALI B	NDWANDWA N	1	1	06	02	2	2.1
201 Infrastructure Services - T Stormwater	Transport, Roads and	CN	Roads - Urban Roads	WALKWAYS	1001020200	I/CNBDA1.184	CAPITAL REPLACEMENT RESERVES	IS	N	М	HLELA S	NAIDOO JK	NAIDOO JK	SCHUTTE J	WHOLE OF MUNICIPALITY	WHOLE OF MUNICIPALITY	06	02	2	2.1
TOTAL TRANSPORT, ROADS	AND STORMWATER	1																		
WATER AND SANITATION																				
202 Infrastructure Services - V Services	Water and Sanitation	AD	Municipal Buildings	RENOVATE AND UPGRADE OFFICES FOR ALL DEPOTS:NORTH,SOUTH, WEST, MECHANICAL	1003010100	N/ADBD02.185	CAPITAL REPLACEMENT RESERVES	IS	R	М	HLELA S	MBATHA R	MBHAMALI B	KUNENE S	2	WHOLE OF MUNICIPALITY	06	02	2	2.1
203 Infrastructure Services - V Services	Water and Sanitation	AD	Municipal Buildings	AIRCONDITIONER - WATER AND SANITATION SERVICES	1003010100	N/ADBDA1.186	CAPITAL REPLACEMENT RESERVES	IS	R	S	HLELA S	MBATHA R	MBHAMALI B	MBATHA A	WHOLE OF MUNICIPALITY	WHOLE OF MUNICIPALITY	06	02	2	2.1
206 Infrastructure Services - V Services	Water and Sanitation	BF	Fleet Management	13 X DOUBLE CAB 4 X 4 FOR S78 PROCESS	1003060100	N/BFBDA1.163	CAPITAL REPLACEMENT RESERVES	IS	R	S	HLELA S	MBATHA R	KHUMALO N	DE JAGER E	2	WHOLE OF MUNICIPALITY	06	02	2	2.1
208 Infrastructure Services - V Services	Water and Sanitation	ВК	Information Technology	MOBILE GIS DATABASE ENHANCEMENTS AND CAPTURING	1003050100	N/BKBDA1.195	CAPITAL REPLACEMENT RESERVES	IS	R	м	HLELA S	MBATHA R	KUBHEKA T	MTHEMBU L	WHOLE OF MUNICIPALITY	WHOLE OF MUNICIPALITY	09	04	1	1.1.
212 Infrastructure Services - V Services	Water and Sanitation	DH	Sewerage - Pumpstations	REPLACEMENT OF PUMPS	1001050100	I/DHBD02.199	CAPITAL REPLACEMENT RESERVES	IS	R	М	HLELA S	MBATHA R	MBATHA R	GROENEWALD K	2	WHOLE OF MUNICIPALITY	06	02	2	2.1
219 Infrastructure Services - V Services	Water and Sanitation	DI	Sewerage - Sewerage Network	VELDENVLEI PUMP STATION (GENERATOR)	1001050100	I/DIBD02.206	CAPITAL REPLACEMENT RESERVES	IS	R	М	HLELA S	MBATHA R	MBATHA R	MGABI M	2	1,2,3,4	06	02	2	2.1
220 Infrastructure Services - V Services	Water and Sanitation	DO	Sewerage - Sewerage Network	eMPEMBENI RESERVOIR	1001030300	I/DOBD13.254	CAPITAL REPLACEMENT RESERVES	IS	N	S	HLELA S	MBATHA R	MBATHA R	MGABI M	13	13	06	02	2	2.1
222 Infrastructure Services - V Services	Water and Sanitation	DI	Sewerage - Sewerage Network	UPGRADE - VULINDLELA SEWER PIPELINE	1001050200	I/DIBD30.208	CAPITAL REPLACEMENT RESERVES	IS	R	м	HLELA S	MBATHA R	MBATHA R	MGABI M	30	30	06	02	2	2.1
226 Infrastructure Services - V Services	Water and Sanitation	DI	Sewerage - Sewerage Network	JOHN ROSS MACERATOR UPGRADE OF WASTE WATER WORKS IN ELECTRICAL INFRASTRUCTURE	1001050300	I/DIBDA1.212	CAPITAL REPLACEMENT RESERVES	IS	U	М	HLELA S	MBATHA R	MBATHA R	MGABI M	WHOLE OF MUNICIPALITY	WHOLE OF MUNICIPALITY	06	02	2	2.1
227 Infrastructure Services - V Services	Water and Sanitation	DI	Sewerage - Sewerage Network	NSELENI UPGRADE OF WASTE WATER WORKS IN ELECTRICAL INFRASTRUCTURE	1001050300	I/DIBDA1.213	CAPITAL REPLACEMENT RESERVES	IS	U	М	HLELA S	MBATHA R	MBATHA R	MGABI M	WHOLE OF MUNICIPALITY	WHOLE OF MUNICIPALITY	06	02	2	2.1
229 Infrastructure Services - V Services	Water and Sanitation	DI	Sewerage - Sewerage Network	ARBORETUM UPGRADE OF WASTE WATER WORKS IN ELECTRICAL INFRASTRUCTURE	1001050300	I/DIBDA1.215	CAPITAL REPLACEMENT RESERVES	IS	U	М	HLELA S	MBATHA R	MBATHA R	MGABI M	WHOLE OF MUNICIPALITY	WHOLE OF MUNICIPALITY	06	02	2	2.1
231 Infrastructure Services - V Services	Water and Sanitation	DL	Water Treatment-Scientific Services	WATER QUALITY EQUIPMENT	1007000500	N/DLBDA1.218	CAPITAL REPLACEMENT RESERVES	IS	N	S	HLELA S	MBATHA R	MBATHA R	MAHARAJ N	WHOLE OF MUNICIPALITY	WHOLE OF MUNICIPALITY	06	02	2	2.1
232 Infrastructure Services - V Services	Water and Sanitation	DI	Sewerage - Sewerage Network	FURNITURE FOR WATER AND SANITATION SECTION	1003030100	N/DIBDA1.256	CAPITAL REPLACEMENT RESERVES	IS	N	S	HLELA S	MBATHA R	MBATHA R	MAHARAJ N	WHOLE OF MUNICIPALITY	WHOLE OF MUNICIPALITY	06	02	2	2.1

NO	MUNICIPAL CLASSIFICATION	mSCOA FUNCTION (FX) (SAP)	MSCOA SUB-FUNCTION DESCRIPTION	DETAILED PROJECT DESCRIPTION (QUANTITY & LOCATION - OUTPUTS & OUTCOMES)	UM-SAP Commitment Item	UM-SAP PROJECT	FUNDING	DEPT	NEW/ REPLACEMENT / UPGRADE	MULTI/ SINGLE YEAR PROJECT	DEPUTY MUNICIPAL MANAGER	RESPONSIBLE HEAD OF SECTION	EXECUTING HEAD OF SECTION	EXECUTING MANAGER	WARD LOCATION	WARD BENEFITTING	MTSF	IUDF	NKPA II	IDP GOAL
234 s	frastructure Services - Water and Sanitation ervices	DL	Water Treatment-Scientific Services	LABORATORY EQUIPMENT	1001030700	N/DLBDA1.220	CAPITAL REPLACEMENT RESERVES	IS	N	S	HLELA S	MBATHA R	MBATHA R	MAHARAJ N	WHOLE OF MUNICIPALITY	WHOLE OF MUNICIPALITY	06	02	2	2.1
235 S	frastructure Services - Water and Sanitation arvices	DM	Water Distribution - Rural Water	CONSTRUCTION BULK PIPE VULINDLELA	1001030700	I/DMBD10.001	CAPITAL REPLACEMENT RESERVES	IS	N	S	HLELA S	MBATHA R	MBATHA R	MAHARAJ N	WHOLE OF MUNICIPALITY	WHOLE OF MUNICIPALITY	06	02	2	2.1
236 [I	frastructure Services - Water and Sanitation arvices	DM	Water Distribution - Rural Water	WATER BULK PIPELEINE WARD 13	1001030700	I/DMBD13.001	CAPITAL REPLACEMENT RESERVES	IS	N	S	HLELA S	MBATHA R	MBATHA R	MAHARAJ N	WHOLE OF MUNICIPALITY	WHOLE OF MUNICIPALITY	06	02	2	2.1
237 s	frastructure Services - Water and Sanitation arvices	DM	Water Distribution - Rural Water	NEW WATER METERS (RURAL) - KWA-DUBE TRADITIONAL AREAS	1001080200	I/DMBDA1.221	CAPITAL REPLACEMENT RESERVES	IS	N	s	HLELA S	MBATHA R	MBATHA R	ZUNGU S	14,15,16	14,15,16	06	02	2	2.1
239 S	frastructure Services - Water and Sanitation rrvices	DN	Water Distribution - Urban Water	WATER LOSS AND DROUGHT RELIEF PROJECT	1001030700	I/DNBD02.223	CAPITAL REPLACEMENT RESERVES	IS	N	s	HLELA S	MBATHA R	MBATHA R	DLAMINI T	2	WHOLE OF MUNICIPALITY	06	02	2	2.1
	frastructure Services - Water and Sanitation rvices	DN	Water Distribution - Urban Water	UPGRADING OF VALVES IN BIRDSWOOD	1001030700	I/DNBD02.224	CAPITAL REPLACEMENT RESERVES	IS	R	М	HLELA S	MBATHA R	MBATHA R	HLATSHWAYO T	2	4	06	02	2	2.1
242 s	frastructure Services - Water and Sanitation rvices	DN	Water Distribution - Urban Water	UPGRADING OF VALVES IN ESIKHALENI	1001030700	I/DNBDA1.226	CAPITAL REPLACEMENT RESERVES	IS	U	М	HLELA S	MBATHA R	MBATHA R	HLATSHWAYO T	WHOLE OF MUNICIPALITY	WHOLE OF MUNICIPALITY	06	02	2	2.1
244 s	frastructure Services - Water and Sanitation rvices	DN	Water Distribution - Urban Water	UPGRADING OF VALVES IN RICHARDS BAY	1001030700	I/DNBDA1.228	CAPITAL REPLACEMENT RESERVES	IS	U	М	HLELA S	MBATHA R	MBATHA R	HLATSHWAYO T	WHOLE OF MUNICIPALITY	WHOLE OF MUNICIPALITY	06	02	2	2.1
247 S	frastructure Services - Water and Sanitation rvices	DN	Water Distribution - Urban Water	MANDLANZINI UPGRADE OF WATER WORKS IN ELECTRICAL INFRASTRUCTURE	1001030700	I/DNBDA1.231	CAPITAL REPLACEMENT RESERVES	IS	U	М	HLELA S	MBATHA R	MBATHA R	MGABI M	WHOLE OF MUNICIPALITY	WHOLE OF MUNICIPALITY	06	02	2	2.1
248 S	frastructure Services - Water and Sanitation rvices	DN	Water Distribution - Urban Water	EMPANGENI PIPE REPLACEMENT	1001030700	I/DNBDA1.002	CAPITAL REPLACEMENT RESERVES	IS	N	М	HLELA S	MBATHA R	MBATHA R	NDWANDWA N	23	23	06	02	2	2.1
251 S	frastructure Services - Water and Sanitation rvices	DN	Water Distribution - Urban Water	MZINGAZI UPGRADE OF WATER WORKS IN ELECTRICAL INFRASTRUCTURE	1001030700	I/DNBDA1.234	CAPITAL REPLACEMENT RESERVES	IS	U	М	HLELA S	MBATHA R	MBATHA R	MGABI M	WHOLE OF MUNICIPALITY	WHOLE OF MUNICIPALITY	06	02	2	2.1
252 S	frastructure Services - Water and Sanitation rvices	DN	Water Distribution - Urban Water	200 STATIC TANKS	1001030700	I/DNBD02.235	CAPITAL REPLACEMENT RESERVES	IS	N	s	HLELA S	MBATHA R	MBATHA R	DLAMINI T	2	WHOLE OF MUNICIPALITY	06	02	2	2.1
255 S	frastructure Services - Water and Sanitation rvices	DN	Water Distribution - Urban Water	NTAMBANANA WATER RETICULATION	1001030700	I/DNBDA1.238	CAPITAL REPLACEMENT RESERVES	IS	N	М	HLELA S	MBATHA R	MBATHA R	NDWANDWA N	31, 32, 33, 34	31, 32, 33, 34	06	02	2	2.1
256 S	frastructure Services - Water and Sanitation rvices	DN	Water Distribution - Urban Water	NSELENI PIPE REPLACEMENT (WSIG) (PHASE II)	1001030700	I/DNAOA1.239	GOVERNMENT - NATIONAL	IS	R	М	HLELA S	MBATHA R	MBHAMALI B	NDWANDWA N	2, 3, 4	2, 3, 4	06	02	2	2.1
257 S	frastructure Services - Water and Sanitation rvices	DN	Water Distribution - Urban Water	REDUCTION OF NON-REVENUE (WSIG)	1001030700	I/DNAOA1.240	GOVERNMENT - NATIONAL	IS	N	М	HLELA S	MBATHA R	MBATHA R	ZUNGU S	WHOLE OF MUNICIPALITY	WHOLE OF MUNICIPALITY	06	02	2	2.1
258 S	frastructure Services - Water and Sanitation rvices	DN	Water Distribution - Urban Water	MEERENSEEPIPE REPLACEMENT (WSIG) (PHASE I)	1001030700	I/DNAO02.241	GOVERNMENT - NATIONAL	IS	N	М	HLELA S	MBATHA R	MBATHA R	NDWANDWA N	2	1, 2, 3, 4	06	02	2	2.1
259 S	frastructure Services - Water and Sanitation rvices	DN	Water Distribution - Urban Water	VELDENVLEI PIPE REPLACEMENT (WSIG) (PHASE I)	1001030700	I/DNAO02.242	GOVERNMENT - NATIONAL	IS	N	М	HLELA S	MBATHA R	MBATHA R	NDWANDWA N	2	2, 3, 4, 5	06	02	2	2.1
264 s	frastructure Services - Water and Sanitation rvices	DN	Water Distribution - Urban Water	PACKAGE PLANT	1001030700	I/DNBDA1.003	CAPITAL REPLACEMENT RESERVES	IS	N	м	HLELA S	MBATHA R	MBATHA R	HLATSHWAYO T	2	WHOLE OF MUNICIPALITY	06	02	2	2.1
270 s	frastructure Services - Water and Sanitation rvices	DO	Water Distribution - Water Demand Management	BULK MASTER PLAN - SEWER	1001030600	I/DOBD02.252	CAPITAL REPLACEMENT RESERVES	IS	R	М	HLELA S	MBATHA R	MBATHA R	ZUNGU S	2	WHOLE OF MUNICIPALITY	06	02	2	2.1
271 s	frastructure Services - Water and Sanitation rvices	DO	Water Distribution - Water Demand Management	NEW WATER METERS	1001030800	I/DOBD02.253	CAPITAL REPLACEMENT RESERVES	IS	N	s	HLELA S	MBATHA R	MBATHA R	ZUNGU S	2	WHOLE OF MUNICIPALITY	06	02	2	2.1
	VATER AND SANITATION																			
TOTAL	NFRASTRUCTURE SERVICES																		$ =  \downarrow$	
OFFICE	OF THE MUNICIPAL MANAGER																			

69																		ANN	
N		mSCOA FUNCTION (FX) (SAP)	MSCOA SUB-FUNCTION DESCRIPTION	DETAILED PROJECT DESCRIPTION (QUANTITY & LOCATION - OUTPUTS & OUTCOMES)	UM-SAP Commitment Item	UM-SAP PROJECT	FUNDING	DEPT	NEW/ REPLACEMENT / UPGRADE		DEPUTY MUNICIPAL MANAGER	RESPONSIBLE HEAD OF SECTION	EXECUTING HEAD OF SECTION	EXECUTING Manager	WARD LOCATION	WARD BENEFITTING	MTSF	IUDF NKPA	A IDP GOAL
2	Office of the Municipal Manager		Municipal Manager	FURNITURE - OFFICE OF MUNICIPAL MANAGER			CAPITAL REPLACEMENT RESERVES	СМ	R	s	MTHETHWA N	MTHETHWA N	MTHETHWA N	MTHETHWA N	WHOLE OF MUNICIPALITY	WHOLE OF MUNICIPALITY	06	02 2	2.1
то	AL OFFICE OF THE MUNICIPAL MANAGER																		
то	I AL CAPITAL BUDGET																		

N		mSCOA FUNCTION (FX) (SAP)		DETAILED PROJECT DESCRIPTION (QUANTITY & LOCATION - OUTPUTS & OUTCOMES)	UM-SAP Commitment Item	UM-SAP PROJECT	FUNDING	IDP Objective	IDP STRATEGY	ADJUSTED 2019/20	SUPPLEMENTS/ (RETURNS)	VIREMENTS	SYSTEM BUDGET	A
PR	OJECTS UNDER THE RESPONSIBILITY OF TH	E DEPUTY N	NUNICIPAL MANAGER: CITY DEVELOPMEN	Π										
	1 City Development	AD	Municipal Buildings	DESIGN AND CONSTRUCTION OF SMME RETAIL PARKS (ESIKHALENI) - PHASE 1	1002010100	N/ADBD21.001	CAPITAL REPLACEMENT RESERVES	3.1.2	3.1.2.1	11 319 200			11 319 200	
	2 City Development	AD	Municipal Buildings	SUPPLY AND INSTALLATION OF ROLLERS DOORS	1003010100	N/ADBDA1.002	CAPITAL REPLACEMENT RESERVES	3.1.2	3.1.2.1	45 000			45 000	
	3 City Development	AD	Municipal Buildings	MUNICIPAL HOUSING	1003040100	N/ADAMA1.001	BORROWING	3.1.2	3.1.2.1	38 300			38 300	
	4 City Development	ВК	Information Technology	IT EQUIPMENT : BACKUP BATTERY	1003050100	N/BKBDA1.004	CAPITAL REPLACEMENT RESERVES	1.1.4	1.1.4.5	20 000			20 000	
	6 City Development	BK	Information Technology	PERMIT CARD PRINTER	1003050100	N/BKBDA1.006	CAPITAL REPLACEMENT RESERVES	1.1.4	1.1.4.5	92 000			92 000	
	7 City Development	вт	Housing	ROOF REPLACEMENT - ESIKHALENI FLATS	1003040200	N/BTAM17.001	BORROWING	3.1.2	3.1.2.1	6 339 900			6 339 900	
	8 City Development	СР	Taxi Ranks	NSELENI TAXI RANK	1002012100	N/CPAMA1.001	BORROWING	3.1.2	3.1.2.1	90 600			90 600	
	9 City Development	CP	Taxi Ranks	NSELENI TAXI RANK	1002012100	N/CPBDA1.001	CAPITAL REPLACEMENT RESERVES	3.1.2	3.1.2.1	5 300 000	5 240 800		10 540 800	
	10 City Development	DI	Sewerage - Sewerage Network	DUMISANI MAKHAYE VILLAGE BULK SERVICES (SANITATION)	1001050200	I/DIAMA1.001	BORROWING	3.1.2	3.1.2.1	3 841 800			3 841 800	
	11 City Development	DN	Water Distribution - Urban Water	EMPANGENI MEGA HOUSING BULK SERVICES (WATER)	1001030600	I/DNBDA1.001	CAPITAL REPLACEMENT RESERVES	3.1.2	3.1.2.1	138 100			138 100	
	12 City Development	DI	Sewerage - Sewerage Network	AQUADENE BULK SERVICES (SANITATION)	1001050200	I/DIBD04.001	CAPITAL REPLACEMENT RESERVES	3.1.2	3.1.2.1	449 400			449 400	
	13 City Development	сс	Economic Development/Planning	CONSTRUCTION OF MARKET STALLS (NSELENI, MADLANKALA & EMPANGENI)	1002011800	N/CCBDA1.001	CAPITAL REPLACEMENT RESERVES	3.1.2	3.1.2.1	1 595 400			1 595 400	
	14 City Development	сс	Economic Development/Planning	ALKANDSTRAND DETAILED PLANNING & DESIGN	1001080200	N/CCBDA1.002	CAPITAL REPLACEMENT RESERVES	3.1.2	3.1.2.1	1 000 000			1 000 000	
	15 City Development	сс	Economic Development/Planning	FURNITURE CITY DEVELOPMENT	1003030100	N/CCBDA1.003	CAPITAL REPLACEMENT RESERVES	3.1.2	3.1.2.1	19 900			19 900	

ACTUAL YTD AT 31/03/2020	PERCENTAGE SPENT OF ADJUSTED BUDGET	FUNDS AVAILABLE
-	0%	11 319 200
-	0%	45 000
-	0%	38 300
-	0%	20 000
-	0%	92 000
-	0%	6 339 900
-	0%	90 600
8 188 383	78%	2 352 417
-	0%	3 841 800
71 681	52%	66 419
-	0%	449 400
1 149 626	72%	445 774
-	0%	1 000 000
-	0%	19 900

71 NO MUNICIPAL CLASSIFICATION	mSCOA FUNCTION (FX) (SAP)	MSCOA SUB-FUNCTION DESCRIPTION	DETAILED PROJECT DESCRIPTION (QUANTITY & LOCATION - OUTPUTS & OUTCOMES)	UM-SAP Commitment Item	UM-SAP PROJECT	FUNDING	IDP Objective	IDP STRATEGY	ADJUSTED 2019/20	SUPPLEMENTS/ (RETURNS)	VIREMENTS	SYSTEM BUDGET	ACTUAL YTD AT 31/03/2020	PERCENTAGE SPENT OF ADJUSTED BUDGET	FUNDS AVAILABLE
16 City Development	CC E	conomic Development/Planning	DESIGN AND CONSTRUCTION OF CENTRAL INDUSTRIAL AREA LINK ROAD	1001020100	I/CCAHA1.013	INTEGRATED URBAN DEVELOPMENT GRANT	3.1.2	3.1.2.2	30 000 000		(30 000 000)	-	-		-
17 City Development	CC E	conomic Development/Planning	ALKANDSTRAND DETAILED PLANNING & DESIGN	1001080200	N/CCAHA1.009	INTEGRATED URBAN DEVELOPMENT GRANT	3.1.3	3.1.3.1	500 000			500 000	-	0%	500 000
18 City Development	CC E	conomic Development/Planning	WATER FRONT DETAILED TOWN PLANNING DESIGN	1001080200	N/CCAHA1.010	INTEGRATED URBAN DEVELOPMENT GRANT	3.1.2	3.1.2.1	1 500 000			1 500 000	-	0%	1 500 000
19 City Development	CC E	conomic Development/Planning	EMPANGENI BUSINESS HUB	1003010100	N/CCAHA1.011	INTEGRATED URBAN DEVELOPMENT GRANT	3.1.2	3.1.2.1	500 000			500 000	475 838	95%	24 162
20 City Development	CC E	conomic Development/Planning	RURAL FRAMEWORK PLAN FOR MATSHANA	1001020100	I/CCAHA1.012	INTEGRATED URBAN DEVELOPMENT GRANT	6.1.1	6.1.1.3	500 000			500 000	-	0%	500 000
TOTAL CITY DEVELOPMENT									63 289 600	5 240 800	(30 000 000)	38 530 400	9 885 528	26%	28 644 872
PROJECTS UNDER THE RESPONSIBILITY OF TH	IE DEPUTY MUI	NICIPAL MANAGER: COMMUNITY SERVIC	CES												
PUBLIC HEALTH AND EMERGENCY SERVICES															
21 Community Services - Health and Public Safety	F	ire Fighting and Protection	FIRE STATION :UPGRADING AND TILING OF CONTROL ROOM			CAPITAL REPLACEMENT RESERVES	3.2.2	3.2.2.1	-			-	-		-
22 Community Services - Health and Public Safety	AD N	lunicipal Buildings	DISASTER MANAGEMENT RENOVATIONS TO BUILDINGS	1003010100	N/ADBDA1.017	CAPITAL REPLACEMENT RESERVES	3.2.2	3.2.2.1	2 500 000			2 500 000	-	0%	2 500 000
23 Community Services - Health and Public Safety	BK Ir	formation Technology	DISASTER MANAGEMENT BUILDING COMMUNICATION SYSTEM	1007000500	N/BKBDA1.018	CAPITAL REPLACEMENT RESERVES	1.1.4	1.1.4.5	1 274 000			1 274 000	541 050	42%	732 950
24 Community Services - Health and Public Safety	AH D	isaster Managementt	DISASTER MANAGEMENT BUILDING FURNITURE	1003030100	N/AHBDA1.019	CAPITAL REPLACEMENT RESERVES	2.1.1	2.1.1.7	500 000			500 000	-	0%	500 000
27 Community Services - Health and Public Safety	BI C	ccupational Clinic	OCCUPATIONAL HEALTH CLINIC	1003010100	N/BIBDA1.001	CAPITAL REPLACEMENT RESERVES	2.1.1	2.1.1.7	56 500			56 500	-	0%	56 500
28 Community Services - Health and Public Safety	BI C	ccupational Clinic	OCCUPATIONAL HEALTH CLINIC	1003010100	N/BIAMA1.001	BORROWING	2.1.1	2.1.1.7	1 500 000			1 500 000	1 475 192	98%	24 808
31 Community Services - Health and Public Safety	DC S	olid Waste Removal	UPGRADE ENSELENI AND MZINGAZI MATERIAL RECOVERY CENTRES	1001060200	I/DCBDA1.036	CAPITAL REPLACEMENT RESERVES	2.1.1	2.1.1.4	1 400 000			1 400 000	-	0%	1 400 000
33 Community Services - Health and Public Safety															

_	~
1	2

NO		mSCOA FUNCTION (FX) (SAP)	MSCOA SUB-FUNCTION DESCRIPTION	DETAILED PROJECT DESCRIPTION (QUANTITY & LOCATION - OUTPUTS & OUTCOMES)	UM-SAP Commitment Item	UM-SAP PROJECT	FUNDING	IDP OBJECTIVE	IDP STRATEGY	ADJUSTED 2019/20	SUPPLEMENTS/ (RETURNS)	VIREMENTS	SYSTEM BUDGET	ACTUAL YTD AT 31/03/2020	PERCENTAGE SPENT OF ADJUSTED BUDGET	FUNDS Available
TOTAL	PUBLIC HEALTH AND EMERGENCY SERVI	CES								9 430 500			9 430 500	3 837 743	41%	5 592 757
PROTE	ECTION SERVICES															
34 (	Community Services - Protection Services	CQ	Police Forces, Traffic and Street Parking Control	EQUIPMENT FOR TRAFFIC	1003050100	N/CQBDA1.040	CAPITAL REPLACEMENT RESERVES	2.1.1	2.1.1.7	70 000			70 000	10 600	15%	59 400
35 (	Community Services - Protection Services	CR	Road and Traffic Regulation	EQUIPMENT FOR TRAFFIC LICENSING	1003050100	N/CRBDA1.041	CAPITAL REPLACEMENT RESERVES	2.1.1	2.1.1.7	75 200			75 200	8 656	12%	66 545
36 (	Community Services - Protection Services	AD	Municipal Buildings	AIRCONDITIONERS FOR PUBLIC SAFETY (TRAFFIC)	1003010100	N/ADBDA1.001	CAPITAL REPLACEMENT RESERVES	2.1.1	2.1.1.7	61 000			61 000	-	0%	61 000
37 (	Community Services - Protection Services	AD	Municipal Buildings	AIRCONDITIONERS FOR PUBLIC SAFETY (TRAFFIC)	1003030100		CAPITAL REPLACEMENT RESERVES	2.1.1	2.1.1.7	-		40 000	40 000	-	0%	40 000
38 (	Community Services - Protection Services	CQ	Police Forces, Traffic and Street Parking Control	INDUSTRIAL PRINTER FOR TRAFFIC ADMIN	1003050100	N/CQBDA1.043	CAPITAL REPLACEMENT RESERVES	2.1.1	2.1.1.7	98 000			98 000	-	0%	98 000
39 (	Community Services - Protection Services	CQ	Police Forces, Traffic and Street Parking Control	CAMERAS FOR EVIDENCE COLLECTION	1003050100	N/CQBDA1.045	CAPITAL REPLACEMENT RESERVES	2.1.1	2.1.1.7	10 000			10 000	-	0%	10 000
40 (	Community Services - Protection Services	CR	Police Forces, Traffic and Street Parking Control	FURNITURE FOR TRAFFIC LICENSING	1003030100	N/CRBDA1.001	CAPITAL REPLACEMENT RESERVES	2.1.1	2.1.1.7	167 700			167 700	-	0%	167 700
TOTAL	PROTECTION SERVICES									481 900	-	40 000	521 900	19 256	4%	502 645
RECRE	EATION AND ENVIRONMENTAL SERVICES															
	Community Services - Recreation and Environmental Services	AA	Cemeteries, Funeral Parlours and Crematoriums	NEW CEMETERY DEVELOPMENT- EXTENSION OF RICHARDS BAY AND ESIKHALENI CEMETERY	1002011100	N/AABDA1.047	CAPITAL REPLACEMENT RESERVES	2.1.1	2.1.1.7	2 644 600			2 644 600	2 334 650	88%	309 950
	Community Services - Recreation and Environmental Services	AC	Halls	DESIGN OF DMV THUSONG CENTRE	1002010100	N/ACBDA1.049	CAPITAL REPLACEMENT RESERVES	2.1.1	2.1.1.7	952 500		(452 500)	500 000	-	0%	500 000
	Community Services - Recreation and Environmental Services	AC	Halls	FURNITURE FOR MANCENCE HALL	1003030100	N/ACBDA1.002	CAPITAL REPLACEMENT RESERVES	2.1.1	2.1.1.7	60 000			60 000	-	0%	60 000
	Community Services - Recreation and Environmental Services	AC	Halls	DESIGN OF HLANGANANI HALL	1002010100	N/ACBDA1.050	CAPITAL REPLACEMENT RESERVES	2.1.1	2.1.1.7	-		452 500	452 500	371 250	82%	81 250
	Community Services - Recreation and Environmental Services	AC	Halls	REFURBISHMENT OF BRACKENHAM HALL	1002010100	N/ACBD26.001	CAPITAL REPLACEMENT RESERVES	2.1.1	2.1.1.7	3 497 600			3 497 600	-	0%	3 497 600
	Community Services - Recreation and Environmental Services	AC	Halls	NSELENI HALL UPGRADE	1002010100	N/ACBDA1.001	CAPITAL REPLACEMENT RESERVES	2.1.1	2.1.1.7	957 500			957 500	944 097	99%	13 403
	Community Services - Recreation and Environmental Services	AC	Halls	UPGRADE OF UBIZO MULTI PURPOSE CENTRE	1002010100	N/ACBD32.001	CAPITAL REPLACEMENT RESERVES	2.1.1	2.1.1.7	4 000 000			4 000 000	2 691 843	67%	1 308 157
47 (	Community Services - Recreation and Environmental Services	AC	Halis	FURNITURE FOR UBIZO MULTI PURPOSE CENTRE IN WARD 32	1003030100	N/ACBDA1.003	CAPITAL REPLACEMENT RESERVES	2.1.1	2.1.1.7	200 000			200 000	-	0%	200 000
	Community Services - Recreation and Environmental Services	AE	Libraries and Archives	RICHARDS BAY LIBRARY - UPGRADING AND RENOVATION	1002011000	N/AEBDA1.051	CAPITAL REPLACEMENT RESERVES	2.1.1	2.1.1.7	430 000			430 000	348 889	81%	81 111

NO	MUNICIPAL CLASSIFICATION	mSCOA FUNCTION (FX) (SAP)	MSCOA SUB-FUNCTION DESCRIPTION	DETAILED PROJECT DESCRIPTION (QUANTITY & LOCATION - OUTPUTS & OUTCOMES)	UM-SAP Commitment Item	UM-SAP PROJECT	FUNDING	IDP OBJECTIVE	IDP STRATEGY	ADJUSTED 2019/20	SUPPLEMENTS/ (RETURNS)	VIREMENTS	SYSTEM BUDGET	ACTUAL YTD AT 31/03/2020	PERCENTAGE SPENT OF ADJUSTED BUDGET	FUNDS AVAILABLE
53	Community Services - Recreation and Environmental Services	AE	Libraries and Archives	MACHINERY AND EQUIPMENT - LIBRARIES	1003050100	N/AEBDA1.001	CAPITAL REPLACEMENT RESERVES	2.1.1	2.1.1.7	30 000			30 000	-	0%	30 000
54	Community Services - Recreation and Environmental Services	BF	Fleet Management	REPLACEMENT TRAILERS X 2	1003050100	N/BFBDA1.056	CAPITAL REPLACEMENT RESERVES	2.1.3	2.1.3.1	150 000			150 000	-	0%	150 000
56	Community Services - Recreation and Environmental Services	CS	Beaches and Jetties	PORTABLE TOWER X 2	1003050100	N/CSBDA1.058	CAPITAL REPLACEMENT RESERVES	2.1.1	2.1.1.7	150 000		(40 000)	110 000	-	0%	110 000
57	Community Services - Recreation and Environmental Services	AD	Municipal Buildings	RENOVATE GENERAL WORKER'S STAFF ROOM	1003010100	N/ADBDA1.059	CAPITAL REPLACEMENT RESERVES	2.1.1	2.1.1.7	200 000			200 000	-	0%	200 000
58	Community Services - Recreation and Environmental Services	CS	Beaches and Jetties	RESCUE EQUIPMENT	1003050100	N/CSBDA1.060	CAPITAL REPLACEMENT RESERVES	2.1.1	2.1.1.7	200 000			200 000	-	0%	200 000
59	Community Services - Recreation and Environmental Services	CS	Beaches and Jetties	HIGH PRESSURE HOSE	1003050100	N/CSBDA1.061	CAPITAL REPLACEMENT RESERVES	2.1.1	2.1.1.7	30 000			30 000	-	0%	30 000
62	Community Services - Recreation and Environmental Services	СТ	Community Parks (including Nurseries)	REPLACEMENT OF SLASHERS	1003050100	N/CTBD26.064	CAPITAL REPLACEMENT RESERVES	2.1.1	2.1.1.7	200 000			200 000	189 855	95%	10 145
	Community Services - Recreation and Environmental Services	CY	Sport and Recreation	KWADLANGEZWA SWIMMING POOL	1002020200	N/CYBDA1.001	CAPITAL REPLACEMENT RESERVES	2.1.1	2.1.1.7	8 100 000			8 100 000	94 802	1%	8 005 198
	Community Services - Recreation and Environmental Services	CY	Recreational Facilities - Swimming Pools	IMPROVEMENTS / RENOVATIONS TO ESIKHALENI POOL	1002020200	N/CYBDA1.068	CAPITAL REPLACEMENT RESERVES	2.1.1	2.1.1.7	300 000			300 000	-	0%	300 000
66	Community Services - Recreation and Environmental Services	CY	Recreational Facilities - Swimming Pools	IMPROVEMENTS / RENOVATIONS TO EMPANGENI POOL	1002020200	N/CYBDA1.072	CAPITAL REPLACEMENT RESERVES	2.1.1	2.1.1.7	300 000			300 000	-	0%	300 000
	Community Services - Recreation and Environmental Services	CY	Recreational Facilities - Swimming Pools	IMPROVEMENTS / RENOVATIONS TO BRACKENHAM POOL	1002020200	N/CYBDA1.073	CAPITAL REPLACEMENT RESERVES	2.1.1	2.1.1.7	300 000			300 000	-	0%	300 000
68	Community Services - Recreation and Environmental Services	CY	Recreational Facilities - Swimming Pools	IMPROVEMENTS / RENOVATIONS TO MEERENSEE POOL	1002020200	N/CYBDA1.074	CAPITAL REPLACEMENT RESERVES	2.1.1	2.1.1.7	300 000			300 000	-	0%	300 000
69	Community Services - Recreation and Environmental Services	CY	Recreational Facilities - Swimming Pools	LANE REELS	1003050100	N/CYBDA1.069	CAPITAL REPLACEMENT RESERVES	2.1.1	2.1.1.7	100 000			100 000	-	0%	100 000
70	Community Services - Recreation and Environmental Services	CY	Recreational Facilities - Swimming Pools	CASH REGISTERS	1003050100	N/CYBDA1.070	CAPITAL REPLACEMENT RESERVES	2.1.1	2.1.1.7	50 000			50 000	-	0%	50 000
	Community Services - Recreation and Environmental Services	cz	Sport Development and Sportfields	CONSTRUCTION OF KICK-ABOUTS X 2	1002020200	N/CZBDA1.072	CAPITAL REPLACEMENT RESERVES	2.1.1	2.1.1.7	2 588 000			2 588 000	-	0%	2 588 000
72	Community Services - Recreation and Environmental Services	CZ	Sport Development and Sportfields	MADLEBE SPORT FIELD UPGRADE	1002020200	N/CZBDA1.073	CAPITAL REPLACEMENT RESERVES	2.1.1	2.1.1.7	812 000			812 000	-	0%	812 000
	Community Services - Recreation and Environmental Services	CZ	Sport Development and Sportfields	RESURFACE: 4 X VOLLEYBALL COURT - CENTRAL SPORTS COMPLEX	1002020200	N/CZBDA1.074	CAPITAL REPLACEMENT RESERVES	2.1.1	2.1.1.7	1 200 000			1 200 000	-	0%	1 200 000
	Community Services - Recreation and Environmental Services	CZ	Sport Development and Sportfields	MACHINERY FOR SPORT FACILITIES MAINTENANCE	1003050100	N/CZBDA1.076	CAPITAL REPLACEMENT RESERVES	2.1.1	2.1.1.7	1 150 000			1 150 000	194 202	17%	955 798
	Community Services - Recreation and Environmental Services	CZ	Sport Development and Sportfields	INSTALLATION OF IRRIGATION SYSTEM AT CENTRAL SPORT COMPLEX	1003050100	N/CZBDA1.002	CAPITAL REPLACEMENT RESERVES	2.1.1	2.1.1.7	696 400		(300 000)	396 400	-	0%	396 400
77	Community Services - Recreation and Environmental Services	CZ	Sport Development and Sportfields	UPGRADE OF BHUCACANA SPORT CENTRE	1002020200	N/CZBDA1.005	CAPITAL REPLACEMENT RESERVES	2.1.1	2.1.1.7	-		300 000	300 000	-	0%	300 000

74		mSCOA		DETAILED PROJECT DESCRIPTION (QUANTITY & LOCATION - OUTPUTS &	UM-SAP	UM-SAP		IDP	IDP	ADJUSTED	SUPPLEMENTS/		SYSTEM	ACTUAL YTD	PERCENTAGE SPENT OF	FUNDS
NO	MUNICIPAL CLASSIFICATION	FUNCTION (FX) (SAP)		OUTCOMES)	COMMITMENT	PROJECT	FUNDING	OBJECTIVE	STRATEGY	2019/20	(RETURNS)	VIREMENTS	BUDGET	ACTOAL TTD AT 31/03/2020	ADJUSTED BUDGET	AVAILABLE
	community Services - Recreation and invironmental Services	CZ	Sport Development and Sportfields	UPGRADE OF ATHLETICS TRACK	1002020200	N/CZAM02.002	BORROWING	2.1.1	2.1.1.7	744 100			744 100	-	0%	744 100
79 E	Community Services - Recreation and invironmental Services	CZ	Sport Development and Sportfields	CONSTRUCTION OF ESIKHALENI FITNESS CENTRE	1002020100	N/CZBCA1.078	GOVERNMENT GRANTS - PROVINCIAL	2.1.1	2.1.1.7	8 243 000			8 243 000	2 280 945	28%	5 962 055
80 E	Community Services - Recreation and invironmental Services	CZ	Sport Development and Sportfields	ENSELENI OUTDOOR GYM	1002020200	N/CZBDA1.001	CAPITAL REPLACEMENT RESERVES	2.1.1	2.1.1.7	-		3 400 000	3 400 000	-	0%	3 400 000
81 E	Community Services - Recreation and invironmental Services	DB	Sports Grounds and Stadiums - Stadium	INSTALLATION OF CLEAR VIEW FENCING	1002010100	N/DBBDA1.001	CAPITAL REPLACEMENT RESERVES	2.1.1	2.1.1.7	1 500 000		987 100	2 487 100	-	0%	2 487 100
82 E	Community Services - Recreation and invironmental Services	DB	Sports Grounds and Stadiums - Stadium	STRUCTURAL ASSESSMENT UMHLATHUZE STADIUM	1002020200	N/DBBDA1.002	CAPITAL REPLACEMENT RESERVES	2.1.1	2.1.1.7	165 000			165 000	-	0%	165 000
83 E	Community Services - Recreation and invironmental Services	DB	Sports Grounds and Stadiums - Stadium	UMHLATHUZE STADIUM MASTER PLAN	1002020200	N/DBBD02.079	CAPITAL REPLACEMENT RESERVES	2.1.1	2.1.1.7	2 835 000		(987 100)	1 847 900	1 094 252	59%	753 648
TOTAL	RECREATION AND ENVIRONMENTAL SER	VICES								43 085 700	-	3 360 000	46 445 700	10 544 785	23%	35 900 915
TOTAL	COMMUNITY SERVICES									52 998 100	-	3 400 000	56 398 100	14 401 783	26%	41 996 317
PROJE	CTS UNDER THE RESPONSIBILITY OF THE	DEPUTY N	I IUNICIPAL MANAGER: CORPORATE SERV	ICES												
ADMIN	STRATION															
84 0	Corporate Services - Administration	AD	Municipal Buildings	RENOVATIONS TO RICHARDS BAY CIVIC CENTRE	1003010100	N/ADBDA1.080	CAPITAL REPLACEMENT RESERVES	2.1.1	2.1.1.7	4 000 000			4 000 000	759 408	19%	3 240 592
85 (	Corporate Services - Administration	AD	Municipal Buildings	RENOVATIONS TO RICHARDS BAY CIVIC CENTRE	1003010100	N/ADAMA1.002	BORROWING	2.1.1	2.1.1.7	1 992 100			1 992 100	515 252	26%	1 476 848
87 0	Corporate Services - Administration	AD	Municipal Buildings	RENOVATIONS TO COUNCILLOR OFFICES	1003010100	N/ADBDA1.082	CAPITAL REPLACEMENT RESERVES	2.1.1	2.1.1.7	202 000			202 000	41 504	21%	160 496
88 (	Corporate Services - Administration	AD	Municipal Buildings	RENOVATION OF ESIKHALENI FINANCE SATELLITE OFFICE (H2)	1003010100	N/ADBDA1.003	CAPITAL REPLACEMENT RESERVES	2.1.1	2.1.1.7	973 100			973 100	908 385	93%	64 715
89 C	Corporate Services - Administration	AD	Municipal Buildings	RENOVATION OF ESIKHALENI FINANCE SATELLITE OFFICE (H2)	1003010100	N/ADAMA1.004	BORROWING	2.1.1	2.1.1.7	1 641 400			1 641 400	152 248	9%	1 489 153
91 (	Corporate Services - Administration	BL	Administrative and Corporate Support	EQUIPMENT FOR LEGAL SERVICES	1003050100	N/BLBDA1.087	CAPITAL REPLACEMENT RESERVES	2.1.1	2.1.1.7	3 300			3 300	-	0%	3 300
TOTAL	ADMINISTRATION									8 811 900	-		8 811 900	2 376 796	27%	6 435 104
НИМАМ	I RESOURCES															
93 (	Corporate Services - Human Resources	AD	Municipal Buildings	REPLACEMENT OF AIRCONDITIONER (LABOUR RELATIONS)	1003010100	N/ADBDA1.090	CAPITAL REPLACEMENT RESERVES	2.1.1	2.1.1.7	14 000			14 000	-	0%	14 000
94 (	Corporate Services - Human Resources	BJ	Training and Industrial Relations	EVACUATION CHAIR (OHS)	1003030100	N/BJBDA1.093	CAPITAL REPLACEMENT RESERVES	2.1.1	2.1.1.7	40 000			40 000	-	0%	40 000
95 (	Corporate Services - Human Resources	ВК	Information Technology	LAPTOPS AND 2 SCREENS (EAP)	1003020100	N/BKBDA1.097	CAPITAL REPLACEMENT RESERVES	1.1.4	1.1.4.5	25 000			25 000	-	0%	25 000
97 (	Corporate Services - Human Resources	BJ	Training and Industrial Relations	OFFICE EQUIPMENT (BLOW BREATHALIZER)	1003050100	N/BJBDA1.001	CAPITAL REPLACEMENT RESERVES	1.1.4	1.1.4.5	16 000			16 000	-	0%	16 000
TOTAL	HUMAN RESOURCES									95 000		-	95 000	-	0%	95 000
INFORI	NATION, COMMUNICATION AND TECHNOL	OGY														

NO		MUNICIPAL CLASSIFICATION	mSCOA FUNCTION (FX) (SAP)	MSCOA SUB-FUNCTION DESCRIPTION	DETAILED PROJECT DESCRIPTION (QUANTITY & LOCATION - OUTPUTS & OUTCOMES)	UM-SAP Commitment Item	UM-SAP PROJECT	FUNDING	IDP Objective	IDP STRATEGY	ADJUSTED 2019/20	SUPPLEMENTS/ (RETURNS)	VIREMENTS	SYSTEM BUDGET	ACTUAL YTD AT 31/03/2020	PERCENTAGE SPENT OF ADJUSTED BUDGET	Funds Available
99	O Corpo	orate Services - ICT	BK	Information Technology	DATA POINTS NEW / ADDITIONAL	1001090100	I/BKBDA1.100	CAPITAL REPLACEMENT RESERVES	1.1.4	1.1.4.5	31 000			31 000	-	0%	31 000
100	) Corpo	orate Services - ICT	ВК	Information Technology	INTERNAL CCTV CAMERAS	1003050100	I/BKBDA1.007	CAPITAL REPLACEMENT RESERVES	1.1.4	1.1.4.5	920 000			920 000	424 639	46%	495 361
101	Corpo	orate Services - ICT	ВК	Information Technology	NEW & REPLACEMENT OF IT RELATED EQUIPMENT	1003020100	N/BKBDA1.101	CAPITAL REPLACEMENT RESERVES	1.1.4	1.1.4.5	133 000		50 000	183 000	-	0%	183 000
103	8 Corpo	orate Services - ICT	ВК	Information Technology	UPGRADE TO NETWORK SECURITY AND FIREWALL	1007000500	N/BKBDA1.008	CAPITAL REPLACEMENT RESERVES	1.1.4	1.1.4.5	1 300 000			1 300 000	-	0%	1 300 000
104	Corpo	orate Services - ICT	ВК	Information Technology	NETWORK INFRASTRUCTURE UPGRADE	1001090100	I/BKBDA1.102	CAPITAL REPLACEMENT RESERVES	1.1.4	1.1.4.5	3 300 000		(50 000)	3 250 000	-	0%	3 250 000
105	5 Corpo	orate Services - ICT	BK	Information Technology	PUBLIC WIFI	1001090100	I/BKBDA1.103	CAPITAL REPLACEMENT RESERVES	1.1.4	1.1.4.5	1 633 000			1 633 000	238 613	15%	1 394 387
τοτα	AL INF	ORMATION, COMMUNICATION AND TE	CHNOLOGY	(							7 317 000	-		7 317 000	663 252	9%	6 653 748
тота	AL CO	RPORATE SERVICES									16 223 900			16 223 900	3 040 048	19%	13 183 852
PROJ	JECTS	UNDER THE RESPONSIBILITY OF THE	E CHIEF FIN/	ANCIAL OFFICER													
106	6 Finar	ncial Services	AD	Municipal Buildings	SCM SECOND FLOOR (INCL FURNITURE AND IT EQUIPMENT)	1003010100	N/ADAMA1.003	BORROWING	2.1.1	2.1.1.7	10 059 200			10 059 200	7 274 936	72%	2 784 264
107	' Finar	ncial Services	AD	Municipal Buildings	SCM SECOND FLOOR (INCL FURNITURE AND IT EQUIPMENT)	1003010100	N/ADBDA1.004	CAPITAL REPLACEMENT RESERVES	2.1.1	2.1.1.7	45 500			45 500	-	0%	45 500
109	Finar	ncial Services	DS	Revenue and Expenditure	REPLACEMENT EQUIPMENT ALL FS SECTIONS	1003030100	N/DSBDA1.111	CAPITAL REPLACEMENT RESERVES	2.1.1	2.1.1.7	186 500			186 500	1 450	1%	185 050
110	) Finar	icial Services	DR	Fin. Management Grant Interns	PROCUREMENT OF SMART TVS FOR BOARDROOMS	1003020100	N/DR13A1.001	GOVERNMENT - NATIONAL	2.1.1	2.1.1.7	62 000			62 000	-	0%	62 000
111	Finar	ncial Services	ВК	Information Technology	FINANCIAL ERP SYSTEM	1007000500	I/BKAMA1.001	BORROWING	2.1.1	2.1.1.7	13 964 000			13 964 000	11 830 404	85%	2 133 596
ΤΟΤΑ	AL CHI	EF FINANCIAL OFFICER									24 317 200	-		24 317 200	19 106 790	79%	5 210 410
PROJ	JECTS	UNDER THE RESPONSIBILITY OF THE	E DEPUTY M	I IUNICIPAL MANAGER: ELECTRICAL AND E	INERGY SOURCES												
ELEC	CTRICA	AL SUPPLY SERVICES															
112	2 Elect	rical and Energy Sources	AL	Electricity Distribution	11kV FORMALHAULT SWITCHING SWITCHGEAR REPLACEMENT	1001010800	I/ALBDA1.113	CAPITAL REPLACEMENT RESERVES	2.1.1	2.1.1.3	5 069 500			5 069 500	3 306 853	65%	1 762 647
113	3 Elect	rical and Energy Sources	AL	Electricity Distribution	132 KV STATION REFURBISHMENT	1001010200	I/ALBDA1.114	CAPITAL REPLACEMENT RESERVES	2.1.1	2.1.1.3	1 000 000			1 000 000	784 294	78%	215 706
115	5 Elect	rical and Energy Sources	AL	Electricity Distribution	132KV OIL FILLED CABLES IN THE SOUTH DUNES BETWEEN HYDRA AND CAPELLA SUBSTATIONS	1001010400	I/ALBDA1.116	CAPITAL REPLACEMENT RESERVES	2.1.1	2.1.1.3	9 187 000			9 187 000	7 402 773	81%	1 784 227
116	6 Elect	rical and Energy Sources	AL	Electricity Distribution	132kV OVERHEAD LINE REFURBISHMENT	1001010400	I/ALBDA1.117	CAPITAL REPLACEMENT RESERVES	2.1.1	2.1.1.3	640 300			640 300	-	0%	640 300
118	B Electi	rical and Energy Sources	AL	Electricity Distribution	AQUADENE DEVELOPMENT	1001010700	I/ALAM26.119	BORROWING	2.1.1	2.1.1.3	494 200			494 200	-	0%	494 200

NO MUNICIPAL CLASSIFICATION	mSCOA FUNCTION (FX) (SAP)		DETAILED PROJECT DESCRIPTION (QUANTITY & LOCATION - OUTPUTS & OUTCOMES)	UM-SAP Commitment Item	UM-SAP PROJECT	FUNDING	IDP Objective	IDP STRATEGY	ADJUSTED 2019/20	SUPPLEMENTS/ (RETURNS)	VIREMENTS	SYSTEM BUDGET	A
119 Electrical and Energy Sources	AL	Electricity Distribution	AQUADENE DEVELOPMENT	1001010700	I/ALBD26.120	CAPITAL REPLACEMENT RESERVES	2.1.1	2.1.1.3	12 214 000		(3 400 000)	8 814 000	
120 Electrical and Energy Sources	AL	Electricity Distribution	AQUADENE DEVELOPMENT	1001010700	I/ALAH26.XXX	INTEGRATED URBAN DEVELOPMENT GRANT	2.1.1	2.1.1.3	-		6 483 000	6 483 000	
121 Electrical and Energy Sources	AL	Electricity Distribution	ELECTRICAL TESTING EQUIPMENT	1003050100	N/ALBDA1.001	CAPITAL REPLACEMENT RESERVES	2.1.1	2.1.1.3	2 700 000			2 700 000	
122 Electrical and Energy Sources	AL	Electricity Distribution	ELECTRIFICATION OF EMPANGENI MEGA HOUSE PROJECT PHASE 1	1001010700	I/ALAHA1.121	INTEGRATED URBAN DEVELOPMENT GRANT	2.1.1	2.1.1.3	6 483 000		(6 483 000)	-	
125 Electrical and Energy Sources	AL	Electricity Distribution	ELECTRIFICATION OF EMPANGENI MEGA HOUSING - PHASE 1	1001010700	I/ALBDA1.123	CAPITAL REPLACEMENT RESERVES	2.1.1	2.1.1.3	9 418 200			9 418 200	
126 Electrical and Energy Sources	AL	Electricity Distribution	ENERGY SAVING INITIATIVE	1001010800	I/ALBDA1.125	CAPITAL REPLACEMENT RESERVES	2.1.1	2.1.1.3	8 675 800			8 675 800	
127 Electrical and Energy Sources	AP	Street Lighting	HIGH MAST LIGHTING INSTALLATION (TRADITIONAL AREAS)	1001010800	I/APBDA1.128	CAPITAL REPLACEMENT RESERVES	2.1.1	2.1.1.3	13 671 100			13 671 100	
129 Electrical and Energy Sources	AQ	Process Control	INSTALLATION OF APN CONNECTIVITY SYSTEM	1007000500	N/AQBDA1.130	CAPITAL REPLACEMENT RESERVES	2.1.1	2.1.1.3	800 000			800 000	
131 Electrical and Energy Sources	AP	Street Lighting	INSTALLATION OF STREETLIGHTING IN VARIOUS AREAS	1001010800	I/APBDA1.132	CAPITAL REPLACEMENT RESERVES	2.1.1	2.1.1.3	500 000			500 000	
133 Electrical and Energy Sources	AQ	Process Control	INSTALLATION OF TELECOMMUNICATION NETWORK FOR ENTIRE COU	1001090100	I/AQBDA1.134	CAPITAL REPLACEMENT RESERVES	2.1.1	2.1.1.3	500 000			500 000	
135 Electrical and Energy Sources	AL	Electricity Distribution	JOHN ROSS/EMPANGENI MAIN ROAD STREETLIGHTING INSTALLATION	1001010800	I/ALBDA1.137	CAPITAL REPLACEMENT RESERVES	2.1.1	2.1.1.3	1 500 000			1 500 000	
138 Electrical and Energy Sources	AI	Marketing and Customer Relations	METERING OF 132KV AND 11KV FEEDERS	1001010200	I/AIBDA1.141	CAPITAL REPLACEMENT RESERVES	2.1.1	2.1.1.3	436 800			436 800	
141 Electrical and Energy Sources	AL	Electricity Distribution	MV ELECTRICAL NETWORK REFUBISHMENT	1001010700	I/ALBDA1.143	CAPITAL REPLACEMENT RESERVES	2.1.1	2.1.1.3	2 600 000			2 600 000	
142 Electrical and Energy Sources	AL	Electricity Distribution	MV ELECTRICAL NETWORK REFUBISHMENT	1001010700	I/ALAMA1.149	BORROWING	2.1.1	2.1.1.3	128 200			128 200	
153 Electrical and Energy Sources	AD	Municipal Buildings	REFURBISHMENT OF INSTALLING COUNTERS OF ELECTRICITY CUSTOMER SERVICES	1003010100	N/ADBDA1.149	CAPITAL REPLACEMENT RESERVES	2.1.1	2.1.1.7	128 200			128 200	
155 Electrical and Energy Sources - Fleet	BF	Fleet Management	REPLACEMENT VEHICLES	1003060100	N/BFBDA1.151	CAPITAL REPLACEMENT RESERVES	2.1.3	2.1.3.1	14 383 000			14 383 000	

ACTUAL YTD AT 31/03/2020	PERCENTAGE SPENT OF ADJUSTED BUDGET	FUNDS AVAILABLE
7 599 289	86%	1 214 711
-	0%	6 483 000
-	0%	2 700 000
-		-
197 061	2%	9 221 140
8 638 199	100%	37 601
10 734 899	79%	2 936 201
-	0%	800 000
-	0%	500 000
-	0%	500 000
1 354 766	90%	145 234
-	0%	436 800
1 949 725	75%	650 275
-	0%	128 200
-	0%	128 200
-	0%	14 383 000

NO		mSCOA FUNCTION (FX) (SAP)	MSCOA SUB-FUNCTION DESCRIPTION	DETAILED PROJECT DESCRIPTION (QUANTITY & LOCATION - OUTPUTS & OUTCOMES)	UM-SAP Commitment Item	UM-SAP PROJECT	FUNDING	IDP Objective	IDP Strategy	ADJUSTED 2019/20	SUPPLEMENTS/ (RETURNS)	VIREMENTS	SYSTEM BUDGET	ACTUAL YTD AT 31/03/2020	PERCENTAGE SPENT OF ADJUSTED BUDGET	FUNDS AVAILABLE
156 E	Electrical and Energy Sources - Fleet	BF	Fleet Management	REPLACEMENT VEHICLES	1003060100	N/BFAMA1.160	BORROWING	2.1.3	2.1.3.1	3 549 700			3 549 700	2 606 352	73%	943 348
157 E	Electrical and Energy Sources - Fleet	BF	Fleet Management	REPLACEMENT OF BMW	1003060100	N/BFAMA1.161	BORROWING	2.1.3	2.1.3.1	528 900			528 900	-	0%	528 900
158 (	Corporate Services - ICT	BK	Information Technology	INTERNAL CCTV CAMERAS - FLEET SECTION	1003050100	I/BKBDA1.009	CAPITAL REPLACEMENT RESERVES	2.1.3	2.1.3.1	-		200 000	200 000	-	0%	200 000
159 E	Electrical and Energy Sources	AI	Marketing and Customer Relations	TOOLS FOR CUSTOMER SERVICES AND PLANNING	1003050100	N/AIBDA1.153	CAPITAL REPLACEMENT RESERVES	2.1.1	2.1.1.3	36 200			36 200	-	0%	36 200
160 E	Electrical and Energy Sources - Fleet	BF	Fleet Management	TOOLS FOR FLEET MANAGEMENT	1003050100	N/BFBDA1.154	CAPITAL REPLACEMENT RESERVES	2.1.3	2.1.3.1	1 500 000		(200 000)	1 300 000	-	0%	1 300 000
TOTAL	ELECTRICAL SUPPLY SERVICES									96 144 100		(3 400 000)	92 744 100	44 574 210	48%	48 169 890
PROJE	CTS UNDER THE RESPONSIBILITY OF THE	DEPUTY M	UNICIPAL MANAGER: INFRASTRUCTURE	SERVICES												
ENGIN	EERING SUPPORT SERVICES															
161 <mark> </mark>	nfrastructure Services - Engineering Support Services	AD	Municipal Buildings	AIR CONDITIONERS FOR ENGINEERING SUPPORT SERVICES	1003010100	N/ADBDA1.155	CAPITAL REPLACEMENT RESERVES	2.1.1	2.1.1.7	70 000			70 000	-	0%	70 000
162 <mark> </mark>	nfrastructure Services - Engineering Support Services	ВК	Information Technology	ASSET MANAGEMENT SOFTWARE	1007000500	N/BKBDA1.001	CAPITAL REPLACEMENT RESERVES	2.1.1	2.1.1.5	7 375 100			7 375 100	-	0%	7 375 100
164	nfrastructure Services - Engineering Support Services	со	Roads - Rural Roads	ROADS PROJECTS - PHASE 3 KWAKHOZA	1001020100	I/COAHA1.156	INTEGRATED URBAN DEVELOPMENT GRANT	2.1.1	2.1.1.5	19 625 000			19 625 000	16 056 206	82%	3 568 794
167 g	nfrastructure Services - Engineering Support Services	DI	Sewerage - Sewerage Network	RURAL SANITATION	1001050200	I/DIAHA1.157	INTEGRATED URBAN DEVELOPMENT GRANT	2.1.1	2.1.1.2	5 129 400			5 129 400	2 084 807	41%	3 044 593
168 <mark> </mark>	nfrastructure Services - Engineering Support Services	DI	Sewerage - Sewerage Network	EMPANGENI OUTFALL SEWER	1001050400	I/DIAHA1.158	INTEGRATED URBAN DEVELOPMENT GRANT	2.1.1	2.1.1.2	21 000 000			21 000 000	26 081 108	124%	(5 081 108)
169 <mark> </mark>	nfrastructure Services - Engineering Support Services	DI	Sewerage - Sewerage Network	MZINGAZI SEWER	1001050400	I/DIAHA1.159	INTEGRATED URBAN DEVELOPMENT GRANT	2.1.1	2.1.1.2	15 905 800		(4 000 000)	11 905 800	8 958 194	75%	2 947 606
	nfrastructure Services - Engineering Support Services	DI	Sewerage - Sewerage Network	MANDLANZINI AGRI VILLAGE SEWER	1001050400	I/DIAHA1.160	INTEGRATED URBAN DEVELOPMENT GRANT	2.1.1	2.1.1.2	14 905 800			14 905 800	5 700 357	38%	9 205 443
168	nfrastructure Services - Engineering Support Services	DM	Water Distribution - Rural Water	RURAL/SEMI-URBAN AREAS	1001030700	I/DMAHA1.158	INTEGRATED URBAN DEVELOPMENT GRANT	2.1.1	2.1.1.1	16 940 000		4 000 000	20 940 000	17 138 639	82%	3 801 361
TOTAL	ENGINEERING SUPPORT SERVICES									100 951 100			100 951 100	76 019 311	75%	24 931 789
	PORT, ROADS AND STORMWATER															<u> </u>
169 <mark> </mark>	nfrastructure Services - Transport, Roads and Stormwater	BF	Fleet Management	3 x 10 TON TIPPER TRUCK	1003050100	N/BFBDA1.159	CAPITAL REPLACEMENT RESERVES	2.1.3	2.1.3.1	1 200 000			1 200 000	-	0%	1 200 000

NO	MUNICIPAL CLASSIFICATION	mSCOA FUNCTION (FX) (SAP)	MSCOA SUB-FUNCTION DESCRIPTION	DETAILED PROJECT DESCRIPTION (QUANTITY & LOCATION - OUTPUTS & OUTCOMES)	UM-SAP Commitment Item	UM-SAP PROJECT	FUNDING	IDP Objective	IDP STRATEGY	ADJUSTED 2019/20	SUPPLEMENTS/ (RETURNS)	VIREMENTS	SYSTEM BUDGET	ACTUAL YTD AT 31/03/2020	PERCENTAGE SPENT OF ADJUSTED BUDGET	FUNDS AVAILABLE
17	Infrastructure Services - Transport, Roads and Stormwater	CN	Roads - Urban Roads	ANNUAL KERB REPLACEMENT CONTRACT	1001020200	I/CNBDA1.161	CAPITAL REPLACEMENT RESERVES	2.1.1	2.1.1.5	730 000			730 000	13 144	2%	716 856
17	Infrastructure Services - Transport, Roads and Stormwater	CN	Roads - Urban Roads	ANNUAL WALKWAY REHABILATION	1001020200	I/CNBDA1.162	CAPITAL REPLACEMENT RESERVES	2.1.1	2.1.1.5	923 900			923 900	586 262	63%	337 638
17:	Infrastructure Services - Transport, Roads and Stormwater	CN	Roads - Urban Roads	AQUADENE BULK SERVICES (ROADS & STORMWATER)	1001020100	I/CNBDA1.163	CAPITAL REPLACEMENT RESERVES	2.1.1	2.1.1.5	14 185 600			14 185 600	12 201 056	86%	1 984 544
174	Infrastructure Services - Transport, Roads and Stormwater	CN	Roads - Urban Roads	ARTERIAL FRAMEWORK PLAN RENEWAL	1001020100	I/CNBDA1.165	CAPITAL REPLACEMENT RESERVES	2.1.1	2.1.1.5	300 000			300 000	-	0%	300 000
17	Infrastructure Services - Transport, Roads and Stormwater	CN	Roads - Urban Roads	BUS SHELTERS & LAYBYES - ALL AREAS	1001020200	I/CNBDA1.166	CAPITAL REPLACEMENT RESERVES	2.1.1	2.1.1.5	660 500			660 500	-	0%	660 500
17	Infrastructure Services - Transport, Roads and Stormwater	CN	Roads - Urban Roads	COASTAL EROSION PROTECTION	1001080100	I/CNBDA1.167	CAPITAL REPLACEMENT RESERVES	2.1.1	2.1.1.6	400 000			400 000	-	0%	400 000
17	Infrastructure Services - Transport, Roads and Stormwater	CN	Roads - Urban Roads	EMPANGENI "A" TAXI RANK	1002012100	N/CNBD05.169	CAPITAL REPLACEMENT RESERVES	2.1.1	2.1.1.5	368 800			368 800	-	0%	368 800
17	Infrastructure Services - Transport, Roads and Stormwater	CN	Roads - Urban Roads	ESIKHALENI INTERSECTION	1001020100	I/CNBDA1.170	CAPITAL REPLACEMENT RESERVES	2.1.1	2.1.1.5	37 544 900			37 544 900	34 858 212	93%	2 686 688
17	Infrastructure Services - Transport, Roads and Stormwater	CN	Roads - Urban Roads	ESIKHALENI INTERSECTION	1001020100	I/CNAMA1.182	BORROWING	2.1.1	2.1.1.5	538 500			538 500	-	0%	538 500
18	Infrastructure Services - Transport, Roads and Stormwater	CN	Roads - Urban Roads	CONSTRUCTION OF STEEL BRIDGE	1001020200	I/CNAM02.001	BORROWING	3.1.2	3.1.2.1	3 000 000			3 000 000	-	0%	3 000 000
18	Infrastructure Services - Transport, Roads and Stormwater	CN	Roads - Urban Roads	MZINGAZI/TUZI GAZI STEEL BRIDGE	1001020200	I/CNBDA1.171	CAPITAL REPLACEMENT RESERVES	2.1.1	2.1.1.5	1 614 000			1 614 000	-	0%	1 614 000
18	Infrastructure Services - Transport, Roads and Stormwater	CN	Roads - Urban Roads	PEDESTRIAN BRIDGES	1001020200	I/CNBDA1.173	CAPITAL REPLACEMENT RESERVES	2.1.1	2.1.1.5	4 416 900			4 416 900	2 163 735	49%	2 253 165
18	Infrastructure Services - Transport, Roads and Stormwater	CN	Roads - Urban Roads	ROADS RESEALING	1001020100	I/CNBDA1.175	CAPITAL REPLACEMENT RESERVES	2.1.1	2.1.1.5	9 943 000			9 943 000	2 163 017	22%	7 779 983
18	Infrastructure Services - Transport, Roads and Stormwater	CN	Roads - Urban Roads	ROADS RESEALING	1001020100	I/CNAM02.002	BORROWING	2.1.1	2.1.1.5	57 600			57 600	-	0%	57 600
18	Infrastructure Services - Transport, Roads and Stormwater	CN	Roads - Urban Roads	UPGRADE ROADS - EMPANGENI & AQUADENE	1001020100	I/CNBDA1.186	CAPITAL REPLACEMENT RESERVES	2.1.1	2.1.1.5	6 657 800			6 657 800	-	0%	6 657 800
18	Infrastructure Services - Transport, Roads and Stormwater	CN	Roads - Urban Roads	SUSTAINABLE RURAL ROADS	1001020100	I/CNBDA1.177	CAPITAL REPLACEMENT RESERVES	2.1.1	2.1.1.5	7 500 000			7 500 000	446 994	6%	7 053 006
19	Infrastructure Services - Transport, Roads and Stormwater	CN	Roads - Urban Roads	TRAFFIC CALMING	1001020200	I/CNBDA1.179	CAPITAL REPLACEMENT RESERVES	2.1.1	2.1.1.5	735 800			735 800	-	0%	735 800

NO		mSCOA FUNCTION (FX) (SAP)		DETAILED PROJECT DESCRIPTION (QUANTITY & LOCATION - OUTPUTS & OUTCOMES)	UM-SAP Commitment Item	UM-SAP PROJECT	FUNDING	IDP OBJECTIVE	IDP Strategy	ADJUSTED 2019/20	SUPPLEMENTS/ (RETURNS)	VIREMENTS	SYSTEM BUDGET	ACTUAL YTD AT 31/03/2020	PERCENTAGE SPENT OF ADJUSTED BUDGET	FUNDS AVAILABLE
192 Infrastro 192 Stormw	u <del>cture Services Transport, Roads and .</del> rater	CN	Roads - Urban Roads	UPGRADE & NEW BULK SERVICES MEGA HOUSING	1001020100	I/CNBDA1.180	CAPITAL REPLACEMENT RESERVES	2.1.1	2.1.1.5	4 000 000			4 000 000	709 613	18%	3 290 387
194 Infrastru Stormw	ucture Services - Transport, Roads and vater	CN	Roads - Urban Roads	UPGRADE & SIGNALISE OF INTERSECTION WITHIN THE CITY OF UMHLATHUZE KNORHAAN BAAI AND ANGLERS ROD	1001020100	I/CNBD01.182	CAPITAL REPLACEMENT RESERVES	2.1.1	2.1.1.5	3 400 000			3 400 000	2 782 483	82%	617 517
195 Infrastru Stormw	ucture Services - Transport, Roads and ater	CN	Roads - Urban Roads	FURNITURE - ROADS SECTION	1003030100	N/CNBDA1.185	CAPITAL REPLACEMENT RESERVES	2.1.1	2.1.1.5	50 000			50 000	49 095	98%	905
196 Infrastru Stormw	ucture Services - Transport, Roads and vater	CN	Roads - Urban Roads	UPGRADE & SIGNALISE OF INTERSECTION WITHIN THE CITY OF UMHLATHUZE KNORHAAN BAAI AND ANGLERS ROD	1001020100	I/CNAM01.001	BORROWING	2.1.1	2.1.1.5	2 100 000			2 100 000	-	0%	2 100 000
197 Infrastru Stormw	ucture Services - Transport, Roads and vater	DU	Environmental Protection - Coastal Protection	DETAIL DESIGN OF ALKANTSTRAND STAIRCASE	1001080200	I/DUBDA1.001	CAPITAL REPLACEMENT RESERVES	2.1.1	2.1.1.5	1 675 000			1 675 000	-	0%	1 675 000
198 Infrastri Stormw	ucture Services - Transport, Roads and rater	CN	Roads - Urban Roads	DESIGN AND CONSTRUCTION OF CENTRAL INDUSTRIAL AREA LINK ROAD	1001020100	I/CNAH02.002	INTEGRATED URBAN DEVELOPMENT GRANT	2.1.1	2.1.1.5	-		30 000 000	30 000 000	-	0%	30 000 000
200 Infrastri Stormw	ucture Services - Transport, Roads and ater	AD	Municipal Buildings	UPGRADE AND RENOVATION TO ROADS AND STORM WATER DEPOTS	1003010100	N/ADBDA1.183	CAPITAL REPLACEMENT RESERVES	2.1.1	2.1.1.7	150 000			150 000	-	0%	150 000
201 Infrastru Stormw	ucture Services - Transport, Roads and later	CN	Roads - Urban Roads	WALKWAYS	1001020200	I/CNBDA1.184	CAPITAL REPLACEMENT RESERVES	2.1.1	2.1.1.5	1 129 700			1 129 700	843 282	75%	286 418
TOTAL TRAN	ISPORT, ROADS AND STORMWATER									103 282 000		30 000 000	133 282 000	56 816 892	43%	76 465 108
WATER AND	SANITATION															
202 Infrastru Service	ucture Services - Water and Sanitation Is	AD	Municipal Buildings	RENOVATE AND UPGRADE OFFICES FOR ALL DEPOTS:NORTH,SOUTH, WEST, MECHANICAL	1003010100	N/ADBD02.185	CAPITAL REPLACEMENT RESERVES	2.1.1	2.1.1.7	1 500 000			1 500 000	942 355	63%	557 645
203 Infrastru Service	ucture Services - Water and Sanitation s	AD	Municipal Buildings	AIRCONDITIONER - WATER AND SANITATION SERVICES	1003010100	N/ADBDA1.186	CAPITAL REPLACEMENT RESERVES	2.1.1	2.1.1.7	100 000			100 000	-	0%	100 000
206 Infrastru Service	ucture Services - Water and Sanitation s	BF	Fleet Management	13 X DOUBLE CAB 4 X 4 FOR S78 PROCESS	1003060100	N/BFBDA1.163	CAPITAL REPLACEMENT RESERVES	2.1.3	2.1.3.1	6 500 000			6 500 000	-		6 500 000
208 Infrastru Service	ucture Services - Water and Sanitation s	BK	Information Technology	MOBILE GIS DATABASE ENHANCEMENTS AND CAPTURING	1003050100	N/BKBDA1.195	CAPITAL REPLACEMENT RESERVES	1.1.4	1.1.4.5	400 000			400 000	3	0%	399 997
212 Infrastru Service	ucture Services - Water and Sanitation s	DH	Sewerage - Pumpstations	REPLACEMENT OF PUMPS	1001050100	I/DHBD02.199	CAPITAL REPLACEMENT RESERVES	2.1.1	2.1.1.2	2 000 000			2 000 000	-	0%	2 000 000
219 Infrastru Service	ucture Services - Water and Sanitation s	DI	Sewerage - Sewerage Network	VELDENVLEI PUMP STATION (GENERATOR)	1001050100	I/DIBD02.206	CAPITAL REPLACEMENT RESERVES	2.1.1	2.1.1.2	1 327 000			1 327 000	-	0%	1 327 000
220 Infrastru Service	ucture Services - Water and Sanitation s	DO	Sewerage - Sewerage Network	eMPEMBENI RESERVOIR	1001030300	I/DOBD13.254	CAPITAL REPLACEMENT RESERVES	2.1.1	2.1.1.2	1 000 000			1 000 000	431 700	43%	568 300
222 Infrastru Service	ucture Services - Water and Sanitation Is	DI	Sewerage - Sewerage Network	UPGRADE - VULINDLELA SEWER PIPELINE	1001050200	I/DIBD30.208	CAPITAL REPLACEMENT RESERVES	2.1.1	2.1.1.2	6 300 000			6 300 000	224 678	4%	6 075 322
226 Infrastru Service	ucture Services - Water and Sanitation s	DI	Sewerage - Sewerage Network	JOHN ROSS MACERATOR UPGRADE OF WASTE WATER WORKS IN ELECTRICAL INFRASTRUCTURE	1001050300	I/DIBDA1.212	CAPITAL REPLACEMENT RESERVES	2.1.1	2.1.1.2	700 000			700 000	-	0%	700 000
227 Infrastru Service	ucture Services - Water and Sanitation s	DI	Sewerage - Sewerage Network	NSELENI UPGRADE OF WASTE WATER WORKS IN ELECTRICAL INFRASTRUCTURE	1001050300	I/DIBDA1.213	CAPITAL REPLACEMENT RESERVES	2.1.1	2.1.1.2	1 200 000			1 200 000	-	0%	1 200 000
229 Infrastru Service	ucture Services - Water and Sanitation s	DI	Sewerage - Sewerage Network	ARBORETUM UPGRADE OF WASTE WATER WORKS IN ELECTRICAL INFRASTRUCTURE	1001050300	I/DIBDA1.215	CAPITAL REPLACEMENT RESERVES	2.1.1	2.1.1.2	2 600 000			2 600 000	-	0%	2 600 000
231 Infrastru Service	ucture Services - Water and Sanitation s	DL	Water Treatment-Scientific Services	WATER QUALITY EQUIPMENT	1007000500	N/DLBDA1.218	CAPITAL REPLACEMENT RESERVES	2.1.1	2.1.1.7	800 000			800 000	-	0%	800 000
232 Infrastru Service	ucture Services - Water and Sanitation s	DI	Sewerage - Sewerage Network	FURNITURE FOR WATER AND SANITATION SECTION	1003030100	N/DIBDA1.256	CAPITAL REPLACEMENT RESERVES	2.1.1	2.1.1.7	200 000			200 000	-	0%	200 000

NO	MUNICIPAL CLASSIFICATION	mSCOA FUNCTION (FX) (SAP)	MSCOA SUB-FUNCTION DESCRIPTION	DETAILED PROJECT DESCRIPTION (QUANTITY & LOCATION - OUTPUTS & OUTCOMES)	UM-SAP Commitment Item	UM-SAP PROJECT	FUNDING	IDP OBJECTIVE	IDP STRATEGY	ADJUSTED 2019/20	SUPPLEMENTS/ (RETURNS)	VIREMENTS	SYSTEM BUDGET	ACTUAL YTD AT 31/03/2020	PERCENTAGE SPENT OF ADJUSTED BUDGET	FUNDS AVAILABLE
23	Infrastructure Services - Water and Sanitation Services	DL	Water Treatment-Scientific Services	LABORATORY EQUIPMENT	1001030700	N/DLBDA1.220	CAPITAL REPLACEMENT RESERVES	2.1.1	2.1.1.7	5 000 000			5 000 000	-	0%	5 000 000
23	Infrastructure Services - Water and Sanitation Services	DM	Water Distribution - Rural Water	CONSTRUCTION BULK PIPE VULINDLELA	1001030700	I/DMBD10.001	CAPITAL REPLACEMENT RESERVES	2.1.1	2.1.1.7	8 173 000			8 173 000	2 713 221	33%	5 459 779
23	Infrastructure Services - Water and Sanitation Services	DM	Water Distribution - Rural Water	WATER BULK PIPELEINE WARD 13	1001030700	I/DMBD13.001	CAPITAL REPLACEMENT RESERVES	2.1.1	2.1.1.7	2 770 000			2 770 000	2 078 629	75%	691 371
23	Infrastructure Services - Water and Sanitation Services	DM	Water Distribution - Rural Water	NEW WATER METERS (RURAL) - KWA-DUBE TRADITIONAL AREAS	1001080200	I/DMBDA1.221	CAPITAL REPLACEMENT RESERVES	2.1.1	2.1.1.1	1 000 000			1 000 000	988 538	99%	11 462
23	Infrastructure Services - Water and Sanitation Services	DN	Water Distribution - Urban Water	WATER LOSS AND DROUGHT RELIEF PROJECT	1001030700	I/DNBD02.223	CAPITAL REPLACEMENT RESERVES	2.1.1	2.1.1.1	500 000			500 000	856 941	171%	(356 941)
24	Infrastructure Services - Water and Sanitation Services	DN	Water Distribution - Urban Water	UPGRADING OF VALVES IN BIRDSWOOD	1001030700	I/DNBD02.224	CAPITAL REPLACEMENT RESERVES	2.1.1	2.1.1.1	700 000			700 000	-	0%	700 000
24	Infrastructure Services - Water and Sanitation Services	DN	Water Distribution - Urban Water	UPGRADING OF VALVES IN ESIKHALENI	1001030700	I/DNBDA1.226	CAPITAL REPLACEMENT RESERVES	2.1.1	2.1.1.1	1 000 000			1 000 000	-	0%	1 000 000
24	Infrastructure Services - Water and Sanitation Services	DN	Water Distribution - Urban Water	UPGRADING OF VALVES IN RICHARDS BAY	1001030700	I/DNBDA1.228	CAPITAL REPLACEMENT RESERVES	2.1.1	2.1.1.1	1 000 000			1 000 000	-	0%	1 000 000
24	Infrastructure Services - Water and Sanitation Services	DN	Water Distribution - Urban Water	MANDLANZINI UPGRADE OF WATER WORKS IN ELECTRICAL INFRASTRUCTURE	1001030700	I/DNBDA1.231	CAPITAL REPLACEMENT RESERVES	2.1.1	2.1.1.1	1 386 200			1 386 200	-	0%	1 386 200
24	Infrastructure Services - Water and Sanitation Services	DN	Water Distribution - Urban Water	EMPANGENI PIPE REPLACEMENT	1001030700	I/DNBDA1.002	CAPITAL REPLACEMENT RESERVES	2.1.1	2.1.1.1	5 013 800			5 013 800	8 238 583	164%	(3 224 783)
25	Infrastructure Services - Water and Sanitation Services	DN	Water Distribution - Urban Water	MZINGAZI UPGRADE OF WATER WORKS IN ELECTRICAL INFRASTRUCTURE	1001030700	I/DNBDA1.234	CAPITAL REPLACEMENT RESERVES	2.1.1	2.1.1.1	2 030 000			2 030 000	(0)	0%	2 030 000
25	Infrastructure Services - Water and Sanitation Services	DN	Water Distribution - Urban Water	200 STATIC TANKS	1001030700	I/DNBD02.235	CAPITAL REPLACEMENT RESERVES	2.1.1	2.1.1.1	500 000			500 000	-	0%	500 000
25	Infrastructure Services - Water and Sanitation Services	DN	Water Distribution - Urban Water	NTAMBANANA WATER RETICULATION	1001030700	I/DNBDA1.238	CAPITAL REPLACEMENT RESERVES	2.1.1	2.1.1.1	62 000 000			62 000 000	8 407 020	14%	53 592 980
25	Infrastructure Services - Water and Sanitation Services	DN	Water Distribution - Urban Water	NSELENI PIPE REPLACEMENT (WSIG) (PHASE II)	1001030700	I/DNAOA1.239	GOVERNMENT - NATIONAL	2.1.1	2.1.1.1	8 000 000			8 000 000	836 070	10%	7 163 930
25	Infrastructure Services - Water and Sanitation Services	DN	Water Distribution - Urban Water	REDUCTION OF NON-REVENUE (WSIG)	1001030700	I/DNAOA1.240	GOVERNMENT - NATIONAL	2.1.1	2.1.1.1	10 000 000			10 000 000	8 139 170	81%	1 860 830
25	Infrastructure Services - Water and Sanitation Services	DN	Water Distribution - Urban Water	MEERENSEEPIPE REPLACEMENT (WSIG) (PHASE I)	1001030700	I/DNAO02.241	GOVERNMENT - NATIONAL	2.1.1	2.1.1.1	12 000 000			12 000 000	-	0%	12 000 000
25	Infrastructure Services - Water and Sanitation Services	DN	Water Distribution - Urban Water	VELDENVLEI PIPE REPLACEMENT (WSIG) (PHASE I)	1001030700	I/DNAO02.242	GOVERNMENT - NATIONAL	2.1.1	2.1.1.1	10 000 000			10 000 000	-	0%	10 000 000
26	Infrastructure Services - Water and Sanitation Services	DN	Water Distribution - Urban Water	PACKAGE PLANT	1001030700	I/DNBDA1.003	CAPITAL REPLACEMENT RESERVES	2.1.1	2.1.1.1	5 000 000			5 000 000	4 999 693	100%	307
27	Infrastructure Services - Water and Sanitation Services	DO	Water Distribution - Water Demand Management	BULK MASTER PLAN - SEWER	1001030600	I/DOBD02.252	CAPITAL REPLACEMENT RESERVES	2.1.1	2.1.1.1	1 000 000			1 000 000	-	0%	1 000 000
27	Infrastructure Services - Water and Sanitation Services	DO	Water Distribution - Water Demand Management	NEW WATER METERS	1001030800	I/DOBD02.253	CAPITAL REPLACEMENT RESERVES	2.1.1	2.1.1.1	4 000 000			4 000 000	6 246 885	156%	(2 246 885)
тот	L WATER AND SANITATION									165 700 000			165 700 000	45 103 484	27%	120 596 516
тот	L INFRASTRUCTURE SERVICES									369 933 100		30 000 000	399 933 100	177 939 688	44%	221 993 412
OFF	CE OF THE MUNICIPAL MANAGER															

81																
NO		mSCOA FUNCTION (FX) (SAP)	MSCOA SUB-FUNCTION DESCRIPTION	DETAILED PROJECT DESCRIPTION (QUANTITY & LOCATION - OUTPUTS & OUTCOMES)	UM-SAP Commitment Item	UM-SAP PROJECT	FUNDING	IDP Objective	IDP STRATEGY	ADJUSTED 2019/20	SUPPLEMENTS/ (RETURNS)	VIREMENTS		ACTUAL YTD AT 31/03/2020	PERCENTAGE SPENT OF ADJUSTED BUDGET	FUNDS AVAILABLE
273	Office of the Municipal Manager		Municipal Manager	FURNITURE - OFFICE OF MUNICIPAL MANAGER			CAPITAL REPLACEMENT RESERVES	2.1.1	2.1.1.7				-	-		-
тот	L OFFICE OF THE MUNICIPAL MANAGER									-	-	-	-	-		-
тот	I AL CAPITAL BUDGET									622 906 000	5 240 800	-	628 146 800	268 948 047	43%	359 198 753

82								
NO	MUNICIPAL CLASSIFICATION	mSCOA FUNCTION (FX) (SAP)	MSCOA SUB-FUNCTION DESCRIPTION	DETAILED PROJECT DESCRIPTION (QUANTITY & LOCATION - OUTPUTS & OUTCOMES)	UM-SAP Commitment Item	UM-SAP PROJECT	FUNDING	QUARTER 3 PROJECT PROGRESS/STATUS
PRO.	IECTS UNDER THE RESPONSIBILITY OF THE	DEPUTY M	UNICIPAL MANAGER: CITY DEVELOPMEN	T				
1	City Development	AD	Municipal Buildings	DESIGN AND CONSTRUCTION OF SMME RETAIL PARKS (ESIKHALENI) - PHASE 1	1002010100	N/ADBD21.001	CAPITAL REPLACEMENT RESERVES	The consultants are currently awaiting the appointment of the contractor to execute the works BEC RPT 165910 submitted on the 7th of February 2019. Report was referred back due to insufficient funds, user-department to identify additional funds before the report can be further considered. The project is also not budgeted for 2020/2021 and 2021/2022 as it progress over these financial years.
2	City Development	AD	Municipal Buildings	SUPPLY AND INSTALLATION OF ROLLERS DOORS	1003010100	N/ADBDA1.002	CAPITAL REPLACEMENT RESERVES	Quotations received were over the budgeted amount. SCM advised that they would re-advertise.
3	City Development	AD	Municipal Buildings	MUNICIPAL HOUSING	1003040100	N/ADAMA1.001	BORROWING	96% Completed, The contractor has not shown progress on site and has been notified of the default with an intent to terminate letter submitted to the Legal Department on 1 November 2019 DMS 1379950 as they have not submitted an extension of time claim from the previous approved practical completion of 15 July 2019.
4	City Development	BK	Information Technology	IT EQUIPMENT : BACKUP BATTERY	1003050100	N/BKBDA1.004	CAPITAL REPLACEMENT RESERVES	Not procuring UPS for individual offices (or per user), generators to be procured and deployed for all offices.
6	City Development	BK	Information Technology	PERMIT CARD PRINTER	1003050100	N/BKBDA1.006	CAPITAL REPLACEMENT RESERVES	REQ 15010 15/01/2020 Smart card printer & accessories. REQ 15215 17/01/2020 Laptop etc. REQ 19100 02/03/2020 Laptop etc.
7	City Development	BT	Housing	ROOF REPLACEMENT - ESIKHALENI FLATS	1003040200	N/BTAM17.001	BORROWING	Letter of intention to appointment has been prepared but not mailed due adhering to the COVID-19 Lockdown Regulations,
8	City Development	СР	Taxi Ranks	NSELENI TAXI RANK	1002012100	N/CPAMA1.001	BORROWING	Project is 82% completed.All works have been stopped and site closed down as a results of nationwide lockdown which is due to COVID 19.
9	City Development	СР	Taxi Ranks	NSELENI TAXI RANK	1002012100	N/CPBDA1.001	CAPITAL REPLACEMENT RESERVES	Project is 82% completed.All works have been stopped and site closed down as a results of nationwide lockdown which is due to COVID 19.
10	City Development	DI	Sewerage - Sewerage Network	DUMISANI MAKHAYE VILLAGE BULK SERVICES (SANITATION)	1001050200	I/DIAMA1.001	BORROWING	Project is 70% Complete and contractor has not returned on site since leaving site on the 24th of April 2019.
11	City Development	DN	Water Distribution - Urban Water	EMPANGENI MEGA HOUSING BULK SERVICES (WATER)	1001030600	I/DNBDA1.001	CAPITAL REPLACEMENT RESERVES	91 % Completed. The contractor has left site and council is currently exploring options to complete the remaining 9% of the work.
12	City Development	DI	Sewerage - Sewerage Network	AQUADENE BULK SERVICES (SANITATION)	1001050200	I/DIBD04.001	CAPITAL REPLACEMENT RESERVES	Project is 98% completed. Contractor to return to site to complete the remaining 2% of the work.
13	City Development	сс	Economic Development/Planning	CONSTRUCTION OF MARKET STALLS (NSELENI, MADLANKALA & EMPANGENI)	1002011800	N/CCBDA1.001	CAPITAL REPLACEMENT RESERVES	Phase A – Status Quo Report: completed and accepted by the User Department. DMS 1377459. Phase B – Feasibility and Concept Masterplan (Including design interventions and cost estimates for the Empangeni CBD informal traders): completed and accepted by the User Department. DMS 1389707. Phase C – Project Implementation and Traffic Impact Assessment: BAC report to be prepared as the consultants could only price for Phase A and B as per SLA DMS 1366286 where phase C would be priced as pro-rata the estimated construction costs of the different phases.
14	City Development	СС	Economic Development/Planning	ALKANDSTRAND DETAILED PLANNING & DESIGN	1001080200	N/CCBDA1.002	CAPITAL REPLACEMENT RESERVES	Tender 8/2/1/UMH 548_18/19. Pre-evaluation has been done and the Bid Evaluation report has been prepared and only needs comment from SCM to go to the BEC agenda. A validity extension was executed before the lock down commenced.
15	City Development	сс	Economic Development/Planning	FURNITURE CITY DEVELOPMENT	1003030100	N/CCBDA1.003	CAPITAL REPLACEMENT RESERVES	Shopping carts 10019539 were approved and awaiting delivery.

NO	MUNICIPAL CLASSIFICATION	mSCOA FUNCTION (FX) (SAP)	MSCOA SUB-FUNCTION DESCRIPTION	DETAILED PROJECT DESCRIPTION (QUANTITY & LOCATION - OUTPUTS & OUTCOMES)	UM-SAP Commitment Item	um-sap Project	FUNDING	QUARTER 3 PROJECT PROGRESS/STATUS
								Tender 8/2/1/UMH605_19/20 advertised on 16 January 2020 for
1	City Development	CC	Economic Development/Planning	DESIGN AND CONSTRUCTION OF CENTRAL INDUSTRIAL AREA LINK ROAD	1001020100	I/CCAHA1.013	INTEGRATED URBAN DEVELOPMENT GRANT	construction of Phase 1 of CIA link road and closed on 21 February 2020. Pre-evaluation has been completed during March 2020 and the report to the BEC to be submitted. Grant has been re-prioritised for COVID-19 essentials.
1.	City Development	СС	Economic Development/Planning	ALKANDSTRAND DETAILED PLANNING & DESIGN	1001080200	N/CCAHA1.009	INTEGRATED URBAN DEVELOPMENT GRANT	Tender 8/2/1/UMH 548_18/19. Pre-evaluation has been done and the Bid Evaluation report has been prepared and only needs comment from SCM to go to the BEC agenda. A validity extension was executed before the lock down commenced. Grant has been re-prioritised for COVID-19 essentials.
1;	City Development	сс	Economic Development/Planning	WATER FRONT DETAILED TOWN PLANNING DESIGN	1001080200	N/CCAHA1.010	INTEGRATED URBAN DEVELOPMENT GRANT	Tender 8/2/1/UMH 548_18/19. Pre-evaluation has been done and the Bid Evaluation report has been prepared and only needs comment from SCM to go to the BEC agenda. A validity extension was executed before the lock down commenced. Grant has been re-prioritised for COVID-19 essentials.
1:	City Development	20	Economic Development/Planning	EMPANGENI BUSINESS HUB	1003010100	N/CCAHA1.011	INTEGRATED URBAN DEVELOPMENT GRANT	Phase A – Status Quo Report: completed and accepted by the User Department. DMS 1377459. Phase B – Feasibility and Concept Masterplan (Including design interventions and cost estimates for the Empangeni CBD informal traders): completed and accepted by the User Department. DMS 1389707. Phase C – Project Implementation and Traffic Impact Assessment: BAC report to be prepared as the consultants could only price for Phase A and B as per SLA DMS 1366286 where phase C would be priced as pro-rata the estimated construction costs of the different phases.
21	City Development	сс	Economic Development/Planning	RURAL FRAMEWORK PLAN FOR MATSHANA	1001020100	I/CCAHA1.012	INTEGRATED URBAN DEVELOPMENT GRANT	No appointment yet. Delays in finalizing Phase 3: Hluma Rural Framework Plan has delayed the commencement of Phase 4: Matshana Rural Framework Plan. Grant has been re-prioritised for COVID-19 essentials.
тот	AL CITY DEVELOPMENT							
PRO	JECTS UNDER THE RESPONSIBILITY OF THE	E DEPUTY M	UNICIPAL MANAGER: COMMUNITY SERVI	CES				
PUB	LIC HEALTH AND EMERGENCY SERVICES							
2	Community Services - Health and Public Safety		Fire Fighting and Protection	FIRE STATION :UPGRADING AND TILING OF CONTROL ROOM			CAPITAL REPLACEMENT RESERVES	No comments required
2	Community Services - Health and Public Safety	AD	Municipal Buildings	DISASTER MANAGEMENT RENOVATIONS TO BUILDINGS	1003010100	N/ADBDA1.017	CAPITAL REPLACEMENT RESERVES	Tender 8/2/1/UMH614-19/20 was advertised propr to national lockdown and was advertised to close at 12h00 on 2 April 2020. Validity period of tender extended to June 2020
2	Community Services - Health and Public Safety	ВК	Information Technology	DISASTER MANAGEMENT BUILDING COMMUNICATION SYSTEM	1007000500	N/BKBDA1.018	CAPITAL REPLACEMENT RESERVES	Project commenced during the 3rd quarter and expected completion during the 4th Quarter. Progress delayed due to National Lockdown
24	Community Services - Health and Public Safety	AH	Disaster Managementt	DISASTER MANAGEMENT BUILDING FURNITURE	1003030100	N/AHBDA1.019	CAPITAL REPLACEMENT RESERVES	Tender 8/2/1/UMH629-19/20 was advertised for the Supply of furniture prior to national lockdown with the closing date at 12h00 on 2 April 2020. Validity period of tender extended to June 2020
2	, Community Services - Health and Public Safety	ВІ	Occupational Clinic	OCCUPATIONAL HEALTH CLINIC	1003010100	N/BIBDA1.001	CAPITAL REPLACEMENT RESERVES	Project is completed. Final payment invoice exceeds available funding. Additional funding to be redirected to this project to enable final payment.
28	Community Services - Health and Public Safety	BI	Occupational Clinic	OCCUPATIONAL HEALTH CLINIC	1003010100	N/BIAMA1.001	BORROWING	Project is completed. Final payment invoice exceeds available funding. Additional funding to be redirected to this project to enable final payment.
3	Community Services - Health and Public Safety	DC	Solid Waste Removal	UPGRADE ENSELENI AND MZINGAZI MATERIAL RECOVERY CENTRES	1001060200	I/DCBDA1.036	CAPITAL REPLACEMENT RESERVES	The design for both project has been completed and tender documents are ready for submission to Bid specification immediately after national lockdown.
3	Community Services - Health and Public Safety	DC	Solid Waste Removal	SKIPS	1003050100	N/DCBD02.038	CAPITAL REPLACEMENT RESERVES	42 skips has been delivered and the PO number is 4540000197. The available balance will be used to correct tenchicalities and will be completed during the 4th quarter.

84								
NO		mSCOA FUNCTION (FX) (SAP)	MSCOA SUB-FUNCTION DESCRIPTION	DETAILED PROJECT DESCRIPTION (QUANTITY & LOCATION - OUTPUTS & OUTCOMES)	UM-SAP Commitment Item	UM-SAP PROJECT	FUNDING	QUARTER 3 PROJECT PROGRESS/STATUS
тот	AL PUBLIC HEALTH AND EMERGENCY SERVI	ICES						
	FECTION SERVICES	CQ	Police Forces, Traffic and Street Parking Control	EQUIPMENT FOR TRAFFIC	1003050100	N/CQBDA1.040	CAPITAL REPLACEMENT RESERVES	*Paper Shredding Machine - Assets No:30500028,[Item not link to Capital Project Budget]* Sound speaker- Assets No:30500019 [Item not linked to Capital Project Budject]*Cart No: 10007743-Battery Charger PO4510001136[Ordered, awaiting delivery]
35	Community Services - Protection Services	CR	Road and Traffic Regulation	EQUIPMENT FOR TRAFFIC LICENSING	1003050100	N/CRBDA1.041	CAPITAL REPLACEMENT RESERVES	*Paper Sheddring Machine x3 - Assets No: 30500023 - 30500028 [ Items not link to Capital Project Budget] (Quoted value R18699.00 Each)
36	Community Services - Protection Services	AD	Municipal Buildings	AIRCONDITIONERS FOR PUBLIC SAFETY (TRAFFIC)	1003010100	N/ADBDA1.001	CAPITAL REPLACEMENT RESERVES	*Cart No: 10020615 - PO4510002999 - Traffic Admin - Installed 09/04/2020 *Cart No 10020613 - PO 451003001 - Installed 09/04/2020 - Licensing Office R/Bay - PROJECT COMPLETED
37	Community Services - Protection Services	AD	Municipal Buildings	AIRCONDITIONERS FOR PUBLIC SAFETY (TRAFFIC)	1003030100		CAPITAL REPLACEMENT RESERVES	*Cart No: 10020880 : Aircon DMM's Office & Reception area (Gugu's Office) - PO4510003068. Istalled - PROJECT COMPLTED
38	Community Services - Protection Services	CQ	Police Forces, Traffic and Street Parking Control	INDUSTRIAL PRINTER FOR TRAFFIC ADMIN	1003050100	N/CQBDA1.043	CAPITAL REPLACEMENT RESERVES	Cart No: 10020896 - ID Card Printing Machine - Assets N0: 30500100 [ Item not linked to Capital Project Budget]. (Quoted Value R30 549.00 Excl VAT)
39	Community Services - Protection Services	CQ	Police Forces, Traffic and Street Parking Control	CAMERAS FOR EVIDENCE COLLECTION	1003050100	N/CQBDA1.045	CAPITAL REPLACEMENT RESERVES	Assets No: 305000022 [item not linked to Capital Project Budget] ( Quoted Value R8 089.51 Excl VAT)
40	Community Services - Protection Services	CR	Police Forces, Traffic and Street Parking Control	FURNITURE FOR TRAFFIC LICENSING	1003030100	N/CRBDA1.001	CAPITAL REPLACEMENT RESERVES	This is a roll over project. Purchase Order PO 47849 issued on 15/11/2018. Delivery was made before the end of financial year. No payment was made as incorrect spec furniture was delivered. Awaiting finalisation of the project in order to process payment
тоти	I AL PROTECTION SERVICES							
RECI	L							
40	Community Services - Recreation and Environmental Services	AA		NEW CEMETERY DEVELOPMENT- EXTENSION OF RICHARDS BAY AND ESIKHALENI CEMETERY	1002011100	N/AABDA1.047	CAPITAL REPLACEMENT RESERVES	Trial test was completed and a Final report on results were due to be submitted at the end of April Due to national lockdown this could not be completed and will be finalised as soon as lockdown is lifted.
41	Community Services - Recreation and Environmental Services	AC	Halis	DESIGN OF DMV THUSONG CENTRE	1002010100	N/ACBDA1.049	CAPITAL REPLACEMENT RESERVES	This project is currently at planning stage.
42	Community Services - Recreation and Environmental Services	AC	Halls	FURNITURE FOR MANCENCE HALL	1003030100	N/ACBDA1.002	CAPITAL REPLACEMENT RESERVES	Furniture to be procured during the 4th Quarter.
43	Community Services - Recreation and Environmental Services	AC	Halis	DESIGN OF HLANGANANI HALL	1002010100	N/ACBDA1.050	CAPITAL REPLACEMENT RESERVES	Funds were redirected to this project during the 3rd quarter and project was finalised.
44	Community Services - Recreation and Environmental Services	AC	Halls	REFURBISHMENT OF BRACKENHAM HALL	1002010100	N/ACBD26.001	CAPITAL REPLACEMENT RESERVES	This project is 30% Complete
45	Community Services - Recreation and Environmental Services	AC	Halis	NSELENI HALL UPGRADE	1002010100	N/ACBDA1.001	CAPITAL REPLACEMENT RESERVES	Project Completed.
46	Community Services - Recreation and Environmental Services	AC	Halls	UPGRADE OF UBIZO MULTI PURPOSE CENTRE	1002010100	N/ACBD32.001	CAPITAL REPLACEMENT RESERVES	Construction of Ubizo Multipurpose Centre in Ward 32 - the contractor was appointed for refurbishment of Ubizo, see dms 1388074 for appointment letter. Project is 56% complete
47	Community Services - Recreation and Environmental Services	AC	Halls	FURNITURE FOR UBIZO MULTI PURPOSE CENTRE IN WARD 32	1003030100	N/ACBDA1.003	CAPITAL REPLACEMENT RESERVES	Furniture to be procured during the 4th Quarter.
50	Community Services - Recreation and Environmental Services	AE	Libraries and Archives	RICHARDS BAY LIBRARY - UPGRADING AND RENOVATION	1002011000	N/AEBDA1.051	CAPITAL REPLACEMENT RESERVES	Project Completted. Remaining funds to be redirected to address shortfalls on other capital projects.

NO	MUNICIPAL CLASSIFICATION	mSCOA FUNCTION (FX) (SAP)	MSCOA SUB-FUNCTION DESCRIPTION	DETAILED PROJECT DESCRIPTION (QUANTITY & LOCATION - OUTPUTS & OUTCOMES)	UM-SAP Commitment Item	UM-SAP PROJECT	FUNDING	QUARTER 3 PROJECT PROGRESS/STATUS
53	Community Services - Recreation and Environmental Services	AE	Libraries and Archives	MACHINERY AND EQUIPMENT - LIBRARIES	1003050100	N/AEBDA1.001	CAPITAL REPLACEMENT RESERVES	Procurement of industrial vacuum cleaners delayed due to National Lockdown. Will be procured during the 4th Quarter.
54	Community Services - Recreation and Environmental Services	BF	Fleet Management	REPLACEMENT TRAILERS X 2	1003050100	N/BFBDA1.056	CAPITAL REPLACEMENT RESERVES	Trailers will form part of Fleet Management's Vehicle Tender. Anticipating finalisation of the project during the 3rd quarter of the current financial year.
56	Community Services - Recreation and Environmental Services	CS	Beaches and Jetties	PORTABLE TOWER X 2	1003050100	N/CSBDA1.058	CAPITAL REPLACEMENT RESERVES	Due to wash-away of the beach it cannot accommodate portable towers at this stage. Consideration is being given to transfering funds from this vote to purchase oxygen cylinders for the 9 swimming pools
57	Community Services - Recreation and Environmental Services	AD	Municipal Buildings	RENOVATE GENERAL WORKER'S STAFF ROOM	1003010100	N/ADBDA1.059	CAPITAL REPLACEMENT RESERVES	To be completed during the 4th quarter.
58	Community Services - Recreation and Environmental Services	CS	Beaches and Jetties	RESCUE EQUIPMENT	1003050100	N/CSBDA1.060	CAPITAL REPLACEMENT RESERVES	Shopping Cart for medical equipment and 5 malibu boards were completed. Awaiting processing by SCMU
59	Community Services - Recreation and Environmental Services	CS	Beaches and Jetties	HIGH PRESSURE HOSE	1003050100	N/CSBDA1.061	CAPITAL REPLACEMENT RESERVES	Shopping Cart Completed. Awaiting processing by SCM
62	Community Services - Recreation and Environmental Services	СТ	Community Parks (including Nurseries)	REPLACEMENT OF SLASHERS	1003050100	N/CTBD26.064	CAPITAL REPLACEMENT RESERVES	Project Completed.
64	Community Services - Recreation and Environmental Services	CY	Sport and Recreation	KWADLANGEZWA SWIMMING POOL	1002020200	N/CYBDA1.001	CAPITAL REPLACEMENT RESERVES	This is a Multi-year project and is ongoing.
65	Community Services - Recreation and Environmental Services	CY	Recreational Facilities - Swimming Pools	IMPROVEMENTS / RENOVATIONS TO ESIKHALENI POOL	1002020200	N/CYBDA1.068	CAPITAL REPLACEMENT RESERVES	Awaiting Advertisement Delayed due to National Lockdown
66	Community Services - Recreation and Environmental Services	СҮ	Recreational Facilities - Swimming Pools	IMPROVEMENTS / RENOVATIONS TO EMPANGENI POOL	1002020200	N/CYBDA1.072	CAPITAL REPLACEMENT RESERVES	Awaiting Advertisement Delayed due to National Lockdown
67	Community Services - Recreation and Environmental Services	СҮ	Recreational Facilities - Swimming Pools	IMPROVEMENTS / RENOVATIONS TO BRACKENHAM POOL	1002020200	N/CYBDA1.073	CAPITAL REPLACEMENT RESERVES	Served at BSC in March prior to Lockdown
68	Community Services - Recreation and Environmental Services	СҮ	Recreational Facilities - Swimming Pools	IMPROVEMENTS / RENOVATIONS TO MEERENSEE POOL	1002020200	N/CYBDA1.074	CAPITAL REPLACEMENT RESERVES	Served at BSC in March prior to Lockdown
69	Community Services - Recreation and Environmental Services	CY	Recreational Facilities - Swimming Pools	LANE REELS	1003050100	N/CYBDA1.069	CAPITAL REPLACEMENT RESERVES	Awaiting SCM to identify a service provider
70	Community Services - Recreation and Environmental Services	CY	Recreational Facilities - Swimming Pools	CASH REGISTERS	1003050100	N/CYBDA1.070	CAPITAL REPLACEMENT RESERVES	Project Completed. Final payment to be processed.
71	Community Services - Recreation and Environmental Services	cz	Sport Development and Sportfields	CONSTRUCTION OF KICK-ABOUTS X 2	1002020200	N/CZBDA1.072	CAPITAL REPLACEMENT RESERVES	Revised scope with amendments has been approved by EMCO. Service provider to submit the final scope inclusive of amendments.
72	Community Services - Recreation and Environmental Services	CZ	Sport Development and Sportfields	MADLEBE SPORT FIELD UPGRADE	1002020200	N/CZBDA1.073	CAPITAL REPLACEMENT RESERVES	The project is at Bid Evaluation stage.
73	Community Services - Recreation and Environmental Services	CZ	Sport Development and Sportfields	RESURFACE: 4 X VOLLEYBALL COURT - CENTRAL SPORTS COMPLEX	1002020200	N/CZBDA1.074	CAPITAL REPLACEMENT RESERVES	An evaluation report is ready to serve at the BEC.
75	Community Services - Recreation and Environmental Services	CZ	Sport Development and Sportfields	MACHINERY FOR SPORT FACILITIES MAINTENANCE	1003050100	N/CZBDA1.076	CAPITAL REPLACEMENT RESERVES	Requisitions for tractor drawn sleshers, brush cutters and playground equipment were processed in December 2019 but due to SAP problems regarding assets, the above have not been adverised.
76	Community Services - Recreation and Environmental Services	CZ	Sport Development and Sportfields	INSTALLATION OF IRRIGATION SYSTEM AT CENTRAL SPORT COMPLEX	1003050100	N/CZBDA1.002	CAPITAL REPLACEMENT RESERVES	Contractor has completed corrective work on Tender 8/2/1/UMH411 - 18/19. A hand-over needs to be done.
77	Community Services - Recreation and Environmental Services	CZ	Sport Development and Sportfields	UPGRADE OF BHUCACANA SPORT CENTRE	1002020200	N/CZBDA1.005	CAPITAL REPLACEMENT RESERVES	Specifications for the project have been compiled.

86	

86								
NO	MUNICIPAL CLASSIFICATION	mSCOA FUNCTION (FX) (SAP)	MSCOA SUB-FUNCTION DESCRIPTION	DETAILED PROJECT DESCRIPTION (QUANTITY & LOCATION - OUTPUTS & OUTCOMES)	UM-SAP Commitment Item	UM-SAP Project	FUNDING	QUARTER 3 PROJECT PROGRESS/STATUS
	Community Services - Recreation and Environmental Services	CZ	Sport Development and Sportfields	UPGRADE OF ATHLETICS TRACK	1002020200	N/CZAM02.002	BORROWING	The project has been completed and is subject to a defect liability period of 12 months.
79	Community Services - Recreation and Environmental Services	CZ	Sport Development and Sportfields	CONSTRUCTION OF ESIKHALENI FITNESS CENTRE	1002020100	N/CZBCA1.078	GOVERNMENT GRANTS - PROVINCIAL	This project is a multi-year project and is currently halted due to the National Lockdown. The report on the construction of Combo courts, guard house and facility entrance is at BEC stage.
80	Community Services - Recreation and Environmental Services	CZ	Sport Development and Sportfields	ENSELENI OUTDOOR GYM	1002020200	N/CZBDA1.001	CAPITAL REPLACEMENT RESERVES	A report is at the BAC where it was held abeyance until funds for the project were identified.Since funds have been secured, the process will unfold.
81	Community Services - Recreation and Environmental Services	DB	Sports Grounds and Stadiums - Stadium	INSTALLATION OF CLEAR VIEW FENCING	1002010100	N/DBBDA1.001	CAPITAL REPLACEMENT RESERVES	Sercvice provider has been appointed but due National Lockdown, work has not yet started.
	Community Services - Recreation and Environmental Services	DB	Sports Grounds and Stadiums - Stadium	STRUCTURAL ASSESSMENT UMHLATHUZE STADIUM	1002020200	N/DBBDA1.002	CAPITAL REPLACEMENT RESERVES	The current structiral assesment certificate expires in June 2020 so this project will be advertised in May .
83	Community Services - Recreation and Environmental Services	DB	Sports Grounds and Stadiums - Stadium	UMHLATHUZE STADIUM MASTER PLAN	1002020200	N/DBBD02.079	CAPITAL REPLACEMENT RESERVES	Detailed designs and project specifications are expected to be completed by the end of August 2020
ΤΟΤΑ	L RECREATION AND ENVIRONMENTAL SER	VICES						
ΤΟΤΑ	L COMMUNITY SERVICES							
PROJ	ECTS UNDER THE RESPONSIBILITY OF THE	DEPUTY M	I IUNICIPAL MANAGER: CORPORATE SERVI	CES				
ADMI	NISTRATION							
84	Corporate Services - Administration	AD	Municipal Buildings	RENOVATIONS TO RICHARDS BAY CIVIC CENTRE	1003010100	N/ADBDA1.080	CAPITAL REPLACEMENT RESERVES	Detailed Designs and project Specification to be completed by July 2020
85	Corporate Services - Administration	AD	Municipal Buildings	RENOVATIONS TO RICHARDS BAY CIVIC CENTRE	1003010100	N/ADAMA1.002	BORROWING	Final concept Design complete to be presented at EMCO
87	Corporate Services - Administration	AD	Municipal Buildings	RENOVATIONS TO COUNCILLOR OFFICES	1003010100	N/ADBDA1.082	CAPITAL REPLACEMENT RESERVES	Funds have been Committed to renovate a Brackenham Office for Cllr Joseph. Awaiting appointment of Contractor By SCM
88	Corporate Services - Administration	AD	Municipal Buildings	RENOVATION OF ESIKHALENI FINANCE SATELLITE OFFICE (H2)	1003010100	N/ADBDA1.003	CAPITAL REPLACEMENT RESERVES	Awaiting final invoice
89	Corporate Services - Administration	AD	Municipal Buildings	RENOVATION OF ESIKHALENI FINANCE SATELLITE OFFICE (H2)	1003010100	N/ADAMA1.004	BORROWING	Tender Document to Serve at BSC after lockdown
91	Corporate Services - Administration	BL	Administrative and Corporate Support	EQUIPMENT FOR LEGAL SERVICES	1003050100	N/BLBDA1.087	CAPITAL REPLACEMENT RESERVES	Quotations done and funds to be used after lockdown
ΤΟΤΑ	L ADMINISTRATION							
HUMA	N RESOURCES							
93	Corporate Services - Human Resources	AD	Municipal Buildings	REPLACEMENT OF AIRCONDITIONER (LABOUR RELATIONS)	1003010100	N/ADBDA1.090	CAPITAL REPLACEMENT RESERVES	Complete. Aircon installed 15/04/2020. Awaiting final invoice.
94	Corporate Services - Human Resources	BJ	Training and Industrial Relations	EVACUATION CHAIR (OHS)	1003030100	N/BJBDA1.093	CAPITAL REPLACEMENT RESERVES	Quotations awaited
95	Corporate Services - Human Resources	ВК	Information Technology	LAPTOPS AND 2 SCREENS (EAP)	1003020100	N/BKBDA1.097	CAPITAL REPLACEMENT RESERVES	Quotations and Award awaited from SCM
97	Corporate Services - Human Resources	BJ	Training and Industrial Relations	OFFICE EQUIPMENT (BLOW BREATHALIZER)	1003050100	N/BJBDA1.001	CAPITAL REPLACEMENT RESERVES	Quotations awaited
τοτα	L HUMAN RESOURCES							
		067						
INFO	RMATION, COMMUNICATION AND TECHNOL	UGY						

NO	MUNICIPAL CLASSIFICATION	mSCOA FUNCTION (FX) (SAP)	MSCOA SUB-FUNCTION DESCRIPTION	DETAILED PROJECT DESCRIPTION (QUANTITY & LOCATION - OUTPUTS & OUTCOMES)	UM-SAP Commitment Item	UM-SAP PROJECT	FUNDING	QUARTER 3 PROJECT PROGRESS/STATUS
99	Corporate Services - ICT	BK	Information Technology	DATA POINTS NEW / ADDITIONAL	1001090100	I/BKBDA1.100	CAPITAL REPLACEMENT RESERVES	Invoice submitted PO4593000282 R 23 269 Luzamo. Work completed
100	Corporate Services - ICT	BK	Information Technology	INTERNAL CCTV CAMERAS	1003050100	I/BKBDA1.007	CAPITAL REPLACEMENT RESERVES	Invoice submitted PO4540001636 R 48 684 Intellisec
101	Corporate Services - ICT	ВК	Information Technology	NEW & REPLACEMENT OF IT RELATED EQUIPMENT	1003020100	N/BKBDA1.101	CAPITAL REPLACEMENT RESERVES	REQ 21085 26/03/2020 OKI printers etc. FS-salaries REQ 21301 15/04/2020 Laptops & PC's etc. EES REQ 18687 25/02/2020 i-pad & accessories CS
103	Corporate Services - ICT	BK	Information Technology	UPGRADE TO NETWORK SECURITY AND FIREWALL	1007000500	N/BKBDA1.008	CAPITAL REPLACEMENT RESERVES	Specifications completed DMS 1397046, Bid Specification report to serve.
104	Corporate Services - ICT	BK	Information Technology	NETWORK INFRASTRUCTURE UPGRADE	1001090100	I/BKBDA1.102	CAPITAL REPLACEMENT RESERVES	VBKBDA1.102.1 Awarded - may change due to exchange rate I/BKBDA1.102.2 Awarded I/BKBDA1.102.3 Awarded PO4593000405
105	Corporate Services - ICT	BK	Information Technology	PUBLIC WIFI	1001090100	I/BKBDA1.103	CAPITAL REPLACEMENT RESERVES	Awarded/ Objection may change
тота	L INFORMATION, COMMUNICATION AND TE	CHNOLOGY	(					
TOTA	CORPORATE SERVICES							
PROJ	ECTS UNDER THE RESPONSIBILITY OF THE	CHIEF FIN/	ANCIAL OFFICER					
106	Financial Services	AD	Municipal Buildings	SCM SECOND FLOOR (INCL FURNITURE AND IT EQUIPMENT)	1003010100	N/ADAMA1.003	BORROWING	The SCMU refurbishment is 95% complete, staff started utilising the office in January but there is a snag list, and that was disturbed by the lockdown.
107	Financial Services	AD	Municipal Buildings	SCM SECOND FLOOR (INCL FURNITURE AND IT EQUIPMENT)	1003010100	N/ADBDA1.004	CAPITAL REPLACEMENT RESERVES	The SCMU refurbishment is 95% complete, staff started utilising the office in January but there is a snag list, and that was disturbed by the lockdown.
109	Financial Services	DS	Revenue and Expenditure	REPLACEMENT EQUIPMENT ALL FS SECTIONS	1003030100	N/DSBDA1.111	CAPITAL REPLACEMENT RESERVES	Orders placed. Awaiting delivery.
110	Financial Services	DR	Fin. Management Grant Interns	PROCUREMENT OF SMART TVS FOR BOARDROOMS	1003020100	N/DR13A1.001	GOVERNMENT - NATIONAL	Order placed. Awaiting delivery.
111	Financial Services	BK	Information Technology	FINANCIAL ERP SYSTEM	1007000500	I/BKAMA1.001	BORROWING	Ongoing. Payment of invoices based on process plan.
ΤΟΤΑ	L CHIEF FINANCIAL OFFICER							
PROJ	ECTS UNDER THE RESPONSIBILITY OF THE	DEPUTY M	I UNICIPAL MANAGER: ELECTRICAL AND E	NERGY SOURCES				
ELEC.	RICAL SUPPLY SERVICES							
112	Electrical and Energy Sources	AL	Electricity Distribution	11kV FORMALHAULT SWITCHING SWITCHGEAR REPLACEMENT	1001010800	I/ALBDA1.113	CAPITAL REPLACEMENT RESERVES	Switch room refurbishment is 90% completed All 15 MV switchgears delivered. 8 switchgears has been installed, the remaining 7 will be installed after lockdown
113	Electrical and Energy Sources	AL	Electricity Distribution	132 KV STATION REFURBISHMENT	1001010200	I/ALBDA1.114	CAPITAL REPLACEMENT RESERVES	Free State Transfomers confirmed the transfomer refurb completed. This need to be delivered after lockdown
115	Electrical and Energy Sources	AL	Electricity Distribution	132KV OIL FILLED CABLES IN THE SOUTH DUNES BETWEEN HYDRA AND CAPELLA SUBSTATIONS	1001010400	I/ALBDA1.116	CAPITAL REPLACEMENT RESERVES	132kV cable installation litigation is finalised and the contractor is busy with preparations to start with construction after lockdown
116	Electrical and Energy Sources	AL	Electricity Distribution	132kV OVERHEAD LINE REFURBISHMENT	1001010400	I/ALBDA1.117	CAPITAL REPLACEMENT RESERVES	Free State Transfomers confirmed the transfomer refurb completed. This need to be delivered after lockdown
118	Electrical and Energy Sources	AL	Electricity Distribution	AQUADENE DEVELOPMENT	1001010700	I/ALAM26.119	BORROWING	The project 75% completed. The 132/11kV 30MVA transformer manufacturing and testing is complete. All material excluding transformer is on site. Soil stabilization is completed. The project was stopped by business forum and the project will resume once Council's legal section finalised the matter and also after lockdown has been lifted.

88								
NO	MUNICIPAL CLASSIFICATION	mSCOA FUNCTION (FX) (SAP)	MSCOA SUB-FUNCTION DESCRIPTION	DETAILED PROJECT DESCRIPTION (QUANTITY & LOCATION - OUTPUTS & OUTCOMES)	UM-SAP Commitment Item	UM-SAP PROJECT	FUNDING	QUARTER 3 PROJECT PROGRESS/STATUS
								The project 75% completed. The 132/11kV 30MVA transformer
119	Electrical and Energy Sources	AL	Electricity Distribution	AQUADENE DEVELOPMENT	1001010700	I/ALBD26.120	CAPITAL REPLACEMENT RESERVES	manufacturing and testing is complete. All material excluding transformer is on site. Soil stabilization is completed. The project was stopped by business forum and the project will resume once Council's legal section finalised the matter and also after lockdown has been lifted.
120	Electrical and Energy Sources	AL	Electricity Distribution	AQUADENE DEVELOPMENT	1001010700	I/ALAH26.XXX	INTEGRATED URBAN DEVELOPMENT GRANT	The project 75% completed. The 132/11kV 30MVA transformer manufacturing and testing is complete. All material excluding transformer is on site. Soil stabilization is completed. The project was stopped by business forum and the project will resume once Council's legal section finalised the matter and also after lockdown has been lifted.
121	Electrical and Energy Sources	AL	Electricity Distribution	ELECTRICAL TESTING EQUIPMENT	1003050100	N/ALBDA1.001	CAPITAL REPLACEMENT RESERVES	The tender has been adjudicated and service provider appointed. Legal is finalising SLA
122	Electrical and Energy Sources	AL	Electricity Distribution	ELECTRIFICATION OF EMPANGENI MEGA HOUSE PROJECT PHASE 1	1001010700	I/ALAHA1.121	INTEGRATED URBAN DEVELOPMENT GRANT	
125	Electrical and Energy Sources	AL	Electricity Distribution	ELECTRIFICATION OF EMPANGENI MEGA HOUSING - PHASE 1	1001010700	I/ALBDA1.123	CAPITAL REPLACEMENT RESERVES	User department is waiting for delivery of ordered material
126	Electrical and Energy Sources	AL	Electricity Distribution	ENERGY SAVING INITIATIVE	1001010800	I/ALBDA1.125	CAPITAL REPLACEMENT RESERVES	Panels for the replacement of non-efficient waste water treatment plants has been manufactured and will be delivered and installed after lockdown
127	Electrical and Energy Sources	AP	Street Lighting	HIGH MAST LIGHTING INSTALLATION (TRADITIONAL AREAS)	1001010800	I/APBDA1.128	CAPITAL REPLACEMENT RESERVES	The project is 65% completed. 6 masts have been installed, 14 masts foundations are completed and masts will be installed after lockdown. One foundation to be done after lockdown. Eskom sent 10 applications and the other 11 will be sent in due course
129	Electrical and Energy Sources	AQ	Process Control	INSTALLATION OF APN CONNECTIVITY SYSTEM	1007000500	N/AQBDA1.130	CAPITAL REPLACEMENT RESERVES	Quotation has been requested from Vodacom at the enf Ferbuary 2020 still awaiting feedback.
131	Electrical and Energy Sources	AP	Street Lighting	INSTALLATION OF STREETLIGHTING IN VARIOUS AREAS	1001010800	I/APBDA1.132	CAPITAL REPLACEMENT RESERVES	The 3yr contract has been awarded, installatio of new streetlight will start after lockdown
133	Electrical and Energy Sources	AQ	Process Control	INSTALLATION OF TELECOMMUNICATION NETWORK FOR ENTIRE COU	1001090100	I/AQBDA1.134	CAPITAL REPLACEMENT RESERVES	Themba/ In progress with RFQ's for Digital radio installation on traffic & Security departmet vehicles RFQ -NO- 7000001675.
135	Electrical and Energy Sources	AL	Electricity Distribution	JOHN ROSS/EMPANGENI MAIN ROAD STREETLIGHTING INSTALLATION	1001010800	I/ALBDA1.137	CAPITAL REPLACEMENT RESERVES	The 3yr contract has been awarded, installatio of new streetlight will start after lockdown
138	Electrical and Energy Sources	AI	Marketing and Customer Relations	METERING OF 132KV AND 11KV FEEDERS	1001010200	I/AIBDA1.141	CAPITAL REPLACEMENT RESERVES	Shopping Cart 11018078 Shopping Cart 100181285 for aircons to be installed after lockdown
141	Electrical and Energy Sources	AL	Electricity Distribution	MV ELECTRICAL NETWORK REFUBISHMENT	1001010700	I/ALBDA1.143	CAPITAL REPLACEMENT RESERVES	The project is 95% completed and the termanination and commissioning of cables will be done afterlockdown
142	Electrical and Energy Sources	AL	Electricity Distribution	MV ELECTRICAL NETWORK REFUBISHMENT	1001010700	I/ALAMA1.149	BORROWING	The funds are savings from completed Ubhejane - Satellite MV cable replacement project. Funds to be transferred to Energy Saving Initiative project to cover the shortfall
153	Electrical and Energy Sources	AD	Municipal Buildings	REFURBISHMENT OF INSTALLING COUNTERS OF ELECTRICITY CUSTOMER SERVICES	1003010100	N/ADBDA1.149	CAPITAL REPLACEMENT RESERVES	The requisition is still waiting for the DMM's approval to install network point for Metering Team in Alton inside the Test Room.
155	Electrical and Energy Sources - Fleet	BF	Fleet Management	REPLACEMENT VEHICLES	1003060100	N/BFBDA1.151	CAPITAL REPLACEMENT RESERVES	<ul> <li>8/2/1/umh 433-18/19 supply and delivery of a fire fighting truck was awarded, however 2 objections received on the award. Legal is attending to the matter./Tender 8/2/1/umh604-19/20 in respect of the balance of vehicles was awarded 11 March 2020 as per National Treasury RT 57-19 Contract. Letters of award has been sent to Service Providers DMS 1401155 (Inoculate Holdings for 10 Ton Dropside truck with Crane),DMS 1401182 (Ritavuya Holdings for 2 x 5 ton Platform Tipper trucks),DMS 1401171 (Landrover South Africa for 2 x SUV;'s),DMS 1401160 (Barloworld</li> </ul>

89								
NO	MUNICIPAL CLASSIFICATION	mSCOA FUNCTION (FX) (SAP)	MSCOA SUB-FUNCTION DESCRIPTION	DETAILED PROJECT DESCRIPTION (QUANTITY & LOCATION - OUTPUTS & OUTCOMES)	UM-SAP Commitment Item	UM-SAP PROJECT	FUNDING	QUARTER 3 PROJECT PROGRESS/STATUS
								Motor Retail South Atrica for 2 x 12000 I Water tankers),DMS 1401168 (Isuzu Motors South Africa for 1 x 12 Ton Payload Refuse Truck)DMS 1401166 (Barloworld Motor Retail South Africa for 3 X Aerial Platform
156	Electrical and Energy Sources - Fleet	BF	Fleet Management	REPLACEMENT VEHICLES	1003060100	N/BFAMA1.160	BORROWING	trucks),DMS 1401158 (Barloworld Motor Retail South Africa for 1 X Roll back recovery truck) was E Mailed to Service Providers on 25 March 2020. Due to the COVID 19 Emergency , Suppliers were advised that the letters of award should be treated as official orders in order that the manufacturing process can start and Chassis Cabs reserved. The Covid 19 impact will however delay manufacturing quite substantially)
157	Electrical and Energy Sources - Fleet	BF	Fleet Management	REPLACEMENT OF BMW	1003060100	N/BFAMA1.161	BORROWING	DMS 1401171 (Landrover South Africa for 2 x SUV;'s), has been awarded to the service provider .
158	Corporate Services - ICT	ВК	Information Technology	INTERNAL CCTV CAMERAS - FLEET SECTION	1003050100	I/BKBDA1.009	CAPITAL REPLACEMENT RESERVES	Req 10021593 submitted , so that its ready when SCM is opening RFQ's it will be ready to be advertised.
159	Electrical and Energy Sources	AI	Marketing and Customer Relations	TOOLS FOR CUSTOMER SERVICES AND PLANNING	1003050100	N/AIBDA1.153	CAPITAL REPLACEMENT RESERVES	Shopping Cart 10018115 R2586 Shopping Cart 10018100 R27 125 to be delivered after lockdown
160	Electrical and Energy Sources - Fleet	BF	Fleet Management	TOOLS FOR FLEET MANAGEMENT	1003050100	N/BFBDA1.154	CAPITAL REPLACEMENT RESERVES	Tools for tools already done. Awaiting SCM processes to be finalised.
ΤΟΤΑ	L ELECTRICAL SUPPLY SERVICES							
PROJ	ECTS UNDER THE RESPONSIBILITY OF THE	DEPUTY M	UNICIPAL MANAGER: INFRASTRUCTURE	SERVICES				
ENGI	NEERING SUPPORT SERVICES							
161	Infrastructure Services - Engineering Support Services	AD	Municipal Buildings	AIR CONDITIONERS FOR ENGINEERING SUPPORT SERVICES	1003010100	N/ADBDA1.155	CAPITAL REPLACEMENT RESERVES	RFQ's in progress
162	Infrastructure Services - Engineering Support Services	ВК	Information Technology	ASSET MANAGEMENT SOFTWARE	1007000500	N/BKBDA1.001	CAPITAL REPLACEMENT RESERVES	The project value comprises of 2 outcomes. Outcome 1 is 96% complete. Two outstanding deliverables iro ALMIP Phase 2 are being wrapped up. Outcome 2 is iro Interium support. 60% of support has been rendered. Releasing of payment to this effect is in progress.
164	Infrastructure Services - Engineering Support Services	со	Roads - Rural Roads	ROADS PROJECTS - PHASE 3 KWAKHOZA	1001020100	I/COAHA1.156	INTEGRATED URBAN DEVELOPMENT GRANT	Practical completion reached and finalising snags before handover to user- department. Funds available to be used for the design of following phase.
167	Infrastructure Services - Engineering Support Services	DI	Sewerage - Sewerage Network	RURAL SANITATION	1001050200	I/DIAHA1.157	INTEGRATED URBAN DEVELOPMENT GRANT	Site was closed by the BusinessForum from 25 November 2019 to 06 March 2020. Court Interdict was received on 06 March 2020. Work to resume after National Lockdown. BEC report for VIP toilets to serve after lockdown. Portion of Funds will pay for professional fees outstanding.
168	Infrastructure Services - Engineering Support Services	DI	Sewerage - Sewerage Network	EMPANGENI OUTFALL SEWER	1001050400	I/DIAHA1.158	INTEGRATED URBAN DEVELOPMENT GRANT	Site was closed by the BusinessForum from 25 November 2019 to 06 March 2020. Court Interdict was received on 06 March 2020. Work to resume after National Lockdown. Project sitting at 61% completion.Portion of Funds will pay for professional fees outstanding.
169	Infrastructure Services - Engineering Support Services	DI	Sewerage - Sewerage Network	MZINGAZI SEWER	1001050400	I/DIAHA1.159	INTEGRATED URBAN DEVELOPMENT GRANT	Project complete. Busy finalising designs for Portion 3. Portion 2 is being dealt with by Legal Section as there were objections. Portion of Funds will pay for professional fees outstanding.
170	Infrastructure Services - Engineering Support Services	DI	Sewerage - Sewerage Network	MANDLANZINI AGRI VILLAGE SEWER	1001050400	I/DIAHA1.160	INTEGRATED URBAN DEVELOPMENT GRANT	pay for professional rees outstanding. Phase 2A completed. Phase 2B to serve at BEC after lockdown. Portion of Funds will pay for professional fees outstanding.
	Infrastructure Services - Engineering Support Services	DM	Water Distribution - Rural Water	RURAL/SEMI-URBAN AREAS	1001030700	I/DMAHA1.158	INTEGRATED URBAN DEVELOPMENT GRANT	Zone U is 63% expenditure. Site has been closed on numerous occasions by communities. Portion of Funds will pay for professional fees outstanding.
ΤΟΤΑ	L ENGINEERING SUPPORT SERVICES							
-								
TRAN	SPORT, ROADS AND STORMWATER							
169	Infrastructure Services - Transport, Roads and Stormwater	BF	Fleet Management	3 x 10 TON TIPPER TRUCK	1003050100	N/BFBDA1.159	CAPITAL REPLACEMENT RESERVES	Service providers has been awarded and all orders has been placed for delivery. COVID-19 lockdown delays
		1	I	1	1			1

00
----

90								
NO	MUNICIPAL CLASSIFICATION	mSCOA FUNCTION (FX) (SAP)		DETAILED PROJECT DESCRIPTION (QUANTITY & LOCATION - OUTPUTS & OUTCOMES)	UM-SAP Commitment Item	UM-SAP PROJECT	FUNDING	QUARTER 3 PROJECT PROGRESS/STATUS
170	Infrastructure Services - Transport, Roads and Stormwater	CN	Roads - Urban Roads	ANNUAL KERB REPLACEMENT CONTRACT	1001020200	I/CNBDA1.161	CAPITAL REPLACEMENT RESERVES	Progress on site is 33,3 % completed over three years. COVID-19 lockdown delays
171	Infrastructure Services - Transport, Roads and Stormwater	CN	Roads - Urban Roads	ANNUAL WALKWAY REHABILATION	1001020200	I/CNBDA1.162	CAPITAL REPLACEMENT RESERVES	Progress on site is 30,6 % completed over three years. COVID-19 lockdown delays
172	Infrastructure Services - Transport, Roads and Stormwater	CN	Roads - Urban Roads	AQUADENE BULK SERVICES (ROADS & STORMWATER)	1001020100	I/CNBDA1.163	CAPITAL REPLACEMENT RESERVES	Northern Channel is at 95% complete on site. Transnet Channel is awareded and awaiting to commence after the finalisation of the Service Level Agreement (SLA)
174	Infrastructure Services - Transport, Roads and Stormwater	CN	Roads - Urban Roads	ARTERIAL FRAMEWORK PLAN RENEWAL	1001020100	I/CNBDA1.165	CAPITAL REPLACEMENT RESERVES	To compile scope of work for the consultants. Appointment is in progress
175	Infrastructure Services - Transport, Roads and Stormwater	CN	Roads - Urban Roads	BUS SHELTERS & LAYBYES - ALL AREAS	1001020200	I/CNBDA1.166	CAPITAL REPLACEMENT RESERVES	Problems to get consultants paid through SAP system. Contractors commenced through quatations
176	Infrastructure Services - Transport, Roads and Stormwater	CN	Roads - Urban Roads	COASTAL EROSION PROTECTION	1001080100	I/CNBDA1.167	CAPITAL REPLACEMENT RESERVES	Still busy finalising scope of work and SLA for consultant appointed
177	Infrastructure Services - Transport, Roads and Stormwater	CN	Roads - Urban Roads	EMPANGENI "A" TAXI RANK	1002012100	N/CNBD05.169	CAPITAL REPLACEMENT RESERVES	Payments were put on hold for the bunch consultants. Legal issues were raised on the consultants that were appointed some time ago.
178	Infrastructure Services - Transport, Roads and Stormwater	CN	Roads - Urban Roads	ESIKHALENI INTERSECTION	1001020100	I/CNBDA1.170	CAPITAL REPLACEMENT RESERVES	No progress on site, contractor to be paid standing time. Payment for consultants still to be paid. Legal issues were raised on the consultants that were appointed some time ago. COVID-19 lockdown delays
179	Infrastructure Services - Transport, Roads and Stormwater	CN	Roads - Urban Roads	ESIKHALENI INTERSECTION	1001020100	I/CNAMA1.182	BORROWING	No progress on site, contractor to be paid standing time. Payment for consultants still to be paid. Legal issues were raised on the consultants that were appointed some time ago. COVID-19 lock down delays
180	Infrastructure Services - Transport, Roads and Stormwater	CN	Roads - Urban Roads	CONSTRUCTION OF STEEL BRIDGE	1001020200	I/CNAM02.001	BORROWING	Consultants gathered all oustanding materials. To commenced with the detailed detailed designs and EIA application. Land Surveyor need to be appointed. COVID-19 Slow down progress.Delays on the signing of SLA.
181	Infrastructure Services - Transport, Roads and Stormwater	CN	Roads - Urban Roads	MZINGAZI/TUZI GAZI STEEL BRIDGE	1001020200	I/CNBDA1.171	CAPITAL REPLACEMENT RESERVES	Consultants gathered all oustanding materials. To commenced with the detailed detailed designs and EIA application. Land Surveyor need to be appointed. COVID-19 Slow down progress.Delays on the signing of SLA.
183	Infrastructure Services - Transport, Roads and Stormwater	CN	Roads - Urban Roads	PEDESTRIAN BRIDGES	1001020200	I/CNBDA1.173	CAPITAL REPLACEMENT RESERVES	Consultants has reach 25% of the planning, all preliminary designs has been completed. Designs have been increased from eight bridge sites to 16 bridge site ready for EIA process.
186	Infrastructure Services - Transport, Roads and Stormwater	CN	Roads - Urban Roads	ROADS RESEALING	1001020100	I/CNBDA1.175	CAPITAL REPLACEMENT RESERVES	Contractor has been awareded to surface seals. SLA has been signed. Induction process still to be finalised. COVID-19 lockdown delays
187	Infrastructure Services - Transport, Roads and Stormwater	CN	Roads - Urban Roads	ROADS RESEALING	1001020100	I/CNAM02.002	BORROWING	Contractor has been awareded to surface seals. SLA has been signed. Induction process still to be finalised. COVID-19 lockdown delays
188	Infrastructure Services - Transport, Roads and Stormwater	CN	Roads - Urban Roads	UPGRADE ROADS - EMPANGENI & AQUADENE	1001020100	I/CNBDA1.186	CAPITAL REPLACEMENT RESERVES	Work suppose to commenced in March. Delays is the consultants payments and service level agreement (SLA). COVID-19 lockdown delays.
189	Infrastructure Services - Transport, Roads and Stormwater	CN	Roads - Urban Roads	SUSTAINABLE RURAL ROADS	1001020100	I/CNBDA1.177	CAPITAL REPLACEMENT RESERVES	Contactor was busy with kerb and channeling onsite progress about 10% on site. COVID-19 lockdown delays
191	Infrastructure Services - Transport, Roads and Stormwater	CN	Roads - Urban Roads	TRAFFIC CALMING	1001020200	I/CNBDA1.179	CAPITAL REPLACEMENT RESERVES	Contractor has commenced on site nine speed humps has been completed. COVID-19 lockdown delays

NO	MUNICIPAL CLASSIFICATION	mSCOA FUNCTION (FX) (SAP)	MSCOA SUB-FUNCTION DESCRIPTION	DETAILED PROJECT DESCRIPTION (QUANTITY & LOCATION - OUTPUTS & OUTCOMES)	UM-SAP Commitment Item	UM-SAP PROJECT	FUNDING	QUARTER 3 PROJECT PROGRESS/STATUS
192	Infrastructure Services Transport, Roads and Stormwater	CN	Roads - Urban Roads	UPGRADE & NEW BULK SERVICES MEGA HOUSING	1001020100	I/CNBDA1.180	CAPITAL REPLACEMENT RESERVES	Department of Housing has indicated that they will fund the intersection project. Funs need to be available for Aquadene Housing project. Design plans received. Awaiting for DOT. COVID-19 lockdown delays to complete
194	Infrastructure Services - Transport, Roads and Stormwater	CN	Roads - Urban Roads	UPGRADE & SIGNALISE OF INTERSECTION WITHIN THE CITY OF UMHLATHUZE KNORHAAN BAAI AND ANGLERS ROD	1001020100	I/CNBD01.182	CAPITAL REPLACEMENT RESERVES	Progress on site is 95% complete . Contractor supposed to complet snags Practcal completion certificate has been issued. COVID - 19 delays to complete
195	Infrastructure Services - Transport, Roads and Stormwater	CN	Roads - Urban Roads	FURNITURE - ROADS SECTION	1003030100	N/CNBDA1.185	CAPITAL REPLACEMENT RESERVES	Furniture has been delivered
196	Infrastructure Services - Transport, Roads and Stormwater	CN	Roads - Urban Roads	UPGRADE & SIGNALISE OF INTERSECTION WITHIN THE CITY OF UMHLATHUZE KNORHAAN BAAI AND ANGLERS ROD	1001020100	I/CNAM01.001	BORROWING	Progress on site is 95% complete . Contractor supposed to complete snags Practcal completion certificate has been issued. COVID - 19 lockdown delays to complete
197	Infrastructure Services - Transport, Roads and Stormwater	DU	Environmental Protection - Coastal Protection	DETAIL DESIGN OF ALKANTSTRAND STAIRCASE	1001080200	I/DUBDA1.001	CAPITAL REPLACEMENT RESERVES	Planning has reached 20% service provider payment need to be processed
198	Infrastructure Services - Transport, Roads and Stormwater	CN	Roads - Urban Roads	DESIGN AND CONSTRUCTION OF CENTRAL INDUSTRIAL AREA LINK ROAD	1001020100	I/CNAH02.002	INTEGRATED URBAN DEVELOPMENT GRANT	Delays in payment to consultants because of SAP and SLA. Tender closed, report to be served at BAC during March 2020. COVID-19 lockdown delays
	Infrastructure Services - Transport, Roads and Stormwater	AD	Municipal Buildings	UPGRADE AND RENOVATION TO ROADS AND STORM WATER DEPOTS	1003010100	N/ADBDA1.183	CAPITAL REPLACEMENT RESERVES	Project spec was prepared for RFQ's advertisedment. COVID- 19 delays
201	Infrastructure Services - Transport, Roads and Stormwater	CN	Roads - Urban Roads	WALKWAYS	1001020200	I/CNBDA1.184	CAPITAL REPLACEMENT RESERVES	Contractor is on site 15 % completed on site. COVID - 19 lockdown delays.
τοτα	L TRANSPORT, ROADS AND STORMWATER	R						
WATE	R AND SANITATION							
202	Infrastructure Services - Water and Sanitation Services	AD	Municipal Buildings	RENOVATE AND UPGRADE OFFICES FOR ALL DEPOTS:NORTH,SOUTH, WEST, MECHANICAL	1003010100	N/ADBD02.185	CAPITAL REPLACEMENT RESERVES	Project in Progress. As of 31 March 2020 expenditure was R942 355 and we are sitting at 63%.
203	Infrastructure Services - Water and Sanitation Services	AD	Municipal Buildings	AIRCONDITIONER - WATER AND SANITATION SERVICES	1003010100	N/ADBDA1.186	CAPITAL REPLACEMENT RESERVES	Requisition for the installations at eSikhaleni offices completed and submitted to SCMU for processing.
206	Infrastructure Services - Water and Sanitation Services	BF	Fleet Management	13 X DOUBLE CAB 4 X 4 FOR S78 PROCESS	1003060100	N/BFBDA1.163	CAPITAL REPLACEMENT RESERVES	Vehicles will be purchased after lockdown period under RT 57 National Treasury tender in place.
208	Infrastructure Services - Water and Sanitation Services	ВК	Information Technology	MOBILE GIS DATABASE ENHANCEMENTS AND CAPTURING	1003050100	N/BKBDA1.195	CAPITAL REPLACEMENT RESERVES	Funds to be re prioritised for other spending projects. Virement in progress.
212	Infrastructure Services - Water and Sanitation Services	DH	Sewerage - Pumpstations	REPLACEMENT OF PUMPS	1001050100	I/DHBD02.199	CAPITAL REPLACEMENT RESERVES	Project Approved by BAC. Project to commence after Lockdown period.
219	Infrastructure Services - Water and Sanitation Services	DI	Sewerage - Sewerage Network	VELDENVLEI PUMP STATION (GENERATOR)	1001050100	I/DIBD02.206	CAPITAL REPLACEMENT RESERVES	SLA is being finalised by Legal section.
220	Infrastructure Services - Water and Sanitation Services	DO	Sewerage - Sewerage Network	eMPEMBENI RESERVOIR	1001030300	I/DOBD13.254	CAPITAL REPLACEMENT RESERVES	Funds to be re prioritised for other spending projects. Virement in progress.
222	Infrastructure Services - Water and Sanitation Services	DI	Sewerage - Sewerage Network	UPGRADE - VULINDLELA SEWER PIPELINE	1001050200	I/DIBD30.208	CAPITAL REPLACEMENT RESERVES	Project Approved by BAC. Project to commence after Lockdown.
226	Infrastructure Services - Water and Sanitation Services	DI	Sewerage - Sewerage Network	JOHN ROSS MACERATOR UPGRADE OF WASTE WATER WORKS IN ELECTRICAL INFRASTRUCTURE	1001050300	I/DIBDA1.212	CAPITAL REPLACEMENT RESERVES	SLA is being finalised by Legal section.
	Infrastructure Services - Water and Sanitation Services	DI	Sewerage - Sewerage Network	NSELENI UPGRADE OF WASTE WATER WORKS IN ELECTRICAL INFRASTRUCTURE	1001050300	I/DIBDA1.213	CAPITAL REPLACEMENT RESERVES	SLA is being finalised by Legal section.
229	Infrastructure Services - Water and Sanitation Services	DI	Sewerage - Sewerage Network	ARBORETUM UPGRADE OF WASTE WATER WORKS IN ELECTRICAL INFRASTRUCTURE	1001050300	I/DIBDA1.215	CAPITAL REPLACEMENT RESERVES	SLA is being finalised by Legal section.
2.31	Infrastructure Services - Water and Sanitation Services	DL	Water Treatment-Scientific Services	WATER QUALITY EQUIPMENT	1007000500	N/DLBDA1.218	CAPITAL REPLACEMENT RESERVES	The project is at tender stage as the report is expected to serve at BEC once the date has been made available.
232	Infrastructure Services - Water and Sanitation Services	DI	Sewerage - Sewerage Network	FURNITURE FOR WATER AND SANITATION SECTION	1003030100	N/DIBDA1.256	CAPITAL REPLACEMENT RESERVES	Order Placed with SCM.

92
----

92								
NO	MUNICIPAL CLASSIFICATION	mSCOA FUNCTION (FX) (SAP)	MSCOA SUB-FUNCTION DESCRIPTION	DETAILED PROJECT DESCRIPTION (QUANTITY & LOCATION - OUTPUTS & OUTCOMES)	UM-SAP Commitment Item	UM-SAP Project	FUNDING	QUARTER 3 PROJECT PROGRESS/STATUS
234	Infrastructure Services - Water and Sanitation Services	DL	Water Treatment-Scientific Services	LABORATORY EQUIPMENT	1001030700	N/DLBDA1.220	CAPITAL REPLACEMENT RESERVES	The project is at tender stage as the report is expected to serve at BEC once the date has been made available.
235	Infrastructure Services - Water and Sanitation Services	DM	Water Distribution - Rural Water	CONSTRUCTION BULK PIPE VULINDLELA	1001030700	I/DMBD10.001	CAPITAL REPLACEMENT RESERVES	On Going Project. As of 31 March 2020 expenditure was R2 713 221 and we are sitting at 33%.
236	Infrastructure Services - Water and Sanitation Services	DM	Water Distribution - Rural Water	WATER BULK PIPELEINE WARD 13	1001030700	I/DMBD13.001	CAPITAL REPLACEMENT RESERVES	Water bulk pipeline completed at Ward 13. Awaiting Final invoice from the Service Provider.
237	Infrastructure Services - Water and Sanitation Services	DM	Water Distribution - Rural Water	NEW WATER METERS (RURAL) - KWA-DUBE TRADITIONAL AREAS	1001080200	I/DMBDA1.221	CAPITAL REPLACEMENT RESERVES	3 year on going Project. Contractors does the installtion as and when required. Contractor to submit invoices.
239	Infrastructure Services - Water and Sanitation Services	DN	Water Distribution - Urban Water	WATER LOSS AND DROUGHT RELIEF PROJECT	1001030700	I/DNBD02.223	CAPITAL REPLACEMENT RESERVES	Jojo tanks purchased as and when required.
240	Infrastructure Services - Water and Sanitation Services	DN	Water Distribution - Urban Water	UPGRADING OF VALVES IN BIRDSWOOD	1001030700	I/DNBD02.224	CAPITAL REPLACEMENT RESERVES	Funds to be re prioritise for Cubu Bulk Pipeline Replacement.
242	Infrastructure Services - Water and Sanitation Services	DN	Water Distribution - Urban Water	UPGRADING OF VALVES IN ESIKHALENI	1001030700	I/DNBDA1.226	CAPITAL REPLACEMENT RESERVES	Funds to be re prioritise for Cubu Bulk Pipeline Replacement.
244	Infrastructure Services - Water and Sanitation Services	DN	Water Distribution - Urban Water	UPGRADING OF VALVES IN RICHARDS BAY	1001030700	I/DNBDA1.228	CAPITAL REPLACEMENT RESERVES	Funds to be re prioritise for Cubu Bulk Pipeline Replacement.
247	Infrastructure Services - Water and Sanitation Services	DN	Water Distribution - Urban Water	MANDLANZINI UPGRADE OF WATER WORKS IN ELECTRICAL INFRASTRUCTURE	1001030700	I/DNBDA1.231	CAPITAL REPLACEMENT RESERVES	Project Approved by BAC. Project to commence after Lockdown.
248	Infrastructure Services - Water and Sanitation Services	DN	Water Distribution - Urban Water	EMPANGENI PIPE REPLACEMENT	1001030700	I/DNBDA1.002	CAPITAL REPLACEMENT RESERVES	Funds were provided for the payment of oustanding invoices for phase 1.
251	Infrastructure Services - Water and Sanitation Services	DN	Water Distribution - Urban Water	MZINGAZI UPGRADE OF WATER WORKS IN ELECTRICAL INFRASTRUCTURE	1001030700	I/DNBDA1.234	CAPITAL REPLACEMENT RESERVES	SLA is being finalised by Legal section.
252	Infrastructure Services - Water and Sanitation Services	DN	Water Distribution - Urban Water	200 STATIC TANKS	1001030700	I/DNBD02.235	CAPITAL REPLACEMENT RESERVES	Invoices for installation tanks are circulated for approvals.
255	Infrastructure Services - Water and Sanitation Services	DN	Water Distribution - Urban Water	NTAMBANANA WATER RETICULATION	1001030700	I/DNBDA1.238	CAPITAL REPLACEMENT RESERVES	Construction of Reservoir - Contractor on site. As of 30 March 2020 expenditure including consultant fees was R8 407 020 and we are sitting at 14%.
256	Infrastructure Services - Water and Sanitation Services	DN	Water Distribution - Urban Water	NSELENI PIPE REPLACEMENT (WSIG) (PHASE II)	1001030700	I/DNAOA1.239	GOVERNMENT - NATIONAL	In Progress. Contractor just started on site. There was delay due to business forum.
257	Infrastructure Services - Water and Sanitation Services	DN	Water Distribution - Urban Water	REDUCTION OF NON-REVENUE (WSIG)	1001030700	I/DNAOA1.240	GOVERNMENT - NATIONAL	On going Project. As of 31 March 2020 expenditure was R8 139 170 and we are sitting at 81%.
258	Infrastructure Services - Water and Sanitation Services	DN	Water Distribution - Urban Water	MEERENSEEPIPE REPLACEMENT (WSIG) (PHASE I)	1001030700	I/DNAO02.241	GOVERNMENT - NATIONAL	In Progress. There was delay due to business forum.
259	Infrastructure Services - Water and Sanitation Services	DN	Water Distribution - Urban Water	VELDENVLEI PIPE REPLACEMENT (WSIG) (PHASE I)	1001030700	I/DNAO02.242	GOVERNMENT - NATIONAL	Funds to be re prioritised to complete Meerensee phase 2. Virement in Progress.
264	Infrastructure Services - Water and Sanitation Services	DN	Water Distribution - Urban Water	PACKAGE PLANT	1001030700	I/DNBDA1.003	CAPITAL REPLACEMENT RESERVES	Journals done for Ntambanana Project.
270	Infrastructure Services - Water and Sanitation Services	DO	Water Distribution - Water Demand Management	BULK MASTER PLAN - SEWER	1001030600	I/DOBD02.252	CAPITAL REPLACEMENT RESERVES	On Going. Consultant submitted invoice, waiting SCM to load Contract on SAP.
271	Infrastructure Services - Water and Sanitation Services	DO	Water Distribution - Water Demand Management	NEW WATER METERS	1001030800	I/DOBD02.253	CAPITAL REPLACEMENT RESERVES	3 year on going Project. Contractors does the installtion as and when required. Contractor to submit invoices.
TOTA	L WATER AND SANITATION							
TOTA	L INFRASTRUCTURE SERVICES							
OFFI	E OF THE MUNICIPAL MANAGER							

N	MUNICIPAL CLASSIFICATION	mSCOA FUNCTION (FX) (SAP)	MSCOA SUB-FUNCTION DESCRIPTION	DETAILED PROJECT DESCRIPTION (QUANTITY & LOCATION - OUTPUTS & OUTCOMES)	UM-SAP Commitment Item	UM-SAP PROJECT	FUNDING	QUARTER 3 PROJECT PROGRESS/STATUS
2	3 Office of the Municipal Manager		Municipal Manager	FURNITURE - OFFICE OF MUNICIPAL MANAGER			CAPITAL REPLACEMENT RESERVES	
тс	AL OFFICE OF THE MUNICIPAL MANAGER							
тс	AL CAPITAL BUDGET							

OUTSTANDING DEBT - COUNCILLORS - MARCH 2020										
NAME OF COUNCILLORS	IAME OF COUNCILLORS ADDRESS		ACCOUNT NO.	30 DAYS	60 DAYS	90 DAYS PLUS	TOTAL	ARRANGEMENT	ACCOUNT TYPE	
MABUYAKHULU JZ (Jeon Zakhe)	40 Armoracia Angle Aquadene	0737604696	1250564	114.39	-	-	114.39	No	Rates & Services	
XULU ZZ (Zakheleni )	Obuka Reserve Empangeni	0722807976	205008	683.19	879.20	-	1 562.39			
NTULI DE (Dini )	Reserve no.9 Nonkonjane Kwa Dlangezwa	0792502926	485549	53.38	53.38	153 864.25	153 971.01	No	Water Rural	Water supply is
WANDA TP (Thabisile)	Stand 4121/0, KHOZA TRIBAL AREA EXT. 200	0731721369	1802085	-	-	305.70	305.70	No	Water Rural	Water supply is
				850.96	932.58	154 169.95	155 953.49			

CC ACTION
s restricted.
s restricted.

	OUTSTANDING DEBT - EMPLOYEES - MARCH 2020													
	INITIAL	SURNAME	30 DAYS	60 DAYS	90 DAYS	120 DAYS	120 DAYS PLUS	TOTAL	ARRANGEMENT	ACCOUNT TYPE	CREDIT CONTROL ACTION INSTITUTED			
2119139	MA	ABRAHAMS	2 465.83	2 063.07	-	-	0.00	4 528.90	yes					
1879480	TN	BHENGU	121.70	62.66	-	-	0.00	184.36	no					
1993792	SB	BIYELA	15.00	-	-	-	878.25	893.25	no	Water rural				
1221813	ZG	BUTHELEZI	105.51	-	-	-	2 857.82	2 963.33	no	Water rural	In Legal process			
2181112	VI	BUTHELEZI	78.52	112.13	481.89	-	5 159.69	5 832.23	no	Water rural	In Legal process			
1821088	MJ	BUTHELEZI	442.75	263.93	215.63	599.15	11 117.49	12 638.95	no	Water rural	In Legal process			
230149	MDM	СОВА	1 384.40	137.97	-	-	0.00	1 522.37	no					
291399	PP&	DLAMINI	772.81	-	-	-	0.00	772.81	no					
2385966	PP&	DLAMINI	1 169.79	-	-	-	0.00	1 169.79	no	Rates & services				
1153507	Т	DLAMINI	-	-	556.75	-	3 123.20	3 679.95	no	Water rural				
2375492	LP	DLAMINI	1 032.97	1 848.57	2 011.99	485.83	4.56	5 383.92	no	Water rural				
1194920	NM	DUBAZANE	-	55.60	31.05	-	7 230.69	7 317.34	no	Water rural	In Legal process			
70505	FW&	DUVENHAGE	2 816.12	1 750.66	-	-	0.00	4 566.78	no					
1872011	S	DWARIKA	180.29	-	-	-	0.00	180.29	no					
2275226	PS	GUMEDE	-	196.00	-	-	0.00	196.00	no					
1940906	NH	GUMEDE	182.86	293.11	-	-	0.00	475.97	no					
1201616	SM	GUMEDE	665.85	8.42	-	-	0.00	674.27	no					
2029414		GUMEDE T & MTHETHWA N	568.84	572.23	603.74	819.09	741.50	3 305.40	no	Rates & services				
2386906	NN	HLATSHWAYO	-	152.02	-	-	0.00	152.02	no	Water rural				
583306	P&B	JEWLAL	478.25	-	-	-	0.00	478.25	no					
1742630	Z	KHANYILE	15.00	31.05	205.28	-	3 963.61	4 214.94	no	Water rural	In Legal process			
1208555	BN	KHANYILE	1 929.65	961.40	550.94	676.84	7 428.20	11 547.03	no	Water rural	In Legal process			
44537	TB	KHOZA	1 264.48	-	-	-	0.00	1 264.48	no					
1768758	Y	KHOZA	154.19	285.37	1 189.65	109.90	1 921.87	3 660.98	no	Water rural	In Legal process			
2302247	AM	KHOZA	5.00	114.57	137.25	86.65	6 776.04	7 119.51	no	Water rural	In Legal process			
1560767	ZDM	KHUMALO	149.49	49.05	-	-	0.00	198.54	no					
1779140	D	KHUMALO	164.80	5.00	167.13	5.00	96.69	438.62	no	Water rural				
2209858	TK	MABASO	224.07	-	-	-	0.00	224.07	no	Rates & services				
1327217		MABIDA SH & MNGUNI BCS	183.88	-	-	-	0.00	183.88	no					
2050720	NB	MASINGA	122.19	207.75	728.51	114.01	8 449.18	9 621.64	no	Water rural	In Legal process			
2337271	BMF	MASUKU	2 258.93	1 405.84	-	-	0.00	3 664.77	no	Rates & services				
2322035	NS	MATHE	52.00	68.83	-	-	0.00	120.83	no					
2052212	BP	MATHENJWA	-	11.50	113.28	-	3 614.42	3 739.20	no	Water rural	In Legal process			
1869643	NS	MAVUNDLA	79.41	-	5.00	104.41	75.59	264.41	no	Water rural				
2058944	CJ	MAZIBUKO	29.50	215.63	426.08	31.05	17 295.86	17 998.12	no	Water rural	In Legal process			
561944	XE&	МВАМВО	151.58	-	-	-	0.00	151.58	no					

	OUTSTANDING DEBT - EMPLOYEES - MARCH 2020												
	INITIAL	SURNAME	30 DAYS	60 DAYS	90 DAYS	120 DAYS	120 DAYS PLUS	TOTAL	ARRANGEMENT	ACCOUNT TYPE	CREDIT CONTROL ACTION INSTITUTED		
2268645	ZM	MBATHA	78.52	52.58	-	-	0.00	131.10	no	Rates & services			
2267659	ASM	MBATHA	1 024.32	-	-	-	0.00	1 024.32	yes				
2303385	BS&	MBHAMALI	429.85	-	-	-	0.00	429.85	no	Rates & services			
587477	MS	MCHUNU	87.93	91.12	-	-	0.00	179.05	no				
2377612	SM	MCHUNU	239.71	-	-	-	0.00	239.71	no	Rates & services			
1993552	KL	MCOYI	717.83	65.47	-	-	0.00	783.30	no				
1833750	TT	MDLALOSE	-	-	-	-	328.85	328.85	no	Water rural			
1611725	NF&	MDLETSHE	267.26	-	-	-	0.00	267.26	no				
1835757	BM	MDLETSHE	81.65	-	-	414.58	6 989.04	7 485.27	no	Water rural	In Legal process		
2082739	DN	MDLULI	494.53	-	-	-	0.00	494.53	no	Rates & services			
1774504	С	MHLONGO	-	108.15	411.70	-	3 053.16	3 573.01	no	Water rural	In Legal process		
2294941	ML	MHLONGO	356.50	93.15	106.95	31.05	5 571.49	6 159.14	no	Water rural	In Legal process		
2365656	BB	MJADU	753.03	1 494.29	-	-	0.00	2 247.32	no	Water rural			
1844448	М	MJADU	11.50	11.50	11.50	-	6 564.47	6 598.97	no	Water rural	In Legal process		
398600	GC	MKHIZE	243.79	-	-	-	0.00	243.79	no				
1801003	SB	MKHIZE	-	-	-	15.00	378.00	393.00	yes	Water rural			
195399	ME&	MKHIZE	656.30	-	-	-	-	656.30	no				
2300970	JM	MKHWANAZI	5.00	5.00	5.00	5.00	189.54	209.54	no	Water rural			
1232364	DM	MKHWANAZI	341.25	403.57	-	-	-	744.82	no				
1969447	BP	MLAMBO	149.19	75.66	-	-	-	224.85	no				
2271849	Т	MNGOMEZULU	117.87	171.28	74.49	88.57	-	452.21	no	Water rural			
1247804	CM&	MNGUNI	143.66	-	-	-	-	143.66	no				
1834908	KM	MNGUNI	-	-	-	-	387.20	387.20	yes				
2066568	CM&	MNGUNI	-	-	-	204.14	9 232.13	9 436.27	yes	Water rural			
2526529	MZ&PP	MOTHA	1 520.81	90.17	-	-	-	1 610.98	no	Rates & services			
2281276	BW	MPANZA	365.68	113.70	277.60	-	-	756.98	no	Water rural			
1007344	МС	MPANZA	1 715.14	1 348.30	-	-	-	3 063.44	no				
1996480	MC	MPANZA	-	269.10	92.58	-	4 595.60	4 957.28	no	Water rural	In Legal process		
2462280	SN	MSIMANG	122.80	119.60	75.92	2 055.00	3 676.94	6 050.26	no	Water rural			
1941530	MJ	MSIMANGI	-	-	49.30	1 175.58	10 656.03	11 880.91	yes				
752988	СР	MSIMANGO	428.60	-	-	-	-	428.60	no				
2501002	NP	MTHABELA	93.51	109.61	5.00	84.41	548.08	840.61	no	Water rural			
1840147	Т	MTHEMBU	-	-	-	-	250.22	250.22	no	Water rural			
1800112	NM	MTHEMBU	25.00	92.62	120.18	92.93	87.44	418.17	no	Water rural			
2420280	FZ	MTHEMBU	1 523.20	-	-	-	-	1 523.20	no	Rates & services			
1809299	BP	MTHEMBU	238.63	215.63	215.63	242.65	5 964.30	6 876.84	no	Water rural	In Legal process		

				0	JISIAN	DING DEI	BI-EMPL	OYEES - N	MARCH 2020		
	INITIAL	SURNAME	30 DAYS	60 DAYS	90 DAYS	120 DAYS	120 DAYS PLUS	TOTAL	ARRANGEMENT	ACCOUNT TYPE	CREDIT CONTROL ACTION INSTITUTED
1840122	Т	MTHEMBU	489.84	234.26	133.93	240.35	8 001.58	9 099.96	no	Water rural	In Legal process
1556866	МС	MTHETHWA	176.14	-	-	-	-	176.14	no		
2265884	TG	MTHETHWA	-	-	80.30	15.00	608.38	703.68	no	Water rural	
1348295	PS	MTHETHWA	5.00	591.82	708.77	92.93	4 298.62	5 697.14	no	Water rural	In Legal process
1838081	JV	MTHETHWA	204.74	96.43	88.79	493.42	10 234.78	11 118.16	no	Water rural	In Legal process
995765	В	MTHIYANE	615.03	112.38	-	-	-	727.41	no		
2058398	MW	MTIMKULU	581.45	-	-	-	-	581.45	no	Rates & services	
1543377	MW	MTIMKULU	947.54	865.31	-	-	-	1 812.85	no		
1890162	LH	MVEMVE	15.00	-	-	-	538.41	553.41	no	Water rural	
2493866	ZS	MZILENI	109.70	-	128.06	-	12 559.20	12 796.96	yes		
1926490		NCANANA N S & KHOZA N S	1 316.26	-	-	-	-	1 316.26	no		
2285665	LP	NCUBE	442.49	416.61	-	-	-	859.10	no		
890258	MM	NDLOVU	101.57	-	-	-	-	101.57	no		
1609853	ZP	NDLOVU	-	-	-	-	387.55	387.55	no	Water rural	
1957875	TA	NDLOVU	162.39	233.57	-	-	-	395.96	no		
2420755	VS	NDLOVU	608.22	-	-	-	1 355.77	1 963.99	no	Rates & services	
2070028	PS	NDLOVU	865.94	786.39	723.22	-	-	2 375.55	no	Rates & services	
587043	SM	NDULI	225.92	181.74	-	-	-	407.66	no		
1754378	К	NDULINI	-	-	-	-	267.85	267.85	no	Water rural	
2230313	Т	NGCOBO	53.38	178.74	988.69	53.38	4 559.59	5 833.78	no	Water rural	In Legal process
2011449	PN	NGEMA	1 009.24	-	-	-	-	1 009.24	no		
1841782	SA	NGWENYA	108.79	177.67	109.38	215.63	304.20	915.67	no	Water rural	In Legal process
2211399	GN	NJAPHA	792.17	676.84	-	-	-	1 469.01	no	Rates & services	
457118	MP&	NJEKE	1 533.77	-	-	-	-	1 533.77	no		
373620	JR&	NKABINDE	688.69	-	-	-	-	688.69	no		
2070275	S	NKWANYANA	625.42	-	-	-	-	625.42	no	Rates & services	
2350508	М	NTOMBELA	88.22	-	79.99	-	183.27	351.48	no	Water rural	
1265715	NM	NTOMBELA	-	763.78	-	-	3 910.92	4 674.70	yes		
1043656	PC&	NXUMALO	587.40	-	-	-	-	587.40	no		
1847706	М	NYAWENI	798.68	31.05	112.70	964.85	3 686.40	5 593.68	l	Water rural	In Legal process
557673	TM&	NYOKA	-	5 624.10	-	-	-	5 624.10	yes		
2293465	ST&	NZUZA	1 667.51	-	-	-	-	1 667.51	no		
2430016		RAMSAVAK S & DANIELS S	1 666.28	828.88	81.86	448.48	-	3 025.50		Rates & services	
1596026	ED	SHAMASE	311.79	-	-	-	-	311.79	no		
2302293	MG&	SHANDU & KHUMALO	96.70	159.80	244.50	328.86	1 917.30	2 747.16	no	Water rural	
1974983	A&D	SHEIK	214.80	-	-	-	-	214.80	l		1

				OL	JTSTAN	DING DEI	BT - EMPL	OYEES - N	MARCH 2020		
	INITIAL	SURNAME	30 DAYS	60 DAYS	90 DAYS	120 DAYS	120 DAYS PLUS	TOTAL	ARRANGEMENT	ACCOUNT TYPE	CREDIT CONTROL ACTION INSTITUTED
2413324	RZ	SITHOLE	25.00	5.00	5.00	5.00	194.28	234.28	no	Water rural	
1780459	MZ	SITHOLE	-	-	474.73	-	1 503.13	1 977.86	yes		
399402	PN	SKOSANA	701.44	349.48	-	-	-	1 050.92	no		
425525	M&A	SMIT	1 737.07	-	-	-	-	1 737.07	no		
1843042	М	ТЕМВЕ	1 397.16	588.72	529.14	752.41	15 585.50	18 852.93	no	Water rural	In Legal process
1162942	JS	THUSI	1 180.73	2 090.93	-	-	-	3 271.66	no		
2098023	NM	TSATSI	-	20.00	-	-	2 288.11	2 308.11	no	Water rural	
1112973	AP&	VUMBA	356.59	-	-	-	-	356.59	no		
2039719	SB&	XULU	88.51	129.32	111.68	92.93	17 462.63	17 885.07	no	Water rural	
1457248	VN	ZIBANI	132.52	-	-	-	-	132.52	no		
2388886	CV	ZUNGU	-	5.00	5.00	5.00	202.75	217.75	no	Water rural	
2323631	ND	ZUNGU	542.13	-	-	-	-	542.13	no	Rates & services	
2080643	JL	ZUNGU	81.65	-	-	31.05	11 145.74	11 258.44	no	Water rural	In Legal process
			54 851.59	30 950.68	13 475.76	11 180.13	240 403.11	350 861.27			

### OUTSTANDING DEBT EMPLOYEES

	99		ORDERS IN EXCESS OF R 100 000		
			OCTOBER 2019		
No	Contract Number	DATE	DESCRIPTION	CONTRACTOR	TOTAL CONTRACT PRICE
1	4510000233	01/10/2019	Contractors Facilities	Sthunywa Sam Trading pty Itd	147 000.00
2	4510000231	01/10/2019	Sampling of IE Sewege	Electrosure Contractor Cc	173 600.00
3	4510000251	02/10/2019	Electrical Works	Gbtg Pty Ltd	108 224.90
4	4540000135	02/10/2019	Counsel Fees_Legal	Strauss Daly	428 945.00
5	4530000037	08/10/2019	CABLE ABC 3C x 50mm AL + 1 x 54.6mm ins	Aberdare Cables pty Itd	104 150.00
6	4530000036	08/10/2019	CABLE 300 X 3 CORE AL STRANDED MV PILC	Aberdare Cables pty Itd	2 195 253.97
7	4530000044	10/10/2019	CABLE AIRDAC 10mm x 2C Cu + 2 x 0.9mm Cu	Aberdare Cables pty Itd	276 850.00
8	4530000048	16/10/2019	Bag refuse Clear(UMGENI) 40micron 760x91	Snobho pty Itd	127 500.00
9	4530000056	22/10/2019	TYRE NEW 195 R14 ( 185 not available )	Ulutrax Pty Ltd	171 504.00
10	4530000058	23/10/2019	PAPER WHITE 80GSM BOND ROTATRIM A4 (500	Londisazi Pty Ltd	132 000.00
11	4530000059	23/10/2019	Tyre new 12R22.5 16 Ply VC8059 Standard	Ulutrax Pty Ltd	173 700.00
12	4510000484	24/10/2019	Assess and repair	CDN ENGINEERING & HYDRAULICS	125 300.00
13	4530000067	25/10/2019	PAPER WHITE 80GSM BOND ROTATRIM A4 (500	Turbo Marketing Cc	187 800.00
14	4510000507	28/10/2019	Asphalt (Hot Tar)	Memotek Trading cc	150 255.00
					4 502 082.87
			ORDERS IN EXCESS OF R 100 000		
			NOVEMBER 2019		
No	Contract Number				
		DATE	DESCRIPTION	CONTRACTOR	TOTAL CONTRACT PRICE
1	4510000590	DATE 01/11/2019	DESCRIPTION Advert/subs Corp activity (YR)	CONTRACTOR Sikhona Sithole Communication	
1					PRICE
	4510000590	01/11/2019	Advert/subs Corp activity (YR)	Sikhona Sithole Communication	PRICE 197 680.00
2	4510000590 4530000071	01/11/2019 04/11/2019	Advert/subs Corp activity (YR) POLE WOOD TRANSMISSION 09M 140-160mm TOP	Sikhona Sithole Communication Actom Pty Ltd	PRICE 197 680.00 129 081.60
2 3	4510000590 4530000071 4510000621	01/11/2019 04/11/2019 06/11/2019	Advert/subs Corp activity (YR) POLE WOOD TRANSMISSION 09M 140-160mm TOP Crusher Run (SPECIFY QUANTITY)	Sikhona Sithole Communication Actom Pty Ltd Dumam Trading Pty Ltd	PRICE 197 680.00 129 081.60 140 000.00
2 3 4	4510000590 4530000071 4510000621 4510000612	01/11/2019 04/11/2019 06/11/2019 06/11/2019	Advert/subs Corp activity (YR) POLE WOOD TRANSMISSION 09M 140-160mm TOP Crusher Run (SPECIFY QUANTITY) ELECTRONIC OVERLOAD RELAY	Sikhona Sithole Communication Actom Pty Ltd Dumam Trading Pty Ltd Actom Pty Ltd	PRICE 197 680.00 129 081.60 140 000.00 148 150.00
2 3 4 5	4510000590 4530000071 4510000621 4510000612 4510000630	01/11/2019 04/11/2019 06/11/2019 06/11/2019 07/11/2019	Advert/subs Corp activity (YR) POLE WOOD TRANSMISSION 09M 140-160mm TOP Crusher Run (SPECIFY QUANTITY) ELECTRONIC OVERLOAD RELAY COLD TAR	Sikhona Sithole Communication Actom Pty Ltd Dumam Trading Pty Ltd Actom Pty Ltd Ijangwe Trading Enterprise Pty	PRICE 197 680.00 129 081.60 140 000.00 148 150.00 100 000.00
2 3 4 5 6	4510000590 4530000071 4510000621 4510000612 4510000630 4510000650	01/11/2019 04/11/2019 06/11/2019 06/11/2019 07/11/2019 07/11/2019	Advert/subs Corp activity (YR) POLE WOOD TRANSMISSION 09M 140-160mm TOP Crusher Run (SPECIFY QUANTITY) ELECTRONIC OVERLOAD RELAY COLD TAR Stone Concrete (Specify 19mm etc)	Sikhona Sithole Communication Actom Pty Ltd Dumam Trading Pty Ltd Actom Pty Ltd Ijangwe Trading Enterprise Pty Justngwane Trading	PRICE 197 680.00 129 081.60 140 000.00 148 150.00 100 000.00 120 000.00
2 3 4 5 6 7	4510000590 4530000071 4510000621 4510000612 4510000630 4510000650 4510000635	01/11/2019 04/11/2019 06/11/2019 06/11/2019 07/11/2019 07/11/2019 07/11/2019	Advert/subs Corp activity (YR) POLE WOOD TRANSMISSION 09M 140-160mm TOP Crusher Run (SPECIFY QUANTITY) ELECTRONIC OVERLOAD RELAY COLD TAR Stone Concrete (Specify 19mm etc) SUPPLY INDICATOR RELAY	Sikhona Sithole Communication Actom Pty Ltd Dumam Trading Pty Ltd Actom Pty Ltd Ijangwe Trading Enterprise Pty Justngwane Trading Memotek Trading cc	PRICE 197 680.00 129 081.60 140 000.00 148 150.00 100 000.00 120 000.00 122 760.00
2 3 4 5 6 7 8	4510000590 4530000071 4510000621 4510000612 4510000630 4510000635 4510000635	01/11/2019 04/11/2019 06/11/2019 06/11/2019 07/11/2019 07/11/2019 07/11/2019 07/11/2019	Advert/subs Corp activity (YR) POLE WOOD TRANSMISSION 09M 140-160mm TOP Crusher Run (SPECIFY QUANTITY) ELECTRONIC OVERLOAD RELAY COLD TAR Stone Concrete (Specify 19mm etc) SUPPLY INDICATOR RELAY SUPPLS SUCKER: Min 10 000 (PLANT HIRE)	Sikhona Sithole Communication Actom Pty Ltd Dumam Trading Pty Ltd Actom Pty Ltd Ijangwe Trading Enterprise Pty Justngwane Trading Memotek Trading cc Thola Ithemba Pty Ltd	PRICE 197 680.00 129 081.60 140 000.00 148 150.00 100 000.00 120 000.00 122 760.00 132 800.00

1	()	

	100			· · · · · · · · · · · · · · · · · · ·	
No	Contract Number	DATE	DESCRIPTION	CONTRACTOR	TOTAL CONTRACT PRICE
12	4540000376	13/11/2019	Telephone Consultation	Pather and Pather Attorneys	175 343.18
13	4530000094	14/11/2019	CABLE 16mm X 4 CORE CU STRANDED ECC L.V.	Actom Pty Ltd	310 620.00
14	4510000856	18/11/2019	Grass cutting Parks/Open spaces	Just Bz Holdings Pty Ltd	111 300.00
15	4510000853	18/11/2019	Maint_Refurb_Repair Services	Bee M Sokhulu Construction Cc	153 175.00
16	4530000114	20/11/2019	Tyre New 295/80R22.5	Supa Tech Tyre And Exhaust Cc	102 750.00
17	4510000918	20/11/2019	Training Operational	Malaika`S Education And Resour	125 100.00
18	4530000111	20/11/2019	POLE WOOD TRANSMISSION 13M 180 - 200mm T	Magnet Electrical Supplies Pty	172 718.10
19	4530000117	21/11/2019	CABLE AIRDAC 16mm x 2 CORE Cu O/H SPLIT	Actom Pty Ltd	432 720.00
20	4540000467	25/11/2019	CABLE 95mm X 3 CORE XLPE armoured copper	Aberdare Cables pty Itd	138 519.00
21	4510001008	25/11/2019	Formul Of Concept & Town Planning Layout	Delta Built Enviroment Consult	152 400.00
22	4510001026	26/11/2019	TRACTOR LOADER BACKHOE (4X4)(PLANT HIRE)	Messopotamia Zar Pty Ltd	101 920.00
23	4530000124	26/11/2019	Meter water 20mm with restrictor in abov	SA Water Products Pty Ltd	114 000.00
24	4510001050	27/11/2019	TOILETS	Vuks Engineering And Construct	183 335.35
25	4510001082	29/11/2019	SUPER SUCKER: Min 10 000 (PLANT HIRE)	Thathi Sipho Pty Ltd	100 800.00
26	4510001088	29/11/2019	ROLLER (PADFOOT/TAMPING) (PLANT HIRE)	Ilungelo Lamatiwane Business E	154 160.00
27	4510001080	29/11/2019	EXCAVATOR (WHEELED) (PLANT HIRE)	Ilungelo Lamatiwane Business E	163 795.20
					4 417 259.88
			ORDERS IN EXCESS OF R 100 000		
			DECEMBER 2019		TOTAL CONTRACT
No	Contract Number	DATE	DESCRIPTION	CONTRACTOR	PRICE
1	4510001124	02/12/2019	Mobile Toilets Hire	Zibuse Civils pty Itd	100 800.00
2	4510001114	02/12/2019	Maintenance of Unspecified Assets	Nsele Engineering Pty Ltd	101 300.00
3	4510001118	02/12/2019	Training Operational	Malaika`S Education And Resour	110 000.00
4	4530000137	02/12/2019	Fitting Streetlight 55 w LED to Council'	Shoreline Industrial Services	117 300.00
5	4510001112	02/12/2019	Stone Concrete (Specify 19mm etc)	Brothers Ink Trading Enterpris	131 887.00
6	4510001126	02/12/2019	Training Opertational	World Focus 123 Cc	173 880.00
7	4510001144	03/12/2019	EXCAVATOR (TRACKED) 20 TON (PLANT HIRE)	Justngwane Trading	104 000.00
8	4510001145	03/12/2019	Low Bed Transport	Justngwane Trading	111 500.00
	•	•	•	•	•

	101				
No	Contract Number	DATE	DESCRIPTION	CONTRACTOR	TOTAL CONTRACT PRICE
9	4510001148	03/12/2019	Grass cutting Parks/Open spaces	Thathi`Sipho Pty Ltd	112 000.00
10	4530000148	03/12/2019	METER ECOLEC EC 110 S/P+NEUTRAL 230V 50H	ARB Electrical Wholesalers pty	114 308.00
11	4510001172	04/12/2019	Operational Catering Services	Function Foods	118 800.00
12	4510001200	05/12/2019	Maintenance of Unspecified Assets	Nsele Engineering Pty Ltd	140 000.00
13	4510001204	05/12/2019	VENUE BOOKING	Newlicel Pty Ltd	141 565.22
14	4510001198	05/12/2019	Stage and Sound Hire	Vibe 05 Pty Ltd	168 000.00
15	4540000542	06/12/2019	Consulting Services	Calico Trading cc	113 268.09
16	4510001235	09/12/2019	Grass cutting Parks/Open spaces	Umsebenzi Wamalangeni Pty Ltd	112 000.00
17	4510001230	09/12/2019	Crusher Run (SPECIFY QUANTITY)	Thathi`Sipho Pty Ltd	115 000.00
18	4510001227	09/12/2019	Valuer	BPG MASS APPRAISALSPROPRIETARY	137 000.00
19	4510001218	09/12/2019	Strip and Quote to Repair	Helinex Construction And Proje	163 000.00
20	4510001287	11/12/2019	Formul Of Concept & Town Planning Layout	The Green House Consultants cc	173 553.04
21	4510001390	17/12/2019	GRADER MIN SIZE 140 (PLANT HIRE)	Luyabonakala Trading Pty Ltd	128 000.00
22	4510001392	17/12/2019	GRADER MIN SIZE 140 (PLANT HIRE)	Bee M Sokhulu Construction Cc	144 000.00
23	4540000659	17/12/2019	Prelim & General meter maint Rbay	Silver Meadow Trading 184 Pty	321 619.83
24	4530000175	18/12/2019	Bag refuse Clear(UMGENI) 40micron 760x91	Snobho pty ltd	138 000.00
25	4540000719	18/12/2019	Counsel Fees_Legal	Ngwenya and Zwane Incorporated	141 699.75
26	4540000690	18/12/2019	PETROL 95 (EMP) Tank 2 Outlet 1263520 (4	Lubrican Investments and Logis	156 480.00
27	4540000705	18/12/2019	Perusing Documents per folio	Ngwenya and Zwane Incorporated	329 700.90
28	4540000688	18/12/2019	Diesel Tank RB1 (Outlet 1263521) 23000lt	Lubrican Investments and Logis	343 459.38
29	4540000702	18/12/2019	Counsel Fees_Legal	Ngwenya and Zwane Incorporated	406 475.74
30	4540000745	19/12/2019	Gravel G7	Lugweba Quarry pty Itd	197 616.00
31	4540000732	19/12/2019	Demolish/Replace brick/concrete paving	Silver Meadow Trading 184 Pty	286 549.00
32	4540000769	20/12/2019	Shut Water, remove & Replace meter	Vae Victis Holdings Pty Ltd	184 959.41
33	4540000771	23/12/2019	Prelim & General meter maint Rbay	Tiloti Trading Cc	115 866.17
34	4530000185	23/12/2019	METER PRE-PAY S/P 80 AMP 230V (PLUG IN T	Shoreline Industrial Services	117 000.00

No	Contract Number	DATE	DESCRIPTION	CONTRACTOR	TOTAL CONTRACT PRICE
;	5 4510001473	24/12/2019	Grass cutting Parks/Open spaces	Thathi`Sipho Pty Ltd	119 000.00
;	6 4510001531	30/12/2019	LED post top fitting	Actom Pty Ltd	105 200.00
;	7 4510001528	30/12/2019	layout design & printing annual reports	Munrise Enterprises Pty Ltd	177 783.00
;	8 4530000217	31/12/2019	Kiosk electrical meter 6 Way 3cr12 steel	Shoreline Industrial Services	162 725.00
;	9 4540000779	31/12/2019	Prelim & General meter maint Rbay	Tiloti Trading Cc	443 320.00
					6 578 615.53

1	103								
				SUPPL	LY CHAIN MANAGEMEN	IT POLICY, CLAUSE 36, DEVIATI	ON FROM, AND RATIFICATION OF MINOR BREACH	ES OF, PROCUREMENT PROCESSES	
Oct-19									
NO.	DEPT	DATE		TOTAL	SCMP	RESPONSIBLE OFFICIAL	SUPPLIER	REASO	
0	CS ICT	31/10/2019	R	320 107.88	36(I)(a)(v)	Thulani Khubeka	Arctipoint t/a Civil Designer	Civl Designer (ARCTIPOINT) Software contract for th	
	CS ICT	31/10/2019	R	118 319.70	36(l)(a)(v)	Thulani Khubeka	Sysman Public Safety Systems	Sysman emergency services system for fire and traffi	
	CS ICT	30/10/2019	R	31 993.36	36(I)(a)(v)	Thulani Kubheka	Tmansworld t/a TTECH	uMhlathuze Municipality and Richards Bay Airport we	
1	CS ICT	31/10/2019	R	157 500.00	36(I)(a)(v)	Lunga Mthembu	Liquid Telecoms	Internet link;Supply,Instal and commission for the per	
			R	627 920.94					
				SUDDI			ON FROM, AND RATIFICATION OF MINOR BREACH		
				30771		T POLICE, CLAUSE 30, DEVIATI		ES OF, PROCUREMENT PROCESSES	
							Nov-19		
NO.	DEPT	DATE		TOTAL	SCMP	RESPONSIBLE OFFICIAL	SUPPLIER	REASC	
2	CS ICT	12/11/2019	R	1 311 171.33	36(1)(a)(i)	Jodi Allen	Ngwenya Zwane Attorneys	Appointment of Ngwenya Zwane Incorporated to defe Rock / uMhlathuze Municipality case no KZP 14399/1	
			R	1 311 171.33					
				SUPPI	LY CHAIN MANAGEMEN	IT POLICY, CLAUSE 36, DEVIATI	ON FROM, AND RATIFICATION OF MINOR BREACH	ES OF, PROCUREMENT PROCESSES	
Dec-10									

						Dec-19				
ſ	NO.	DEPT	DATE		TOTAL	SCMP	RESPONSIBLE OFFICIAL	SUPPLIER	REAS	
	1	CS ICT	02/12/2019	R	24 200.00	36(1)(a)(v) & 36(1)(b)	Thulani Kubheka		Vital Link Hazchem system (Hazardous Chemicals) f 2019/2020	
	2	I&TS	19/12/2019	R	4 700 000.00	36 (1)(a)(i)	T.M. Mngomezulu	Eyamakhosi Resources and Lugweba Quarry	Supply and Delivery of Gravel Materials for Rural Ro	
				R	4 724 200.00					
	TOTAL DEVIATIONS FOR QUARTER									
Ē										

REASONS	APPROVED BY MM	
ct for the period 2019/2020	Yes	
nd traffic sections for the period 2019/2020	Yes	
port websites- two months extension contract	Yes	
the period of 36 months	Yes	
REASONS	APPROVED BY MM	
to defend to defend the High Court Application: River 14399/17 and 766/19	Yes	
REASONS	APPROVED BY MM	
icals) for fire and rescue - emergency services for period	Yes	
ural Roads Operations	Yes	



# Bank Account Withdrawals not in Terms of an Approved Budget Municipal Finance Management Act section 11(4) Consolidated Quarterly Report for period 01/01/2020 TO 31/03/2020

Date	Payee	Amount in R	Description and Purpose (including section reference e.g. sec 11(f))	Authorised by (name)
01/2020 to 03/2020	Various	1 765 423.00		Council in terms of Quarterly Financial report for the quarter ended 31 March 2020 (RPT 168991)

CHIEF FINANCIAL OFFICER M KUNENE ACTING MUNICIPAL MANAGER MRS STM MATHEBULA

#### Instructions for completing this report:

The Accounting Officer must include information motivating the non-budgetted withdrawals, action taken to rectify the breach and identify how funding will be sourced through an Adjustments Budget. This motivation can be an additional report to council or incorporated into the table above by inserting additional space.

This report must be tabled in Council within 30 days after the end of each quarter where a withdrawal occurs.

#### Withdrawals that must be reported each quarter:

#### Distribution:

- 1. Table this report in a full council meeting, including additional motivation on action taken to rectify, within 30 days after the end of each quarter (section 11(4))
- 2. Submit a copy to the relevant National Treasury, Provincial Treasury and the Auditor-General